Date: Monday 3rd November, 2014



The Distributed Ontology, Model, and Specification Language (DOL)

 $Version \ 0.8$

OMG Document Number: ad/2014-10-01

Normative reference: Machine readable files(s):

Normative: Non-normative: Copyright ©2014, Object Management Group, Inc.

Copyright ©2014, Fraunhofer FOKUS

Copyright ©2014, MITRE

Copyright ©2014, Otto-von-Guericke-Universität Magdeburg

Copyright ©2014, Thematix Partners LLC

USE OF SPECIFICATION - TERMS, CONDITIONS & NOTICES

The material in this document details an Object Management Group specification in accordance with the terms, conditions and notices set forth below. This document does not represent a commitment to implement any portion of this specification in any company's products. The information contained in this document is subject to change without notice.

LICENSES

The companies listed above have granted to the Object Management Group, Inc. (OMG) a nonexclusive, royalty-free, paid up, worldwide license to copy and distribute this document and to modify this document and distribute copies of the modified version. Each of the copyright holders listed above has agreed that no person shall be deemed to have infringed the copyright in the included material of any such copyright holder by reason of having used the specification set forth herein or having conformed any computer software to the specification. Subject to all of the terms and conditions below, the owners of the copyright in this specification hereby grant you a fully-paid up, non-exclusive, nontransferable, perpetual, worldwide license (without the right to sublicense), to use this specification to create and distribute software and special purpose specifications that are based upon this specification, and to use, copy, and distribute this specification as provided under the Copyright Act; provided that: (1) both the copyright notice identified above and this permission notice appear on any copies of this specification; (2) the use of the specifications is for informational purposes and will not be copied or posted on any network computer or broadcast in any media and will not be otherwise resold or transferred for commercial purposes; and (3) no modifications are made to this specification. This limited permission automatically terminates without notice if you breach any of these terms or conditions. Upon termination, you will destroy immediately any copies of the specifications in your possession or control.

PATENTS

The attention of adopters is directed to the possibility that compliance with or adoption of OMG specifications may require use of an invention covered by patent rights. OMG shall not be responsible for identifying patents for which a license may be required by any OMG specification, or for conducting legal inquiries into the legal validity or scope of those patents that are brought to its attention. OMG specifications are prospective and advisory only. Prospective users are responsible for protecting themselves against liability for infringement of patents.

GENERAL USE RESTRICTIONS

Any unauthorized use of this specification may violate copyright laws, trademark

laws, and communications regulations and statutes. This document contains information which is protected by copyright. All Rights Reserved. No part of this work covered by copyright herein may be reproduced or used in any form or by any means—graphic, electronic, or mechanical, including photocopying, recording, taping, or information storage and retrieval systems—without permission of the copyright owner.

DISCLAIMER OF WARRANTY

WHILE THIS PUBLICATION IS BELIEVED TO BE ACCURATE, IT IS PROVIDED "AS IS" AND MAY CONTAIN ERRORS OR MISPRINTS. THE OBJECT MANAGEMENT GROUP AND THE COMPANIES LISTED ABOVE MAKE NO WARRANTY OF ANY KIND, EXPRESS OR IMPLIED, WITH REGARD TO THIS PUBLICATION, INCLUDING BUT NOT LIMITED TO ANY WARRANTY OF TITLE OR OWNERSHIP, IMPLIED WARRANTY OF MERCHANTABILITY OR WARRANTY OF FITNESS FOR A PARTICULAR PURPOSE OR USE. IN NO EVENT SHALL THE OBJECT MANAGEMENT GROUP OR ANY OF THE COMPANIES LISTED ABOVE BE LIABLE FOR ERRORS CONTAINED HEREIN OR FOR DIRECT, INDIRECT, INCIDENTAL, SPECIAL, CONSEQUENTIAL, RELIANCE OR COVER DAMAGES, INCLUDING LOSS OF PROFITS, REVENUE, DATA OR USE, INCURRED BY ANY USER OR ANY THIRD PARTY IN CONNECTION WITH THE FURNISHING, PERFORMANCE, OR USE OF THIS MATERIAL, EVEN IF ADVISED OF THE POSSIBILITY OF SUCH DAMAGES.

The entire risk as to the quality and performance of software developed using this specification is borne by you. This disclaimer of warranty constitutes an essential part of the license granted to you to use this specification.

RESTRICTED RIGHTS LEGEND

Use, duplication or disclosure by the U.S. Government is subject to the restrictions set forth in subparagraph (c) (1) (ii) of The Rights in Technical Data and Computer Software Clause at DFARS 252.227-7013 or in subparagraph (c)(1) and (2) of the Commercial Computer Software - Restricted Rights clauses at 48 C.F.R. 52.227-19 or as specified in 48 C.F.R. 227-7202-2 of the DoD F.A.R. Supplement and its successors, or as specified in 48 C.F.R. 12.212 of the Federal Acquisition Regulations and its successors, as applicable. The specification copyright owners are as indicated above and may be contacted through the Object Management Group, 140 Kendrick Street, Needham, MA 02494, U.S.A.

TRADEMARKS

MDA®, Model Driven Architecture®, UML®, UML Cube logo®, OMG Logo®, CORBA® and XMI® are registered trademarks of the Object Management Group, Inc., and Object Management Group™, OMG™, Unified Modeling Language™, Model Driven Architecture Logo™, Model Driven Architecture Diagram™, CORBA logos™, XMI Logo™, CWM™, CWM Logo™, IIOP™, IMM™, MOF™, OMG Interface Definition Language (IDL)™, and OMG SysML™ are trademarks of the Object Management Group. All other products or company names mentioned are used for identification purposes only, and may be trademarks of their respective owners.

COMPLIANCE

The copyright holders listed above acknowledge that the Object Management Group (acting itself or through its designees) is and shall at all times be the sole entity that may authorize developers, suppliers and sellers of computer software to use certification marks, trademarks or other special designations to indicate compliance with these materials. Software developed under the terms of this license may claim compliance or conformance with this specification if and only if the software compliance is of a nature fully matching the applicable compliance points as stated in the specification. Software developed only partially matching the applicable compliance points may claim only that the software was based on this specification, but may not claim compliance or conformance with this specification. In the event that testing suites are implemented or approved by Object Management Group, Inc., software developed using this specification may claim compliance or conformance with the specification only if the software satisfactorily completes the testing suites.

OMG's Issue Reporting Procedure

All OMG specifications are subject to continuous review and improvement. As part of this process we encourage readers to report any ambiguities, inconsistencies, or inaccuracies they may find by completing the Issue Reporting Form listed on the main web page http://www.omg.org, under Documents, Report a Bug/Issue (http://www.omg.org, technology/agreement.htm).

Pr	reface	ix
	OMG	ix
	OMG Specifications	ix
	Typographical Conventions	x
	Issues	X
0.	Submission-Specific Material	хi
	0.1. Submission Preface	xi
	0.2. Mandatory Requirements	xi
	0.3. Optional Requirements	xiv
	0.4. Issues to be discussed	xiv
	0.5. Evaluation Criteria	xv
	0.6. Proof of Concept	xvi
	0.7. Changes to Adopted OMG Specifications	xvi
1.	Scope	1
	1.1. Background Information	1
	1.2. Features within Scope	2
2.	Conformance	3
	2.1. Conformance of an OMS language/a logic with DOL	3
	2.1.1. Conformance of language/logic translations with DOL	4
	2.2. Conformance of a serialization of an OMS language with DOL	5
	2.3. Machine-processable description of conforming languages, logics, and serializa-	
	tions	7
	2.4. Conformance of a document with DOL	8
	2.5. Conformance of an application with DOL	8
3.	Normative References	9
4.	Terms and Definitions	10
	4.1. Distributed Ontology, Modeling and Specification Language	10
	4.2. OMS	10
	4.3. Semantic Web	12
	4.4. OMS Annotation and Documentation	13
	4.5. Structured OMS	14
	4.6. Mappings Between OMS	16
	4.7. Features of OMS Languages	18
	4.8. OMS Language Serializations	20
	4.9. Logic	20
	4.10. Intercongrability	9.1

5.	Symbols	23
6.	Additional Information 6.1. Changes to Adopted OMG Specifications 6.2. How to Read this Specification 6.3. Acknowledgments 6.3.1. Submitting and supporting organizations 6.3.2. Participants	25 25 25 26 26 26
7.	Goals and Usage Scenarios 7.1. Use case Onto-1: Interoperability between OWL and FOL ontologies	27 28 30 31 32 32 33 34
	their reuse	34 34
ъ.	8.1. DOL in a nutshell 8.2. Features of DOL 8.3. OMS languages 8.4. Semantic foundations of DOL 8.5. DOL enables expression of logically heterogeneous OMS and literal reuse of existing OMS. 8.6. DOL includes provisions for expressing mappings between OMS. 8.7. DOL enables the representation of OMS and OMS mappings at different levels of detail 8.8. DOL provides a mechanism for rich annotation and documentation of OMS.	36 36 37 38 38 39 40 40
9.	9.1. Abstract syntax categories 9.2. Libraries 9.3. Focused OMS 9.4. OMS Mappings 9.5. Queries 9.6. Identifiers 9.6.1. IRIs 9.6.2. Abbreviating IRIs using CURIEs 9.6.3. Mapping identifiers in basic OMS to IRIs	42 42 43 46 48 49 50 51

10	DOL text serialization	54
	10.1. Document type	54
	10.2. Concrete Syntax	54
	10.2.1. Libraries	54
	10.2.2. OMS	55
	10.2.3. OMS Mappings	57
	10.2.4. Queries	58
	10.3. Identifiers	58
	10.4. Lexical Symbols	59
	10.4.1. Key Words and Signs	59
	10.5. Integration of Serializations of Conforming Languages	59
	DOI	~4
11	. DOL semantics	61
	11.1. Theoretical foundations of the DOL semantics	61
	11.2. Semantics of DOL language constructs	65
	11.2.1. Semantics of Libraries	66
	11.2.2. Semantics of networks	68
	11.2.3. Semantics of OMS	70
	11.2.4. Semantics of OMS Mappings	76
	11.2.5. Semantics of queries	79
	11.3. OMS language translations	80
12	. Keyword index	81
A	nnex	83
Α.	Annex (normative): RDF vocabulary for describing OMS languages conforming with DOL	83
В.	Annex (normative): Conformance of OWL 2 with DOL	86
C.	Annex (normative): Conformance of Common Logic with DOL	88
D.	Annex (normative): Conformance of RDF and RDFS with DOL	90
E.	Annex (normative): Conformance of UML class diagrams DOL	91
F.	Annex (normative): Conformance of CASL with DOL	92
G	Annex (normative): A Core Logic Graph	93
۵.	G.1. EL \rightarrow OWL and $\mathcal{EL} + + \rightarrow \mathcal{SROIQ}(D)$	93
	G.2. QL \rightarrow OWL and DL-Lite _R \rightarrow SROIQ(D)	93
		00
		9.4
	G.3. $RL \to OWL$ and $RL \to \mathcal{SROIQ}(D)$	94
	G.3. $RL \to OWL$ and $RL \to \mathcal{SROIQ}(D)$	94
	$\begin{array}{llllllllllllllllllllllllllllllllllll$	94 94
	$\begin{array}{lll} \text{G.3. RL} \rightarrow \text{OWL and RL} \rightarrow \mathcal{SROIQ}(D) & . & . & . & . \\ \text{G.4. SimpleRDF} \rightarrow \text{RDF} & . & . & . & . \\ \text{G.5. RDF} \rightarrow \text{RDFS} & . & . & . & . \\ \text{G.6. SimpleRDF} \rightarrow \mathcal{SROIQ}(D) & . & . & . & . \\ \end{array}$	94 94 95
	$\begin{array}{llll} \text{G.3.} & \text{RL} \rightarrow \text{OWL} \text{ and } \text{RL} \rightarrow \mathcal{SROIQ}(D) \\ \text{G.4.} & \text{SimpleRDF} \rightarrow \text{RDF} \\ \text{G.5.} & \text{RDF} \rightarrow \text{RDFS} \\ \text{G.6.} & \text{SimpleRDF} \rightarrow \mathcal{SROIQ}(D) \\ \text{G.7.} & \text{OWL} \rightarrow FOL \\ \end{array}$	94 94 95 95
	$\begin{array}{lll} \text{G.3. RL} \rightarrow \text{OWL and RL} \rightarrow \mathcal{SROIQ}(D) & . & . & . & . \\ \text{G.4. SimpleRDF} \rightarrow \text{RDF} & . & . & . & . \\ \text{G.5. RDF} \rightarrow \text{RDFS} & . & . & . & . \\ \text{G.6. SimpleRDF} \rightarrow \mathcal{SROIQ}(D) & . & . & . & . \\ \end{array}$	94 94 95

Annex (informative): Anno Annex (informative): Abstr Annex (informative): Tools M.1. The Heterogeneous Too M.2. Ontohub, Modelhub, S	act syntax specified as an SMOF meta model	110 112 113 114 114 115
. Annex (informative): Anno	tation Vocabularies	112
J.6. Extending OWL with	datatypes defined in CASL	110
J.1. Generating multilingua J.2. Connecting devices of of J.3. Interpreting the OWL First-order logic J.4. Extending the OWL T J.5. Metadata in COLORE	al labels for menus in a user interface	107 107 g107 108 109 110
 I.1. Mereology: Distributed I.2. Blocks World: Minimiz I.2.1. Alignments I.3. Distributed Description 	d and Heterogeneous Ontologies	99 100 102 103 104 106
. Annex (informative): Exten	ded Logic Graph	97
		96 96
	G.8. OWL → CL Annex (informative): Extending the Color of Color	1.2.1. Alignments 1.3. Distributed Description Logics 1.3.1. Algebra Annex (informative): Use cases 1.1. Generating multilingual labels for menus in a user interface 1.2. Connecting devices of differing complexity in an Ambient Assisted Living setting 1.3. Interpreting the OWL formalization of the DOLCE foundational ontology in First-order logic 1.4. Extending the OWL Time ontology to a more comprehensive coverage of time 1.5. Metadata in COLORE (Common Logic Repository)

Preface

OMG

Founded in 1989, the Object Management Group, Inc. (OMG) is an open membership, not-for-profit computer industry standards consortium that produces and maintains computer industry specifications for interoperable, portable, and reusable enterprise applications in distributed, heterogeneous environments. Membership includes Information Technology vendors, end users, government agencies, and academia.

OMG member companies write, adopt, and maintain its specifications following a mature, open process. OMG's specifications implement the Model Driven Architecture (MDAR), maximizing ROI through a full-lifecycle approach to enterprise integration that covers multiple operating systems, programming languages, middleware and networking infrastructures, and software development environments. OMG's specifications include: UMLR (Unified Modeling Language); CORBAR (Common Object Request Broker Architecture); CWMTM (Common Warehouse Metamodel); and industry-specific standards for dozens of vertical markets.

More information on the OMG is available at http://www.omg.org/.

OMG Specifications

As noted, OMG specifications address middleware, modeling and vertical domain frameworks. All OMG Specifications are available from the OMG website at:

http://www.omg.org/spec

Specifications are organized by the following categories:

- Business Modeling Specifications
- ullet Middleware Specifications
 - CORBA/IIOP
 - Data Distribution Services
 - Specialized CORBA
- IDL/Language Mapping Specifications
- Modeling and Metadata Specifications
 - UML, MOF, CWM, XMI
 - UML Profile
- Modernization Specifications
- Platform Independent Model (PIM), Platform Specific Model (PSM), Interface Specifications
 - CORBAServices
 - CORBAFacilities

- OMG Domain Specifications
- CORBA Embedded Intelligence Specifications
- CORBA Security Specifications

All of OMG's formal specifications may be downloaded without charge from our website. (Products implementing OMG specifications are available from individual suppliers.) Copies of specifications, available in PostScript and PDF format, may be obtained from the Specifications Catalog cited above or by contacting the Object Management Group, Inc. at:

OMG Headquarters 140 Kendrick Street Building A, Suite 300 Needham, MA 02494 USA Tel: +1-781-444-0404

Fax: +1-781-444-0320 Email: pubs@omg.org

Certain OMG specifications are also available as ISO standards. Please consult http://www.iso.org.

Typographical Conventions

The type styles shown below are used in this document to distinguish programming statements from ordinary English. However, these conventions are not used in tables or section headings where no distinction is necessary.

Times/Times New Roman - 10 pt.: Standard body text

Helvetica/Arial - 10 pt. Bold: OMG Interface Definition Language (OMG IDL) and syntax elements.

Courier - 10 pt. Bold: Programming language elements.

Helvetica/Arial - 10 pt.: Exceptions

NOTE: Italic text represents names defined in the specification or the name of a document, specification, or other publication.

Issues

The reader is encouraged to report any technical or editing issues/problems with this specification to http://www.omg.org/report_issue.htm.

0. Submission-Specific Material

0.1. Submission Preface

Fraunhofer FOKUS, MITRE, and Thematix Partners LLC are pleased to submit this joint proposal in response to the Ontology, Model and Specification Integration and Interoperability (OntolOp) RFP (OMG document ad/2013-12-02). The submitter contacts for this submission are:

- $\bullet \ \ Fraunhofer \ FOKUS, \ Andreas \ Hoffmann, \ andreas. hoffmann@fokus.fraunhofer.de$
- MITRE, Leo Obrst, lobrst@mitre.org
- Thematix Partners LLC, Elisa Kendall, ekendall@thematix.com

Clause 0 of this document contains information specific to the OMG submission process and is not part of the proposed specification. The proposed specification starts with Clause 1 "Scope".

0.2. Mandatory Requirements

ID	RFP requirement	How this proposal addresses re-
		quirement
6.5.1(a)	Proposals shall provide a specification	DOL provides the required transla-
	of a metalanguage for relationships be-	tion contruct using syntax O with
	tween the components of logically het-	translation t, see 9.3 and 10.2.2.
	erogeneous OSMs, particularly, given a	Moreover, DOL provides heterogeneous
	language translation from a language	interpretations between OMS, see 9.4
	L1 to another language L2, the appli-	and 10.2.3.
	cation of the language translation to an	
	OSM that is written in the language L1.	
6.5.1(b)	Proposals shall provide a specification	The syntax for unions is 01 and 02,
	of a metalanguage for the union of	see 9.3 and 10.2.2. Default translations
	OSMs written in different languages,	are discussed in 8.7, and DOL's no-
	which implicitly involves the applica-	tion of heterogeneous logical environ-
	tion of suitable default translations in	ment explicitly specifies default trans-
	order to reach a common target lan-	lations, see 11.2.
	guage.	
6.5.1(c)	Proposals shall provide a specification	DOL allows the import of OMS by their
	of a metalanguage for importation in	IRI, see 9.3 and 10.2.2.
	modular OSMs.	

$0. \ Submission\hbox{-}Specific Material$

 ${\bf Table}~0.1-{\it Continued~from~previous~page}$

ID	RFP requirement	How this proposal addresses re-
	•	quirement
6.5.1(d) 6.5.1(e)	Proposals shall provide a specification of a metalanguage for relationships between OSMs and their extracted modules e.g. the whole theory is a conservative extension of the module. Proposals shall provide a specification	DOL provides such a construct with syntax module m: o1 of o2 for sig, see 9.4 and 10.2.3. DOL provides such a construct with
	of a metalanguage for relationships be- tween OSMs and their approximation in less expressive languages such that the approximation is logically implied by the original theory, where the ap- proximation generally has to be maxi- mal in some suitable sense.	syntax o keep logic, see 9.3 and 10.2.2.
6.5.1(f)	Proposals shall provide a specification of a metalanguage for links such as imports, interpretations, refinements, and alignments between OSMs/modules.	DOL covers several metalogical relationships, namely entailments, interpretations, equivalences, refinements, alignments and module relations, see 9.4 and 10.2.3.
6.5.1(g)	Proposals shall provide a specification of a metalanguage for combination of OSMs along links.	DOL provides such a construct with syntax combine n, where n is a network of OMS and mappings (links), see 9.3 and 10.2.2.
6.5.2(a)	The constructs of the metalanguage shall be applicable to different logics.	The semantics of DOL is based on a heterogeneous logical environment, which can contain arbitrary logics, see 11.2.
6.5.2(b)	The metalanguage shall neither be restricted to OSMs in a specific domain, nor to OSMs represented in a specific logical language.	The semantics of DOL is based on a heterogeneous logical environment, which can contain arbitrary logics, see 11.2.
6.5.2(c)	The metalanguage shall not replace the object language constructs of the conforming logical languages.	A BasicOMS is explicitly defined to be a OMSInConformingLanguage, and the syntax of the latter is left unspecified in this standard. Rather, here this standard relies on other standards and language definitions. See 9.3 and 10.2.2.
6.5.2(d)	The metalanguage shall provide syntactic constructs for (i) structuring OSMs regardless of the logic in which their sentences are formalized and (ii) basic and structured OSMs and facilities to identify them in a globally unique way.	For basic OMS, see 6.5.2(c) above. The structuring constructs for OMS in 9.3 and 10.2.2 can be used for any logic, see the semantics in 11.2. DOL uses IRIs for referencing OMS, see 9.6.1.

$0. \ Submission\hbox{-}Specific Material$

 ${\bf Table}~0.1-{\it Continued~from~previous~page}$

ID	RFP requirement	How this proposal addresses re-
	_	quirement
6.5.3(a)	An abstract syntax specified as an SMOF compliant meta model.	Currently, the abstract syntax is specified using EBFN, see clause 9. An SMOF meta model is in preparation.
6.5.3(b)	A human-readable lexical concrete syntax in EBNF and serialization in XML, for the latter XMI shall be used.	The concrete syntax (in EBNF) is specified in clause 10. The XMI representation will be automatically derived from the SMOF meta model.
6.5.3(c)	Complete round-trip mappings from the human-readable concrete syntax to the abstract syntax and vice versa.	Both abstract syntax (clause 9) and concrete syntax (clause 10) use the same non-terminal symbols in their EBNF grammar; this makes a round-trip mapping between both straightforward. Moreover, the round-trip mapping has been implemented in form of a parser and a printer as part of the heterogeneous tool set (see http: hets.eu).
6.5.3(d)	A formal semantics for the abstract syntax.	The formal semantics is given in clause 11.
6.5.4(a)	Existing OSMs in existing serializations shall validate as OSMs in the metalanguage with a minimum amount of syntactic adaptation.	Any document providing an OMS in a serialization of a DOL conformant language can be used as-is in DOL, by reference to its IRI. See 10.5.
6.5.4(b)	It shall be possible to refer to existing files/documents from an OSM implemented in the metalanguage without the need for modifying these files/documents.	Documents can be referenced by IRIs, see 9.6.1.
6.5.4(c)	Translations between logical languages shall preserve (possibly to different degrees) the semantics of the logical languages. Between a given pair of logical languages, several translations are possible.	The semantics of DOL is based on a heterogeneous logical environment, which contains institution comorphisms as translations, see 11.2. Institution comorphisms preserve semantics in a weak form through their satisfaction condition. The LoLa ontology specifies properties of translations (comorphisms) preserving more and more of the semantics, see annex A.
6.5.5(a)	Informative annexes shall establish the conformance of a number of relevant logical languages. An initial set of language translations may be part of an informative annex.	For conformance of logical languages, see 6.5.5(b) below. Conformance of some translations is established in annex G.

 ${\bf Table}~0.1-~Continued~from~previous~page$

ID	RFP requirement	How this proposal addresses re-
		quirement
6.5.5(b)	Conformance of the following subset of	We establish conformance of OWL 2
	logical languages shall be established:	(annex B), CLIF (annex C), RDF and
	OWL2 (with profiles EL, RL, QL),	RDFS (annex D) and UML class dia-
	CLIF, RDF, UML class diagrams.	grams (annex E) with DOL.
6.5.5(c)	Conformance of a suitable set of trans-	Conformance of some translations is es-
	lations among the languages mentioned	tablished in annex G.
	in the previous bullet point shall be es-	
	tablished.	
6.5.6	Existing standards and best practices	DOL uses IRIs to reference documents
	for allocating globally unique identifiers	(both DOL documents, as well as docu-
	hall be reused. The same standards	ments written in some conforming lan-
	and best practices shall also be applied	guage). See 9.6.1.
	to associate different representations of	
	the same content to one unique identi-	
	fier.	

0.3. Optional Requirements

ID	RFP requirement	How this proposal addresses re-
		quirement
6.6.1	Submissions may include additional languages without a standardized model theory.	This is left for future work.
6.6.2	Proposals may provide constructs for non-monotonic logics.	Currently, only monotonic logics are supported. However, there DOL provides a circumscription-like non-monotonic structuring construct with syntax o1 then %minimize o2, see 9.3 and 10.2.2.
6.6.3	A characterization of the trade-offs among different translations.	This is left for future work.

0.4. Issues to be discussed

ID	Discussion item	Resolution
6.7.(a)	Do existing language standards need	The goal of DOL is to support exist-
	to be extended or adapted in order to	ing languages without any adpations,
	make them OntoIOp conformant.	see also $6.5.4(a)$. However, in or-
		der to meet requirement 6.5.6, DOL-
		conformant languages should support
		the use of IRIs. If they do not, there is
		a mechanism of assining IRIs to (frag-
		ments of) language documents even if
		the language itself does not support
		this, see 2.2. Moreover, there is a mech-
		anism for injecting annotations and
		comments in existing language serial-
0 = (1)		izations, see 10.5 and 8.8.
6.7.(b)	Proposals should discuss whether the	We have included the semantics into
	semantics of the metalanguage shall be	the standard. The reasons are dis-
6.7 (-)	included into the standard.	cussed in the introduction of clause 11.
6.7.(c)	Proposals should discuss the chosen list	The chosen list of logics and transla-
	of logics and translations.	tions is discussed in the introduction of annex G.
67(4)	Dropogola should discuss a moto	
6.7.(d)	Proposals should discuss a meta- ontology of logical languages and the-	The LoLa ontology is discussed in annex A.
	ories.	nex A.
6.7.(e)	Proposals should discuss the use of	This has been left for future work.
0.7.(6)	QVT for expressing logic translations.	This has been left for future work.
6.7.(f)	Proposals should discuss the role of	The role of APIs is discussed in section
	APIs.	M.3.
6.7.(g)	Proposals should discuss availability	Tools for DOL are discussed in annex
	and use of tools.	M.
6.7.(h)	Proposals should discuss a registry of	A registry is discussed in clause 2.
	logical languages.	

0.5. Evaluation Criteria

ID	Criterion	Comment
6.8(a)	Proposals covering a broader range	Conformance criteria for logical lan-
	of features and of use cases will be	guages are defined in 2.1 and those for
	favored. As a minimum, propos-	translations in 2.1.1. DOL covers sev-
	als shall define conformance criteria	eral metalogical relationships, namely
	for logical languages and translations,	entailments, interpretations, equiva-
	and their proposed metalanguage shall	lences, refinements, alignments and
	cover some metalogical relationships	module relations, see 9.4 and 10.2.3.
	and shall be applicable to multiple log-	DOL is be applicable to multiple log-
	ics.	ics (see also 6.8(c) below).

0. Submission-Specific Material

Table 0.4 - Continued from previous page

ID	Criterion	Comment
6.8(b)	Proposals covering existing language	Any document providing an OMS in a
	standards without (or with fewer) mod-	serialization of a DOL conformant lan-
	ifications will be favored.	guage can be used as-is in DOL, by ref-
		erence to its IRI. See 10.5.
6.8(c)	Proposals establishing actually (or	We establish conformance of OWL 2
	making this at least possible in theory)	(annex B), Common Logic (annex C),
	OntoIOp conformance of more logical	RDF and RDFS (annex D), UML class
	languages and translations will be fa-	diagrams (annex E) and CASL (annex
	vored.	F) with DOL.

 $\operatorname{Note}(1)$

0.6. Proof of Concept

Prototypical open source tools for DOL are already available, see annex M. It is expected that they will reach industrial strength within two or three years.

0.7. Changes to Adopted OMG Specifications

This specification proposes no changes to adopted OMG specifications.

 $^{^1\}mathrm{N}\,\mathrm{o}\hspace{0.5pt}\mathrm{TE}\colon$ in 6.8(c), also mention at least UML class diagrams

1. Scope

This OMG Specification specifies the Distributed Ontology, Modeling and Specification Language (DOL). DOL is designed to achieve integration and interoperability of ontologies, specifications and models (OMS for short). DOL is a language for distributed knowledge representation, system specification and model-driven development across multiple OMS, particularly OMS that have been formalized in different OMS languages. This OMG Specification responds to the OntolOp Request for Proposals [15].

1.1. Background Information

Logical languages are used in several fields of computing for the development of formal, machine-processable texts that carry a formal semantics. Among those fields are 1) Ontologies formalizing domain knowledge, 2) (formal) Models of systems, and 3) the formal Specification of systems. Ontologies, models and specifications will (for the purpose of this document) henceforth be abbreviated as OMS.

An OMS provides formal descriptions which range in scope from domain knowledge and activities (ontologies, models) to properties and behaviors of hardware and software systems (models, specifications). These formal descriptions can be used for the analysis and verification of domain models, system models and systems themselves, using rigorous and effective reasoning tools. Since these models and systems become increasingly complex, usually a monolithic description is not feasible. To Do: Terry: As systems increase in complexity, it becomes concomitantly less practical to provide a logical cover for all. Instead models are developed to represent different viewpoints or perspectives on a domain or system. Till: "a logical cover for all" is not the point, the point is a *monolithic* description that is not feasible. Instead, different viewpoints on one domain or system are modeled. Hence, interoperability becomes a crucial issue, in particular, formal interoperability, i.e. interoperability that is based on the formal semantics of the different viewpoints. Interoperability is both about the ability to interface different domains and systems, to enable the use of several OMS in a common application scenario, as well as about coherence and consistency, ensuring at an early stage of the development that a coherent system can be reached.

² In complex applications, which involve multiple OMS with overlapping concept spaces, data mapping may also be between different OMS, and is then called OMS alignment. While OMS alignment is most commonly studied for OMS formalized in the same OMS language, the different OMS used by complex applications may also be written in different OMS languages, even if they have different levels of expressiveness. This OMG Specification faces this diversity not by proposing yet another OMS language that would subsume all the others. Instead, it accepts the diverse reality and formulates means (on a sound and formal semantic basis) to compare and integrate OMS that are written in different formalisms. It specifies DOL (Distributed Ontology, Modeling and Specification Language), a formal language for expressing not only OMS but also mappings between OMS formalized in different OMS languages.

ToDo

Note(2)

 $^{^2\}mathrm{Note}$: @Till: the beginning of this paragraph needs revision

Thus, DOL gives interoperability a formal grounding and makes heterogeneous OMS and services based on them amenable to checking of coherence (e.g. consistency, conservativity, intended consequences, and compliance).

Note(3)

1.2. Features within Scope

The following are within the scope of this OMG Specification:

- homogeneous OMS as well as heterogeneous OMS (the combining parts written in different languages)
- 2. mappings between OMS (mapping OMS symbols to OMS symbols)
- 3. OMS as well as OMS networks (the latter involve several OMS and mappings between them)
- 4. translations between different OMS languages conformant with DOL (translating whole OMS to another language)
- 5. annotation and documentation of OMS, mappings between OMS, symbols, and sentences
- 6. recommendations of vocabularies for annotating and documenting OMS
- a syntax for embedding the constructs mentioned under (1)–(5) as annotations into existing OMS
- 8. a syntax for expressing (1)-(4) as standoff markup that points into existing OMS
- 9. a formal semantics of (1)-(4)
- 10. criteria for existing or future OMS languages to conform with DOL
- ® The following are outside the scope of this OMG Specification:
- 1. the (re)definition of elementary OMS languages, i.e. languages that allow the declaration of OMS symbols (non-logical symbols) and stating sentences about them
- 2. algorithms for obtaining mappings between OMS
- 3. concrete OMS and their conceptualization and application
- mappings between services and devices, and definitions of service and device interoperability.

This OMG Specification describes the syntax and the semantics of the Distributed Ontology, Modeling and Specification Language (DOL) by defining an abstract syntax and an associated model-theoretic semantics for DOL.

³Note: State somewhere: A DOL theory is at level M1 in MDA speak, the same level as an UML diagram. Also a DOL OMS network, containing interpretations, alignments between OMS etc. is at level M1. The specification of DOL lives at M2, like the UML specification. Both are written in MOF.

2. Conformance

This clause defines conformance criteria for languages and logics that can be used with the distributed ontology, modeling and specification language DOL, as well as conformance criteria for serializations, translations and applications. This OMG Specification describes the conformance with DOL of a number of OMS languages, namely OWL 2, Common Logic, RDF and RDFS, as well as translations among these, in its informative annexes.

It is expected that DOL will be used for more languages than this normative set of DOL-conformant languages. There will be a **registry for DOL-conformant languages and translations** hosted at http://ontohub.org. This will ensure that this OMG Specification remains interoperable with past, present and even future OMS languages. The registry shall also include descriptions of DOL-conformant languages and translations (as well as other information needed by implementors and users) in machine-processable form.

There will be Maintenance Authority (MA)¹ established to maintain the registry as an informative resource governed by the standard. The registry contents itself will not be normative; however, it is expected to become the basis for normative activities.

2.1. Conformance of an OMS language/a logic with DOL

Rationale: for an OMS language to conform with DOL,

- its logical language aspect either needs to satisfy certain criteria about its abstract syntax or formal semantics itself, or there must be a translation (again satisfying certain criteria) to a language that already is DOL-conforming.
- its structuring language aspect (if present) must not conflict with DOL's own structuring mechanisms
- · its annotation language aspect must not conflict with DOL's meta-language constructs.

We also define different conformance levels with respect to the usage of IRIs as identifiers for all kinds of entities that the OMS language supports.

An OMS language is conformant with DOL if it satisfies the following conditions:

- its abstract syntax is specified as an SMOF compliant meta model or as an EBNF grammar:
- 2. its logical language aspect (for expressing basic OMS) is conformant, and in particular has a semantics (see below),
- 3. it has at least one serialization in the sense of section 2.2;
- 4. either there exists a translation of it into a conformant language², or:

¹or, depending on advisability, a Registration Authority

²For example, consider the translation of OBO1.4 to OWL, giving a formal semantics to OBO1.4.

- a) the logical language aspect (for expressing basic OMS) is conformant, and in particular has a semantics (see below),
- b) the structuring language aspect (for expressing structured OMS and relations between those) is conformant (see below), and
- the annotation language aspect (for expressing comments and annotations) is conformant (see below).

The *logical language aspect* of an OMS language is conformant with DOL if each logic corresponding to a profile (including the logic corresponding to the whole logical language aspect) is presented as an institution [10]. ³ Note that one OMS language can have several sublanguages or profiles corresponding to several logics (for example, OWL 2 has profiles EL, RL and QL, apart from the whole OWL 2 itself).

The *structuring language aspect* of an OMS language is conformant with DOL if it can be mapped to DOL's structuring language in a semantics-preserving way. The structuring language aspect **may** be empty.

The annotation language aspect of an OMS language is conformant with DOL if its constructs have no impact on the semantics. The annotation language aspect **shall** be non-empty; it **shall** provide the facility to express comments.

We define the following levels of conformance of the abstract syntax of a basic OMS language with DOL, listed from highest to lowest:

Full IRI conformance The abstract syntax enforces that IRIs be used for identifying all symbols and entities.

No mandatory use of IRIs The abstract syntax does not enforce that IRIs be used for identifying all entities. Note that this includes the case of optionally supporting IRIs without enforcing their use (such as in Common Logic).

Any conforming language and logic shall have a machine-processable description as detailed in clause 2.3.

2.1.1. Conformance of language/logic translations with DOL

Rationale: a translation between logics must satisfy certain criteria in order to conform with DOL. Also, a translation between OMS languages based on such logics must be consistent with the translation between these logics. Translations should not break structuring language aspects nor comments/annotations either.

A logic translation is conformant with DOL if it is presented either as an institution morphism or as an institution comorphism.

A language translation is conformant with DOL if it is a mapping between the abstract syntaxes that restricts to a conformant logic translation when restricted to the logical language aspect. Language translations **may** also translate the structuring language aspect, in this case, they **shall** preserve the semantics of the structuring language aspect. Furthermore, language translations **should** preserve comments and annotations. All comments attached to a sentence (or symbol) in the source **should** be attached to its translation in the target (if there are more than one sentences (resp. symbols) expressing the translation, to at least one of them).

³Institutions are necessarily monotonic; conformance criteria for non-monotonic logics are still under development. However, minimization provides non-monotonic reasoning in DOL. A further possibility to include non-monotonic logics is to construe entailments between formulas as sentences of the institution.

2.2. Conformance of a serialization of an OMS language with DOL

Rationale: The main reason for the following specifications is identifier injection. DOL is capable of assigning identifiers to entities (symbols, axioms, modules, etc.) inside fragments of OMS languages that occur in a DOL document, even if that OMS language doesn't support such identifiers by its own means. Such identifiers will be visible to a DOL tool, but not to a tool that only supports the OMS language. To achieve this without breaking the formal semantics of that OMS language, we make use of annotation or commenting features that the OMS language supports, in order to place such identifiers inside annotations/ comments. Depending on the nature of the concrete given serialization of the OMS language, be it plain text, some serialization of RDF, XML, or some other structured text format, we can be more specific about what the annotation/commenting facilities of that serialization must look like in order to support this identifier injection. Well-behaved XML and RDF schemas support identifier injection in a 'nice' way (rather than using text-level comments). In the worst case we cannot inject anything into an OMS language fragment, because the OMS language serialization simply wouldn't allow us to write suitable comments, but we'd have to point into it from the outer space by using standoff markup.

Further conformance criteria in this section are introduced to facilitate the convenient reuse of verbatim fragments of OMS language inside a DOL document.

Independently from these criteria, we distinguish different levels of conformance of a serialization with respect to its means of conveniently abbreviating long IRI identifiers.

We define four levels of conformance of a serialization of an OMS language with DOL.

XMI conformance An XMI serialization has been automatically derived from the SMOF specification of the abstract syntax, using MOF 2 XMI Mapping.⁴

Note(4)

XML conformance The given serialization has to be specified as an XML schema, which satisfies all of the following conditions:

- The elements of the schema belong to one or more non-empty XML namespaces.⁵
- The schema shall not forbid attributes from foreign namespaces (here: the DOL namespace) on any elements⁶⁷

Note(6) Note(7)

Note(5)

RDF conformance The given serialization has to be specified as an RDF vocabulary, which satisfies all of the following conditions:

- The elements of the vocabulary belong to one or more RDF namespaces identified by absolute URIs.
- The serialization shall specify ways of giving IRIs or URIs to all structural elements of an OMS. 8 4 9

Note(8)

 $^{^4\}mathrm{Note}$: Christoph to all: I'm not sure how MOF and XMI works, i.e. how to inject identifiers into comments there.

⁵Note: FYI: That means that in a heterogeneous OMS we can recognize that a sentence is, e.g., stated in OWL, without explicitly "tagging" it as "OWL" (which we would have to do in the case of a serialization that is merely text conformant).

⁶ Note: Christoph (2014-03-26): the rationale is that in an XML serialization we wouldn't want to inject identifiers into completely unstructured XML comments (<!-... ->) but rather into well-structured attributes from some DOL namespace to-be-defined (think of <axiom dol:id="foo-ax">>)

⁷Note: Maybe we also need child elements from different namespaces?

⁸ NOTE: Christoph (2014-03-26): The rationale is that RDF in principle allows for identifying everything, so an RDF-based serialization of an OMS language should not forbid making use of such RDF constructs that do allow for identifying arbitrary things.

 There shall be no additional rules that forbid properties from foreign namespaces (here in particular: the annotation vocabularies recommended by DOL¹⁰) to be stated about arbitrary subjects.¹¹ Note(9)

Note(10)

Note(11)

Text conformance The given serialization has to satisfy all of the following conditions:

- The serialization conforms with the requirements for the text/plain media type specified in IETF/RFC 2046, section 4.1.3.
- The serialization shall provide a designated comment construct that can be placed sufficiently flexible as to be uniquely associated with any non-comment construct of the language. That means, for example, one of the following:
 - The serialization provides a construct that indicates the start and end of a comment and may be placed before/after each token that represents a structural element of an OMS.
 - The serialization provides line-based comments (ranging from an indicated position to the end of a line) but at the same time allows the flexible placement of line breaks before/after each token that represents a structural element of an OMS.

Standoff markup conformance An OMS language is standoff markup conformant with DOL if one of its serializations conforms with the requirements for the *text/plain* media type specified in IETF/RFC 2046, section 4.1.3. Note that conformance with *text/plain* is a prerequisite for using, for example, fragment URIs in the style of IETF/RFC 5147 for identifying text ranges.

12

Note(12)

Independently from the conformance levels given above, there is the following hierarchy of conformance w.r.t. CURIEs (compact URIs) as a means of abbreviating IRIs, listed from highest to lowest:

⁴The OWL RDF serialization, for example, does not satisfy the RDF conformance level, for the following reason. There is an owl:imports property but no class representing imports. Therefore, it is not possible to represent a concrete import, of an ontology O_1 importing an ontology O_2 , as a resource, which could have an identifier. RDF reification would allow for giving the statement O_1 owl:imports O_2 an identifier. However, the RDF triples resulting from this reification, including, e.g., the triple:import_id rdf:predicate owl:imports, would not match the head of any rule in the mapping from RDF graphs to the OWL structural specification http://www.w3.org/TR/2012/REC-owl2-mapping-to-rdf-20121211/#Mapping_from_RDF_Graphs_to_the_Structural_Specification). They would thus remain left over in the RDF graph that is attempted to be parsed into an OWL ontology, and thus violate the requirement that at the end of this parsing process, the RDF graph must be empty.

⁹Note: Q-AUT: Update on 2014-10-09: Is it OK to have this footnote here? Or if not, where should it go? I believe it answers the following question:

And what if it doesn't? e.g. OWL doesn't specify IRIs for import declarations, so we can, e.g., not annotate them when using the RDF serialization of OWL. We could only do it via RDF reification, or by using an XML serialization.

¹⁰ Note: Christoph (2014-03-26): I think we are no longer explicitly recommending annotation vocabularies such as OMV, but nevertheless an RDF serialization of an OMS language must allow annotations to things, using RDF properties that do not belong to the RDF vocabulary of the OMS language. It should treat them like OWL treats annotation properties, i.e. as not changing the formal semantics.

¹¹Note: FYI: No well-behaved RDF vocabulary would do so, but we'd better be safe.

 $^{^{12}\}mathrm{Note}$: FYI: The latter two seem trivial, but we need them to rule out ad hoc diagrams drawn on a napkin

Prefixed CURIE conformance The given serialization allows non-logical symbol identifiers to have the syntactic form of a CURIE, or any subset of the CURIE grammar that allows named prefixes (prefix:reference). The serialization is **not required** to support CURIEs with no prefix.

Informative comment: In this case, a prefix map with multiple prefixes **may** be used to map the non-logical symbol identifiers of a basic OMS to IRIs in multiple namespaces (cf. clause 9.6.3)

Non-prefixed names only The given serialization only supports CURIEs with no prefix, or any subset of the grammar of the REFERENCE nonterminal in the CURIE grammar. Informative comment: In this case, a binding for the empty prefix has to be declared, as this is the only possibility of mapping the identifiers of the basic OMS to IRIs, which are located in one flat namespace.

CURIEs that have a prefix may not be acceptable identifiers in every serialization of a basic OMS language, as the standard CURIE separator character, the colon (:), may not be allowed in identifiers. ¹³ Therefore, the declaration of DOL-conformance of the respective serialization (cf. clause 2.2) **may** define an *alternative CURIE separator character*, or it **may** forbid the use of prefixed CURIEs altogether.

Note(13)

Any conforming serialization of an OMS language shall have a machine-processable description as detailed in clause 2.3.

2.3. Machine-processable description of conforming languages, logics, and serializations

Rationale: When a parser processes a DOL OMS found somewhere, which refers to modules in OMS languages, or includes them verbatim, the parser needs to know what language to expect; further DOL-supporting software needs to know, e.g., what other DOL-conforming languages the module in the given OMS language can be translated to. Therefore we require that all languages/logics/serializations that conform with DOL describe themselves in a machine-comprehensible way.

For any conforming OMS language, logic, and serialization of an OMS language, it is required that it be assigned an HTTP IRI, by which it can be identified. It is also required that a machine-processable description of this language/logic/serialization be retrievable by dereferencing this IRI, according to the linked data principles. At least there has to be an RDF description in terms of the vocabulary specified in annex A, which has to be made available in the RDF/XML serialization when a client requests content of the MIME type *application/rdf+xml*. Descriptions of the language/logic/serialization in further representations, having different content types, may be provided.¹⁴

Note(14)

¹³ NOTE: Q-ALL: I recall that in the 2012-04-18 teleconference we agreed on this – but does it really make sense? Are there any relevant OMS language serializations that do not allow: in identifiers (or that do allow it theoretically but discourage it in practice) but allow some other non-letter character?

 $^{^{14}\}mathrm{N}\,\mathrm{ote}$: FYI: that opens the door for, e.g., OMDoc

2.4. Conformance of a document with DOL

Rationale: for exchanging DOL documents with other users/tools, nothing that has a formal semantics must be left implicit. One DOL tool may assume that by default any OMS fragments inside a DOL document are in some fixed OMS language unless specified otherwise, but another DOL tool can't be assumed to understand such DOL documents. Defaults are, however, practically convenient, which is the reason for having the following section about the conformance of an *application*.

A document conforms with DOL if it contains a DOL text that is well-formed according to the grammar. That means, in particular, that any information related to logics has to be made explicit (as foreseen by the DOL abstract syntax specified in clause 9), such as:

- · the logic of each OMS that is part of the DOL document,
- the translation that is employed between two logics (unless it is one of the default translations specified in annex G)

However, details about aspects of an OMS that do not have a formal, logic-based semantics, may be left implicit. For example, a conforming document may omit explicit references to matching algorithms that have been employed in obtaining an alignment.

2.5. Conformance of an application with DOL

In practice, DOL-aware *applications* may also deal with documents that are not conforming with DOL according to the criteria established in clause 2.4. However, an application only *conforms* with DOL if it is capable of producing DOL-conforming documents as its output when requested.

We expect most DOL-aware applications to support a fixed (possibly extensible) set of OMS languages conforming with DOL. It is, for example, possible that a DOL-aware application only supports OWL and Common Logic. In that case, the application may process documents that mix OWL and Common Logic ontologies *without* explicitly declaring the respective logics, as the respective syntaxes of OWL and Common Logic can be distinguished by examining the different keywords. However, for DOL conformance, that application has to be capable of exporting documents with explicit references to the logics used.

16

Note(15)

Note(16)

 $^{16}\mathrm{Note}$ applications need to be able to expand CURIEs into IRIs when requested

 $^{^{15}\}mathrm{NotE}$: applications need to strip DOL annotations from embedded fragments in other OMS languages

3. Normative References

- 1. W3C/TR REC-owl2-syntax:2009OWL 2 Web Ontology Language: Structural Specification and Functional-Style Syntax. W3C Recommendation, 27 October 2009. http: //www.w3.org/TR/2009/REC-owl2-syntax-20091027/
- 2. ISO/IEC 14977:1996Information technology Syntactic metalanguage Extended BNF
- 3. W3C/TR REC-xml:2008Extensible Markup Language (XML) 1.0 (Fifth Edition). W3C Recommendation, 26 November 2008. http://www.w3.org/TR/2008/REC-xml-20081126/
- 4. W3C/TR REC-owl2-profiles:2009OWL 2 Web Ontology Language: Profiles. W3C Recommendation, 27 October 2009. http://www.w3.org/TR/2009/REC-owl2-profiles-20091027/
- 5. ISO/IEC 24707:2007Information technology Common Logic (CL): a framework for a family of logic-based languages
- 6. OMG Document ptc/2010-11-14:OMG Unified Modeling Language (OMG UML), Superstructure, Version 2.4. http://www.omg.org/spec/UML/2.4/Superstructure. Section 7 (Classes)
- 7. IETF/RFC 3986Uniform Resource Identifier (URI): Generic Syntax. January 2005. http: //tools.ietf.org/html/rfc3986
- 8. IETF/RFC 3987Internationalized Resource Identifiers (IRIs). January 2005. http:// tools.ietf.org/html/rfc3987
- 9. IETF/RFC 5147URI Fragment Identifiers for the text/plain Media Type. April 2008. http: //tools.ietf.org/html/rfc5147
- 10. W3C/TR REC-rdf-concepts:2004Resource Description Framework (RDF): Concepts and Abstract Syntax. W3C Recommendation, 02 February 2004. http://www.w3.org/ TR/2004/REC-rdf-concepts-20040210/
- 11. W3C/TR REC-xml-names:2009Namespaces in XML 1.0 (Third Edition). W3C Recommendation, 8 December 2009. http://www.w3.org/TR/2009/REC-xml-names-20091208/
- 12. W3C/TR REC-rdfa-core-20120607RDFa Core 1.1. Syntax and processing rules for embedding RDF through attributes. W3C Recommendation, 07 June 2012. http://www. w3.org/TR/2012/REC-rdfa-core-20120607/
- 13. ISO/IEC 10646Information technology Universal Multiple-Octet coded Character Set
- 14. W3C/TR REC-rdf-schema:2004RDF Vocabulary Description Language 1.0: RDF Schema.

 W3C Recommendation, 10 February 2004.

http://www.w3.org/TR/2004/REC-rdf-schema-20040210/

15. W3C/TR REC-rdf-mt:2004RDF Semantics. W3C Recommendation, 02 February 2004. http://www.w3.org/TR/2004/REC-rdf-mt-20040210/

17 18 19 Note(17)Note(18)

 $^{17}\mathrm{Note}$: more, see RFP ¹⁸Note: introduce a separate reference scheme for normative references

Note(19) $^{19}{\rm N\,o\,{\tiny TE}}.$ Q-ALL: I have listed them roughly in the order of occurrence: OK?

 $\mathrm{Note}(20)$

For the purposes of this document, the following terms and definitions apply.

4.1. Distributed Ontology, Modeling and Specification Language

distributed ontology, modeling and specification language; DOL language for formalizing *libraries* of *OMS* and *OMS networks*, whose syntax and semantics are specified in this OMG Specification

NOTE When viewed as an *OMS language*, DOL has *OMS* as its *non-logical symbols*, and *OMS mappings* as its *sentences*.

library collection of named *OMS* and *OMS networks*, possibly written in different *OMS lan-guages*, linked by named *OMS mappings*

4.2. OMS

20

OMS (ontology, specification or model) collection of expressions (like *non-logical symbols, sentences* and *structuring* elements) in a given *OMS language* (or several such languages).

NOTE An OMS can be written in different OMS language serializations.

OMS language language equipped with a formal, declarative, logic-based semantics, plus non-logical *annotations*

NOTE An OMS language is used for the formal specification of *OMS*.

EXAMPLE OMS languages include OWL, Common Logic, F-logic, UML class diagrams, RDFS, and OBO.

non-logical symbol; OMS symbol atomic expression or syntactic constituent of an *OMS* that requires an interpretation through a *model*

NOTE This differs from the notion of "atomic sentence": such sentences may involve several non-logical symbols.

 $^{^{20}{}m Note}$: OMG specifications shall not contain glossaries, hence always refer to this section if definitions of terms are needed.

EXAMPLE Non-logical symbols in OWL W3C/TR REC-owl2-syntax:2009 (there called "entities") comprise

- individuals (denoting objects from the domain of discourse),
- · classes (denoting sets of objects; also called concepts), and
- properties (denoting binary relations over objects; also called roles).

This is opposed to logical symbols in OWL, e.g. those for intersection and union of classes.

EXAMPLE Non-logical symbols in Common Logic ISO/IEC 24707:2007 comprise

- · names (denoting objects from the domain of discourse),
- sequence markers (denoting sequences of objects).

This is opposed to logical symbols in Common Logic, e.g. logical connectives and quantifiers.

vocabulary; signature set (or otherwise structured entity) 21 of *non-logical symbols* of an Note(21) *OMS*

NOTE The signature of a term is the set of all non-logical symbols occurring in the *term*. The signature of an *OMS language* is the set of all non-logical symbols possible in that language.

NOTE The signature of an OMS is usually uniquely determined.

model semantic interpretation of all *non-logical symbols* of a *signature*

NOTE A model of an OMS is a model of the signature of the OMS that moreover *satisfies* all the *axioms* of the OMS.

NOTE This term is not to be confused with model in the sense of modeling (i.e., the "M" in OMS).

term syntactic expression either consisting of a single *non-logical symbol* or recursively composed of other terms (a.k.a. its subterms)

sentence term that is either true or false in a given *model*, i.e. which is assigned a truth value in this *model*.²²

Note(22)

NOTE In a *model*, on the one hand, a sentence is always true or false. In an *OMS*, on the other hand, a sentence can have several logical statuses: it can be an axiom, if postulated to be true; a theorem, if proven from other axioms and theorems; a conjecture, if expecting to be proven from other axioms and theorems; or have another of many possible statuses.

NOTE A sentence can conform to one or more signatures (namely those signatures containing all non-logical symbols used in the sentence).

NOTE It is quite common that sentences are required to be closed (i.e. have no free variables). However, this depends on the OMS language at hand.

axiom sentence postulated to be valid (i.e. true in every model)

theorem sentence that has been proven from other axioms and theorems

²¹Note: What about 'collection'? Structure is not important here.

 $^{^{22}\}mathrm{N}\,\mathrm{ote}\colon$ FYI: From Common Logic, I changed "unit of logical text" to "term".

satisfaction relation relation between models and sentences indicating which sentences hold true in the model

logical theory signature equipped with a set of sentences over the signature

entailment; **specialization** relation between two *OMS* expressing that the second one is logically implied by the first one

NOTE The converse is generalization.

query language OMS language specifically dedicated to queries

EXAMPLE SPARQL, Prolog

NOTE There are also general purpose OMS languages, which can express both *OMS* and queries.

query sentence containing query variables that can be instantiated by a substitution

query variable symbol that will be used in a query and a substitution

NOTE From an abstract point of view, query variables are just symbols; they are used in a way that they will be substituted using a substitution. Many OMS languages have special notations for (query) variables.

NOTE Usually, query variables are the free variables of a sentence; there can be other (bound) variables.

NOTE If there are no variables in an OMS language, constants can be used as query variables.

substitution logical OMS mapping that maps query variables of one OMS to complex terms of another OMS

answer substitution substitution that, when applied to a given *query*, turns the latter into a logical consequence of a given *OMS* ²³

Note(23)

4.3. Semantic Web

resourceweb something that can be globally identified

NOTE IETF/RFC 3986:2005, Section 1.1 deliberately defines a resource as "in a general sense [...] whatever might be identified by [an IRI]". The original source refers to URIs, but DOL uses the compatible IRI standard IETF/RFC 3987:2005 for identification.

EXAMPLE Familiar examples include an electronic document, an image, a source of information with a consistent purpose (e.g., "today's weather report for Los Angeles"), a service (e.g., an HTTP-to-SMS gateway), and a collection of other resources. A resource is not necessarily accessible via the Internet; e.g., human beings, corporations, and bound books in a library can also be resources. Likewise, abstract concepts can be resources, such as the operators and

 $[\]overline{^{23}\mathrm{Note:}}$ we have to revisit this once we design the abstract syntax of queries etc.

operands of a mathematical equation, the types of a relationship (e.g., "parent" or "employee"), or numeric values (e.g., zero, one, and infinity). IETF/RFC 3986:2005, Section 1.1

element (of an OMS) any *resource* in an *OMS* (e.g. a *non-logical symbol*, a *sentence*, a *correspondence*, the *OMS* itself, ...) or a named set of such *resources*.

linked data structured data that is published on the Web in a machine-processable way, according to principles specified in [28, 5]

NOTE The linked data principles (adapted from [28] and its paraphrase at [42]) are the following:

- 1. Use IRIs as names for things.
- 2. Use HTTP IRIs so that these things can be referred to and looked up ("dereferenced") by people and user agents.¹
- 3. Provide useful machine-processable (plus optionally human-readable) information about the thing when its IRI is dereferenced, using standard formats.
- 4. Include links to other, related IRIs in the exposed data to improve discovery of other related information on the Web.

NOTE RDF, serialized as RDF/XML [19], is the most common format for publishing linked data. However, its usage is not mandatory.

NOTE Using HTTP content negotiation [14] it is possible to serve representations in different formats from the same URL.

4.4. OMS Annotation and Documentation

annotation additional information without a logical semantics that is attached to an *element* of an *OMS*

NOTE Formally, an annotation is given as a (subject, predicate, object) triple as defined by SOURCE: W3C/TR REC-rdf-concepts:2004, Section 6. The subject of an annotation is an *element* of an OMS. The predicate is an RDF property defined in an external OMS and describes in what way the annotation object is related to the annotation subject.

NOTE According to note 4.4 it is possible to interpret annotations under an RDF semantics. "Without a logical semantics" in this definition means that annotations to an OMS are not considered sentences of that OMS.

OMS documentation set of all *annotations* to an *OMS*, plus any other documents and explanatory comments generated during the entire OMS building process Note Adapted from [39]

¹I.e., the IRI is treated as a URL (uniform resource locator).

4.5. Structured OMS

basic OMS, **flat OMS** signature equipped with a set of sentences and annotations, which may be used as a building block for a larger *OMS*

NOTE The sentences must use only those non-logical symbols that are present in the signature.

structured OMS *OMS* that results from other (basic and structured) *OMS* by *import*, *union*, *combination*, *renaming* or other structuring operations

focused OMS *OMS* that has a single *signature* and model class (or *logical theory*) over that signature as its semantics

NOTE A focused OMS is either a basic or structured OMS.

NOTE The term "focused OMS" emphasizes the fact that the OMS, while possibly involving many OMS as parts, has a single resulting *logical theory*. This is in contrast to *OMS network*, which do not have such a unique result, but rather comprise a network of OMS and *mappings*. See [36].

flattenable OMS OMS that can be seen, by purely syntactical means, to be logically equivalent to a flat OMS

NOTE More precisely, an OMS is flattenable if and only if it is either a basic OMS or it is an extension, union, translation, module extraction, approximation, filtering, or reference of named OMS involving only flattenable OMS.

elusive OMS OMS that is not flattenable

subOMS *OMS* whose sets of *non-logical symbols* and *sentences* are subsets of those present in a given larger *OMS*

extension *OMS* whose sets of *non-logical symbols* and *sentences* are supersets of those present in a given smaller *OMS*

extension mapping inclusion *mapping* between two OMS where the sets of *non-logical symbols* and *sentences* of the second OMS are supersets of those present in the first OMS NOTE The second OMS is said to extend the first, and is an extension of the first OMS.

consequence-theoretic conservative extension *extension* that does not add new *theorems* (in terms of the unextended *signature*)

NOTE An extension O_2 of an OMS O_1 is a consequence-theoretic conservative extension, if all properties formulated in the signature of O_1 hold for O_1 whenever they hold for O_2 .

model-theoretic conservative extension *extension* that does not lead to a restriction of class of *models* of an *OMS*

NOTE An extension O_2 of an OMS O_1 is a model-theoretic conservative extension, if all properties formulated in the signature of O_1 hold for O_1 whenever they hold for O_2 .

NOTE Any model-theoretic conservative extension is also a consequence-theoretic one.

conservative extension consequence-theoretic or model-theoretic conservative extension

NOTE If used without qualification, the consequence-theoretic version is meant.

monomorphic extension extension whose newly introduced non-logical symbols are interpreted in a way unique up to isomorphism

NOTE An extension O_2 of an OMS O_1 is a monomorphic extension, if each model of O_1 can be expanded to a model of O_2 that is unique up to isomorphism.

NOTE Each monomorphic extension is also a model-theoretic conservative extension but not vice versa.

definitional extension *extension* whose newly introduced *non-logical symbols* are interpreted in a unique way

NOTE An extension O_2 of an OMS O_1 is a definitional extension, if each model of O_1 can be uniquely expanded to a model of O_2 .

NOTE O_2 being a definitional extension of O_1 implies a bijective correspondence between the classes of models of O_2 and O_1 .

NOTE Each definitional extension is also a monomorphic extension but not vice versa.

weak definitional extension *extension* whose newly introduced *non-logical symbols* can be interpreted in at most one way

NOTE An extension O_2 of an OMS O_1 is a weak definitional extension, if each model of O_1 can be expanded to at most one model of O_2 .

NOTE An extension is definitional if and only if it is both weakly definitional and model-theoretically conservative.

implied extension model-theoretic conservative extension that does not introduce new non-logical symbols

NOTE A conservative extension O_2 of an OMS O_1 is an implied extension, if and only if the signature of O_2 is the signature of O_1 . O_2 is an implied extension of O_1 if and only if the model class of O_2 is the model class of O_1 .

NOTE Each implied extension is also a definitional extension but not vice versa.

module subOMS that conservatively extends to the whole OMS

NOTE The conservative extension can be either model-theoretic or consequence-theoretic; without qualification, the consequence-theoretic version is used. ²⁴

Note(24)

 $^{^{24}\}mathrm{Note}$: this is about coverage only. Should we also care about safety?

module extraction activity of obtaining from an *OMS* concrete *modules* to be used for a particular purpose (e.g. to contain a particular sub-*signature* of the original *OMS*)

NOTE Cited and slightly adapted from [39]

NOTE The goal of module extraction is "decomposing an OMS into smaller, more manageable modules with appropriate dependencies" [38]

EXAMPLE Consider an OWL DL ontology about wines, from which we would like to extract a module about white wines. That module would contain the declaration of the non-logical symbol "white wine", all declarations of non-logical symbols related to "white wine", and all sentences about all of these non-logical symbols.

approximant approximation (in the sense of a logically implied theory, possibly after suitable translation) of an OMS in a smaller *signature* or *OMS language*

maximum approximant best possible (in the sense of a maximum set of logical consequences) approximant of an OMS in a smaller signature or OMS language

NOTE Technically, a maximum approximant is a uniform interpolant, see [31].

closed world assumption presumption that what is not known to be true, is false

minimization; **circumscription** way of implementing the *closed world assumption* by restricting the *models* to those that are minimal Note See [33], [29].

4.6. Mappings Between OMS

OMS mapping; linkOMS relationship between two OMS

logical OMS mapping OMS mapping that has a formal, logic-based semantics

NOTE Logical OMS mappings are given as sets of *symbol map items*, which generate *sig-nature morphisms*.

NOTE Some specific kinds of logical OMS mappings will be introduced below.

symbol map item pair of symbols of two OMS, indicating how a symbol from the first OMS is mapped by a signature morphism to a symbol of the second OMS

NOTE A symbol map item is given as $s_1 \mapsto s_2$, where s_1 is a symbol from the *source* OMS and s_2 is a symbol from the *target* source of the OMS mapping.

interpretation; view; refinement *logical OMS mapping* that postulates a specialization relation between two *OMS* along a morphism between their signatures

NOTE An interpretation typically leads to proof obligations, i.e. one has to prove that translations of axioms of the source OMS along the morphism accompanying the interpretation are theorems in the target OMS.

NOTE When an interpretation is given as a set of correspondences, these are given as tuples, where the type of relationship is given by the specific kind of interpretation. 25

Note(25)

equivalence logical OMS mapping ensuring that two OMS share the same definable concepts

NOTE Two OMS are equivalent if they have a common definitional extension. The OMS may be written in different OMS languages.

interface signature signature mediating between an OMS and a module of that OMS in the sense that it contains those non-logical symbols that the sentences of the module and the sentences of the OMS have in common

NOTE Adapted from [13]

module relation *logical OMS mapping* stating that one *OMS* is a *module* of the other one.

import logical OMS mapping between two OMS such that one OMS behaves as if it were included into the other

Note Semantically, an import of O_2 into O_1 is equivalent to the verbatim inclusion of O_2 in place of the import declaration

NOTE The purpose of O_2 importing O_1 is to make non-logical symbols and sentences of O_1 available in O_2 .

NOTE Importing O_1 into O_2 turns O_2 into an extension of O_1 .

NOTE An owl:import in OWL is an import.

renaming assignment of new names to some non-logical symbols of an OMS

NOTE A renaming results in a *logical OMS mapping* between the original and the renamed OMS.

reduction *logical OMS mapping* reducing an *OMS* to a smaller *signature*

alignment flexible *OMS mapping* expressing a collection of semantic relations between entities of the two OMS

NOTE Alignments consist of *correspondences*, each of which may have a confidence value. If all confidence values are 1, the alignment can be given a formal, logic-based semantics.

correspondence relationship between an *non-logical symbol* e_1 from an *OMS* O_1 and an *non-logical symbol* e_2 from an OMS O_2 , or between an *non-logical symbol* e_1 from O_1 and a *term* t_2 formed from *non-logical symbols* from O_2

NOTE A correspondence is given as a quadruple $(e_1,R,\left\{\begin{array}{c}e_2\\t_2\end{array}\right\},c)$, where R denotes the type of relationship that is asserted to hold between the two non-logical symbols/terms, and $0\leq c\leq 1$ is a confidence value. R and c may be omitted: When R is omitted, it is implied from the context as being the equivalence relation, unless another default relation has been explicitly specified; when c is omitted, it defaults to 1.

.

²⁵Note: I don't understand this sentence.

NOTE A confidence value of 1 does not imply logical equivalence (cf. [27] for a worked-out example).

matching algorithmic procedure that generates an *alignment* for two given *OMS* NOTE For both matching and alignment, see [9, 25].

union aggregation of several OMS to a new OMS, without any renaming 26

Note(26)

OMS network; distributed OMS; hyperontology graph with *OMS* as nodes and *OMS mappings* as edges, showing how the OMS are interlinked ²⁷

Note(27)

NOTE The opposite of an OMS network is an *OMS*, which focuses on the specification of a single *logical theory*.

NOTE An OMS network is a diagram of OMS in the sense of category theory, but different from a diagram in the sense of model-driven architecture.

NOTE The links between the nodes of a distributed OMS can be given using interpretations or alignments. Imports between the nodes of a distributed OMS are automatically included in the distributed OMS. By including an interpretation or an alignment in a distributed OMS, the involved nodes are automatically included.

EXAMPLE Consider two ontologies and an *interpretation* between them. In the distributed OMS of the interpretation there are two nodes, one for each ontology, and one edge from the source ontology to the target ontology of the interpretation.

combination aggregation of all the OMS in an *OMS network*, where *non-logical symbols* are shared according to the *OMS mappings* in the OMS network

EXAMPLE Consider an ontology involving a concept Person, and another one involving Human being, and an *alignment* that relates these to concepts. In the combination of the ontologies along the alignment, there is only one concept, representing both Person and Human being.

sharing property of *OMS symbols* being mapped to the same symbol when computing a *combination* of an *OMS network*

NOTE Sharing is always relative to a given OMS network that relates different OMS. That is, two given OMS symbols can share with respect to one OMS network, and not share with respect to some other OMS network.

4.7. Features of OMS Languages

OMS language translation mapping from constructs in the source *OMS language* to their equivalents in the target *OMS language*

NOTE An OMS language translation shall satisfy the property that the result of a translation is a well-formed text in the target language.

²⁶Note: why is this here?

 $^{^{27}\}mathrm{Note}$: Is "hyperontology" a synonym for "OMS network", or rather for "heterogeneous OMS"?

OMS language graph graph of *OMS languages* and *OMS language translations*, typically used in a *heterogeneous environment*

NOTE In an OMS language graph, some of the OMS language translations can be marked to be *default translations*.

default translation specially marked *OMS language translation* or *logic translation* that will be used whenever a translation is needed and no explicit translation is given

heterogeneous environment environment for the expression of homogeneous and *heterogeneous OMS*, comprising a *logic graph*, an *OMS language graph* and a *supports relation* Note. Although in principle, there can be many heterogeneous environments, for ensuring *interoperability*, there will be a global heterogeneous environments (maintained in some registry), with subenvironments for specific purposes. ²⁸

Note(28)

sublanguage syntactically specified subset of a given language, consisting of a subset of its terminal and nonterminal symbols and grammar rules

language aspect set of language constructs of a given language, not necessarily forming a sublanguage

logical language aspect the (unique) *language aspect* of an *OMS language* that enables the expression of *non-logical symbols* and *sentences* in a logic

structuring language aspect the (unique) *language aspect* of an *OMS language* that covers *structured OMS* as well as the relations of *basic OMS* and *structured OMS* to each other, including, but not limited to *imports*, *OMS mappings*, *conservative extensions*, and the handling of prefixes for CURIEs

annotation language aspect the (unique) *language aspect* of an *OMS language* that enables the expression of comments and annotations

profile (syntactic) *sublanguage* of an *OMS language* interpreting according to a particular *logic* that targets specific applications or reasoning methods

EXAMPLE Profiles of OWL 2 include OWL 2 EL, OWL 2 QL, OWL 2 RL, OWL 2 DL, and OWL 2 Full.

NOTE Profiles typically correspond to sublogics.

NOTE Profiles can have different *logics*, even with completely different semantics, e.g. OWL 2 DL versus OWL 2 Full.

NOTE The logic needs to support the language.

²⁸Note: In the semantics, there also is a binary supports relation between OMS languages and serializations.

4.8. OMS Language Serializations

serialization specific syntactic encoding of a given *OMS language*

NOTE Serializations serve as standard formats for exchanging OMS between tools.

EXAMPLE OWL uses the term "serialization"; the following are standard OWL serializations: OWL functional-style syntax, OWL/XML, OWL Manchester syntax, plus any standard serialization of RDF (e.g. RDF/XML, Turtle, ...). However, RDF/XML is the only one tools are required to implement.

EXAMPLE Common Logic uses the term "dialect"; the following are standard Common Logic dialects: Common Logic Interchange Format (CLIF), Conceptual Graph Interchange Format (GCIF), eXtended Common Logic Markup Language (XCL).

document result of serializing an OMS using a given serialization

standoff markup way of providing *annotations* to subjects in external resources, without embedding them into the original resource (here: *OMS*)

4.9. Logic

logic specification of valid reasoning that comprises *signatures*, *sentences*, *models*, and a *satisfaction relation* between *models* and *sentences*

NOTE Most OMS languages have an underlying logic.

EXAMPLE SROIQ(D) is the logic underlying OWL 2 DL.

NOTE See annex A for the organization of the relation between OMS languages and their logics and serializations.

supports relation relation between *OMS languages* and *logics* expressing the *logical language aspect* of the former, namely that the constructs of the former lead to a *logical theory* in the latter

institution metaframework mathematically formalizing the notion of a *logic* Note See clause 11 for a formal definition.

logic translation mapping of a source *logic* into a target *logic* (mapping *signatures*, *sentences* and *models*) that keeps or encodes the logical content of *OMS*

logic reduction mapping of a source *logic* onto a (usually less expressive) target *logic* (mapping *signatures*, *sentences* and *models*) that simply forgets those parts of the logical structure not fitting the target *logic*

sublogic a logic that is a syntactic restriction of another logic, inheriting its semantics

4. Terms and Definitions

logic graph graph of *logics*, *logic translations* and *logic reductions*, typically used in a *heterogeneous environment*

NOTE $\,\,\,$ In a logic graph, some of the logic translations and reductions can be marked to be default translations. 29

Note(29)

Note(30)

homogeneous OMS OMS whose parts are all formulated in one and the same *logic* NOTE Opposite of *heterogeneous OMS*.

NOTE Opposite of homogeneous OMS.

EXAMPLE 30

logic approximation mapping of a source *logic* onto a (usually less expressive) target *logic* that tries to approximate the OMS expressed in the source *logic* with means of the expressivity

of the target logic

NOTE A unique maximal approximation need not exist.

NOTE The target logic typically is a *sublogic* of the source logic.

4.10. Interoperability

interoperability

The capability to communicate, execute programs, or transfer data among various functional units in a manner that requires the user to have little or no knowledge of the unique characteristics of those units. 01.01.40

functional unit

An entity of hardware or software, or both, capable of accomplishing a specified purpose.

... and the following from the FDIS 20944-1 Information technology – Metadata Registries Interoperability and Bindings (MDR-IB) – Part 1: Framework, common vocabulary, and common provisions for conformance

3.21.12.4

data interoperability

interoperability concerning the creation, meaning, computation, use, transfer, and exchange of data

²⁹Note: Hopefully it is OK to subsume the notion of logic reduction under the term "translation" here.

 $^{^{30}\,\}mathrm{N}\,\mathrm{o}\tau\mathrm{e}\colon$ See section I.1.

³¹ NOTE: TODO: possibly define some notion of "interoperability" that is tailored to this OMG Specification. At least we need to be able to speak about overall consistency, alignments, etc.

 $^{^{32}{\}rm N\,o\,te}\colon$ FYI: Definitions in earlier drafts were not quite helpful:

[•] OMS integration := "combination of different OMS into a coherent whole, via alignments"

[•]OMS interoperability := "relation among OMS (via OMS alignments) with the goal of using them jointly in an application scenario"

AENOR commented on the latter: "The definition of this term needs some revision and more precision in the document as for the real criteria that shall be applied to evaluate the degree of interoperability between OMS."

³³NOTE: Frank Farance cited the following from ISO/IEC 2381-1 Information Technology Vocabulary – Part 1: Fundamental Terms:

^{01.01.47}

4. Terms and Definitions

logically interoperable property of *structured OMS*, which may be written in different *OMS languages* ³⁴based on different *logics*, of being usable jointly in a coherent way (via suitable *OMS language translations*), such that the notions of their overall consistency and logical entailment have a precise logical semantics

Note(34)

NOTE TODO Michael: explain the relationship to other notions of interoperability (from existing standards)

^{3.21.12.5}

metadata interoperability

interoperability concerning the creation, meaning, computation, use, transfer, and exchange of descriptive data

 $^{^{34}\}mathrm{N}_{\mathrm{OTE}}\mathrm{:}\,$ TODO: phrase this more precisely, based on the previously introduced terms

5. Symbols

As listed below, these symbols and abbreviations are generally for the main clauses of the OMG Specification. Some annexes may introduce their own symbols and abbreviations which will be grouped together within that annex.

CASL Common Algebraic Specification Language, specified by the Common Frame-

work Initiative

CGIF Conceptual Graph Interchange Format

CL Common Logic

CLIF Common Logic Interchange Format

CORBA Common Object Request Broker Architecture

CURIE Compact URI expression

CWM Common Warehouse Metamodel DDL Distributed description logic

DOL Distributed Ontology, Modeling and Specification Language

DTV Date-Time Vocabulary
EBNF Extended Backus-Naur Form

E- a modular ontology language (closely related to DDL)

connections

F-logic frame logic, an object-oriented ontology language

IDL Interface Definition Language IIOP Internet Inter-ORB Protocol

IRI Internationalized Resource Identifier

MDA Model Driven Architecture
MOF Meta-Object Facility
OCL Object Constraint Language

OWL 2 Web Ontology Language (W3C), version 2: family of knowledge representation

languages for authoring ontologies

OWL 2 DL description logic profile of OWL 2

OWL 2 EL a sub-Boolean profile of OWL 2 (used often e.g. in medical ontologies)

OWL 2 Full the language that is determined by RDF graphs being interpreted using the

OWL 2 RDF-Based Semantics [18]

OWL 2 QL profile of OWL 2 designed to support fast query answering over large amounts

of data

OWL 2 RL fragment of OWL 2 designed to support rule-based reasoning

OWL 2 XML XML-based serialization of the OWL 2 language

P-DL Package-based description logic PIM Platform-independent Model PSM Platform-specific Model

RDF Resource Description Framework, a graph data model

RDFS RDF Schema

RDFa a set of XML attributes for embedding RDF graphs into XML documents

RDF/XML an XML serialization of the RDF data model

5. Symbols

RIF Rule Interchange Format

SBVR Semantics of Business Vocabulary and Business Rules

SMOF MOF Support for Semantic Structures
UML Unified Modeling Language

UML Unified Modeling Language
URI Uniform Resource Identifier
URL Uniform Resource Locator
W3C World Wide Web Consortium
XMI XML Metadata Interchange
XML eXtensible Markup Language

6. Additional Information

6.1. Changes to Adopted OMG Specifications

This specification does not require or request any change to any other OMG specification.

6.2. How to Read this Specification

The initial eight chapters of this specification are *informative* providing a high-level summary of usage scenarios and goals (Chapter 7) and an overview over the design of DOL (Chapter 8).

Chapter 9 defines the abstract syntax of DOL (normative) in Extended Backus-Naur Form (EBNF).

Chapter 10 provides a human friendly text serialization of the abstract syntax of DOL (normative).

Chapter 11 defines the model-theoretic semantics of DOL (normative).

Annex A specifies an RDF vocabulary for describing OMS languages that conform with DOL (normative).

Annex B discusses the conformance of OWL2 with DOL (*normative*). 35 Note(35)

Annex C discusses the conformance of OWL2 with DOL (normative). ³⁶ Note(36)

Annex D discusses the conformance of RDF and RDFS with DOL (*normative*). The conformance is established by defining institutions for RDF and RDFS.

Annex E discusses the conformance of UML class diagrams with DOL (normative). 37 Note(37)

Annex F discusses the conformance of CASL with DOL (normative).³⁸

Note(38)

Annex G provides a core graph of logics and translations, covering those OMS languages whose conformance with DOL is established in the preceding, normative annexes (*normative*).

Annex H extends the graph presented in Annex G by a list of OMS language whose conformance with DOL will be established by a registry. (*informative*).

Annex I provides of DOL texts, which provide examples for all DOL constructs, which are specified in the abstract syntax. (*informative*).

 $^{^{35}\}mathrm{Note}$: Elaborate after the annex has been finished.

 $^{^{36}{\}rm N}_{\rm \,OTE}{:}\,$ Elaborate after the annex has been finished.

 $^{^{37}\,\}mathrm{N}\,\mathrm{o}_{\mathrm{TE}}$: Elaborate after the annex has been finished.

 $^{^{38}{\}rm N}_{\rm \,OTE}{:}\,$ Review this after the annex has been finished.

6. Additional Information

Annex J sketches scenarios that outline how DOL is intended to be applied. For each scenario, we list its status of implementation, the DOL features it makes use of, and provide a brief description. (*informative*).

Annex K (informative).³⁹ Note(39)

Annex L contains the abstract syntax specified as an SMOF compliant meta model. (*informative*).

The bibliography contains M.3 references to the literature that is cited in this document. (*informative*).

6.3. Acknowledgments

6.3.1. Submitting and supporting organizations

The following OMG members are submitting this specification:

- · Fraunhofer FOKUS
- MITRE
- · Thematix Partners LLC

The following organizations are supporting this specification:

- · Otto-von-Guericke University Magdeburg
- · Athan Services

6.3.2. Participants

The following people contributed directly to the development of this specification.

- · Tara Athan, Athan Services
- · Conrad Bock, National Institute of Standards and Technology
- Mihai Codescu, Otto-von-Guericke University Magdeburg
- · Michael Gruninger, University of Toronto
- · Andreas Hoffmann, Fraunhofer FOKUS
- · Maria Keet, University of Cape Town
- · Elisa Kendall, Thematix Partners LLC
- · Oliver Kutz, Otto-von-Guericke University Magdeburg
- · Christoph Lange, University of Bonn
- · Terry Longstreth, Independent Consultant
- Till Mossakowski, Otto-von-Guericke University Magdeburg
- · Fabian Neuhaus, Otto-von-Guericke University Magdeburg
- · Leo Obrst, MITRE

 $^{^{39}\}mathrm{N}_{\mathrm{OTE}}\mathrm{:}\,$ FN: reevaluate after discussion with Till

7. Goals and Usage Scenarios

Often, engineering tasks require the use of several different OMS, which represent knowledge about a given domain or specify a given system from different perspectives or for different purposes. (E.g., a software engineer will typically use different OMS to model different aspects of a software system, including its behavior, its components, and its interactions with other systems.) Further, the OMS are often represented in different OMS languages (e.g., UML class diagrams, OWL, or Common Logic), which may differ in style, expressivity, and different computational properties.

The use of different OMS within the same context leads to several challenges in the design and deployment of OMS, which have been addressed by current research in ontological engineering, formal software specification and formal modeling:

- · How can we support sharability and reusability of OMS within the same domain?
- How can we merge OMS in different domains, particularly in the cases in which the OMS are axiomatized in different logical languages?
- What notions of modularity play a role when only part of an OMS is being shared or reused?
- What are the relationships between versions of an OMS axiomatized in different logical languages?

To illustrate these challenges, in this clause we present a set of usage scenarios that involve the use of more than one OMS. These scenarios are in the areas of ontology design, formal specification, and model-driven development. In spite of their many differences, they all highlight one common theme: the use of multiple OMS leads to interoperability challenges.

The purpose of DOL is to provide a standardized representation language, which allows to represent structured OMS and the relations between OMS as part of OMS networks in a semantically well-defined way. Thus, tools that implement DOL are able to integrate different OMS into a coherent whole. This enables users of DOL to overcome the different kind of interoperability issues that illustrated by the usage scenarios in this clause.

7.1. Use case Onto-1: Interoperability between OWL and FOL ontologies

In order to achieve interoperability, during ontology development it is often necessary to describe concepts in a language more expressive than OWL. Therefore, it is common practice to informally annotate OWL ontologies with FOL axioms (e.g., Keet's mereotopological ontology [Part-Whole], Dolce Lite [Dolce-lite], BFO-OWL). OWL is used because of better tool support, FOL because of greater expressiveness. However, relegating FOL axioms to informal annotations means that these are not available for machine processing. Another example of this problem is the following: For formally representing concept schemes (including taxonomies, thesauri and classification schemes) and provenance information there are the two

W3C standards SKOS (Simple Knowledge Organization System) and PROV, as well as \$^{40}\$ISO and other domain-specific standards for metadata representation. The semantics for the SKOS and PROV languages are largely specified as OWL ontologies; however, as OWL cannot capture the full semantics, the rest is specified using some informal first-order rules. In other words, valid instance models that use SKOS or PROV may be required to satisfy both OWL and FOL axioms. When solving reasoning tasks over either SKOS or PROV ontologies, OWL reasoners are not able to consider the FOL axioms. Hence, the information contained in these axioms is lost.

Note(40)

DOL allows the user to replace such informal annotations by formal axioms in a suitable ontology language. The relation between the OWL ontology and the FOL axioms is that of a heterogeneous import. In the result, both the OWL and the FOL axioms are amenable to, e.g., automated consistency checks and theorem proving. Hence, all available information can be used in the reasoning process.

```
ObjectProperty: isProperPartOf
   Characteristics: Asymmetric
   SubPropertyOf: isPartOf
with translation trans:SROIQtoCL
then
   (if (and (isProperPartOf x y) (isProperPartOf y z)) (isProperPartOf x z))
```

Note that OWL can express transitivity, but not together with asymmetry.

7.2. Use Case Onto-2: Ontology integration by means of a foundational ontology

One major use case for ontologies in industry is to achieve interoperability and data integration. However, if ontologies are developed independently and used within the same domain, the differences between the ontologies may actually impede interoperability. One strategy to avoid this problem is the use of a shared foundational ontology (e.g., DOLCE or BFO), which can be used to harmonize different domain ontologies. One challenge for this approach is that foundational ontologies typically rely on expressive ontology languages (e.g., Common Logic), while domain ontologies may be represented in languages that are optimized for performance (e.g., OWL EL). For this reason, currently the role of the foundational ontology is mainly to provide a conceptual framework that may be reused by the domain ontologies; further, watereddown versions of the foundational ontologies in OWL (like DOLCE-lite or the OWL version of BFO) are used as basis for the development of domain ontologies, be this as is, in an even less expressive version (e.g., a DOLCE-lite in OWL 2 EL), or only a relevant subset thereof (e.g., only the branch of endurants). A sample orchestration of interactions between the foundational and domain ontologies in various languages is depicted in Figure 8.1 below.

DOL provides the framework for integrating different domain ontologies, aligning these to foundational ontologies [Alignment1-2] and combining the aligned ontologies into a coherent integrated ontology – even across different ontology languages. Thus, DOL enables ontology developers to utilize the complete, and most expressive, foundational ontologies for ontology integration and validation purposes.

 $[\]overline{^{40}\mathrm{Note}}$: CL: Did we mean something like "ISO 12345" here, i.e. some specific ISO standard that we reference by number?

7. Goals and Usage Scenarios

The foundational ontology (FO) repository Repository of Ontologies for MULtiple USes (RO-MULUS)¹ contains alignments between a number of foundational ontologies, expressing semantic relations between the aligned entities. We select three such ontologies, containing spatial and temporal concepts: DOLCE², GFO³ and BFO⁴, and present alignments between them using DOL syntax:

```
%prefix(
          gfo: <http://www.onto-med.de/ontologies/>
          dolce: <http://www.loa-cnr.it/ontologies/>
          bfo: <http://www.ifomis.org/bfo/>
logic OWL
alignment DolceLite2BFO :
 dolce:DOLCE-Lite.owl
 bfo:1.1 =
endurant = IndependentContinuant,
physical-endurant = MaterialEntity,
physical-object = Object, perdurant = Occurrent,
process = Process,
                           quality = Quality,
spatio-temporal-region = SpatiotemporalRegion,
temporal-region = TemporalRegion, space-region = SpatialRegion
alignment DolceLite2GFO :
 dolce:DOLCE-Lite.owl to gfo:gfo.owl =
       particular = Individual, endurant = Presential,
       physical-object = Material_object, amount-of-matter = Amount_of_substrate,
       perdurant = Occurrent, quality = Property,
       time-interval = Chronoid, generic-dependent < necessary_for,</pre>
       part < abstract_has_part, part-of < abstract_part_of,</pre>
       proper-part < has_proper_part, proper-part-of < proper_part_of,</pre>
       alignment BF02GF0 :
 bfo:1.1 to gfo:gfo.owl =
       Entity = Entity, Object = Material_object,
       ObjectBoundary = Material_boundary, Role < Role ,
       Occurrent = Occurrent, Process = Process, Quality = Property
                      = Spatial_region, TemporalRegion = Temporal_region
```

We can then combine the ontologies while taking into account the semantic dependencies given by the alignments using DOL combinations:

```
ontology Space =
  combine BF02GF0, DolceLite2GF0, DolceLite2BF0
```

 $^{^{1}\}mathrm{See}\ \mathrm{http://www.thezfiles.co.za/ROMULUS/home.html}$

²See http://www.loa.istc.cnr.it/DOLCE.html

³See http://www.onto-med.de/ontologies/gfo/

⁴See http://www.ifomis.org/bfo/

7.3. Use Case Onto-3: Module extraction from large ontologies

Especially in the biomedical domain, ontologies tend to become very large (e.g., SNOMED CT, FMA) with over 100000 concepts and relationships. Yet, none of these ontologies covers all aspects of a domain, and frequently provide coverage at various levels of specificity, with excessive detail in some areas that may not be required for all usage scenarios. Often, for a given knowledge representation problem in industry, only relevant knowledge from two such large reference ontologies needs to be integrated, so a comprehensive integration would be both unfeasible and unwieldy. Hence, parts (modules) of these ontologies are obtained by selecting the concepts and relationships (roles) relevant for the intended application. An integrated version will then be based on these excerpts from the original ontologies (i.e., modules). For example, the Juvenile Rheumatoid Arthritis ontology JRAO has been created using modules from the NCI thesaurus and GALEN medical ontology. (See 41 Figure 7.1) DOL supports the description of such subsets (modules) of ontologies, as well as their alignment and integration.

Note(41)

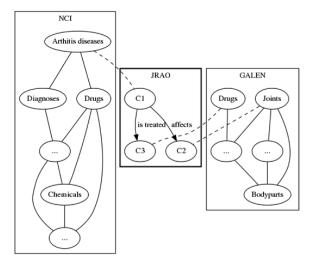


Figure 7.1.: JRAO – Example for Module Extraction

7.4. Use case Onto-4: Interoperability between closed-world data and open-world metadata

Data collection has become easier and much more widespread over the years. This data has to be assigned a meaning somehow, which occurs traditionally in the form of metadata annotations. For instance, consider geographical datasets derived from satellite data and raw sensor

 $^{^{41}\}mathrm{N}\,\mathrm{ote}$: CL: can we please have a vector graphic here?

readings. Current implementations in, e.g., ecological economics[?] require manual annotation of datasets with the information relevant for their processes. While there have been attempts to standardize such information[?], metadata for datasets of simulation results are more difficult to standardize. Moreover, it is resource-consuming to link the data to the metadata, to ensure the metadata itself is of good quality and consistent, and to actually exploit the metadata when querying the data for data analysis.

The data is usually represented in a database or RDF triple store, which work with a closed world assumption on the dataset, and are not expressive enough to incorporate the metadata 'background knowledge', such as the conditions for validity of the physical laws in the model of the object of observation. These metadata require a more expressive language, such as OWL or Common Logic, which operate under an open-world semantics. However, it is unfeasible to translate the whole large dataset into OWL or first-order logic. To 'meet in the middle', it is possible to declare bridge rules (i.e., a mapping layer) that can link the metadata to the data. This approach can be used for intelligent data analysis that combines the data and metadata through querying the system. It enables the analysis of the data on the conceptual layer, instead of users having to learn the SQL/SPARQL query languages and how the data is stored. There are various tools and theories to realize this, which is collectively called Ontology-Based Data Access/Management, see also [OBDA].

The languages for representing the metadata or ontology, for representing the bridge rules or mapping assertions, and for representing the data are different yet they need to be orchestrated and handled smoothly in the system, be this for data analytics for large enterprises, for formulating policies, or in silico biology in the sciences.

DOL provides the framework for expressing such bridge rules in a systematic way, maintaining these, and building tools for them.

7.5. Use Case Onto-5: Verification of rules translating Dublin Core into PROV

The Dublin Core Metadata terms, which have been formalized as an RDF Schema vocabulary. developed initially by the digital library community, are less comprehensive but more widely used than PROV (cf. Use Case Onto-1). The rules for translating Dublin Core to the OWL subset of PROV (and, with restrictions, vice versa) are not known to yield valid instances of the PROV data model, i.e. they are not known to yield OWL ontologies consistent with respect to the OWL axioms that capture part of the PROV data model. This may disrupt systems that would like to reason about the provenance of an entity, and thus the assessment of the entity's quality, reliability or trustworthiness. The Dublin Core to PROV ontology translation⁵ is expressed partly by a symbol mapping and partly by FOL rules. These FOL rules are implemented by CONSTRUCT patterns in the SPARQL RDF query language.⁶ SPARQL has a formal specification of the evaluation semantics of its algebraic expressions, which is different from the model-theoretic semantics of the OWL and RDFS languages; nevertheless SPARQL CONSTRUCT is a popular and immediately executable syntax for expressing translation rules between ontologies in RDF-based languages in a subset of FOL. DOL not only supports the reuse of the existing Dublin Core RDFS and PROV OWL ontologies as modules of a distributed ontology (= OMS network), but it is also able to support the description of the FOL translation

⁵http://www.w3.org/TR/2013/NOTE-prov-dc-20130430/

 $^{^6\}mathrm{E.g.}$, http://www.w3.org/TR/2013/NOTE-prov-dc-20130430/#dct-creator

rules in a sufficiently expressive ontology language, e.g. Common Logic, and thus enable formal verification of the translation from Dublin Core to PROV.

7.6. Use case Spec-1: Specification Refinements

Especially in safety-critical areas such as medical systems, the automotive industry, avionics and the aerospace industry, but also for microprocessor design, often a formal software and hardware development process is used in order to ensure the correct functioning of systems. Typically, a requirement specification is refined into a design specification and then an implementation, often involving several intermediate steps (see, e.g. the V-model [V-model], although this does not require formal specification). There are numerous specification formalisms in use, including the OMG's SysML language; moreover, often during development, the formalism needs to be changed (e.g. from a specification to a programming language, or from a temporal logic to a state machine). For each of these formalisms, notions of refinement have been defined and implemented. However, the lack of a standardized, logically sound language and methodology for such refinement hinders interoperability among different development efforts and the reuse of refinements. DOL provides the capability to represent refinement that is equally applicable to all DOL-conforming logical languages, and that covers at least the most relevant of the industrial use cases of specification refinement.

7.7. Use case Spec-2: Modularity of Specifications

In the context of use case Spec-1, often specifications become so large that it is necessary to structure them in a modular way, both for human readability, maintainability, and for more efficient tool support. The lack of a standard for such modular structuring hinders interoperability among different development efforts and the reuse of specifications. DOL provides a notion of structured modular specification that is equally applicable to all DOL-conforming logical languages.

```
spec Monoid =
    sort Elem
                   Elem:
     ops e:
           _ * __: Elem * Elem -> Elem, assoc, unit e
end
spec CommutativeMonoid =
    Monoid
     op __ * __: Elem * Elem -> Elem, comm
end
spec Group =
    Monoid
then
     forall x: Elem
     . exists x': Elem . x' * x = e %(inv_Group)%
end
spec AbelianGroup =
     Group
```

7. Goals and Usage Scenarios

7.8. Use case Model-1: Coherent semantics for multi-language models

Note(42)

Often a single problem area within a given domain must be described using several formalisms, due to user community requirements, expressiveness, tool support and usage, and so forth. A challenge is that typically the different formalizations are written by different people using different logics, and, thus, their overall consistency is hard to maintain. The need for the use of multiple ontology languages, even within the OMG community, is also reflected by the OMG Ontology Definition Metamodel (ODM), which provides a number of syntactic transformations between such languages. One example is the OMG Date-Time Vocabulary (DTV). DTV has been formulated in different languages, each of which addresses different audiences:

- · SBVR: business users
- · UML (class diagrams and OCL): software implementers
- · OWL: ontology developers and users
- · Common Logic: (foundational) ontology developers and users

With DOL, one can, e.g.,

- formally relate the different formalizations used for DTV, relate the different formalizations using translations,
- · check consistency across the different formalizations (using suitable tools),
- · extract sub-modules covering specific aspects, and
- specify the OWL version to be an approximation of the Common Logic version (using a heterogeneous interpretation of OMS).

Note that the last point does not specify what information is lost in the approximation. Indeed, DOL provides the means to specify requirements on the approximation, e.g., that it maximally preserves the information.

 $^{^{42}\}mathrm{N}\,\mathrm{o}_{\mathrm{TE}}:$ Isn't this one about ontologies,too?

7.9. Use case Model-2: Consistency among UML diagrams of different types

A typical UML model involves diagrams of different types. Such UML models may have intrinsic errors because diagrams of different types may specify conflicting requirements. Typical questions that arise in this context are, e.g.,

- · whether the multiplicities in a class diagram are consistent with each other
- wether the attributes and operations in a state machine are available in a class diagram
- whether the sequential composition of actions in an interaction diagram is justified by an accompanying OCL specification,
- · whether cooperating state machines comply with pre-/post-conditions and invariants
- if the behavior prescribed in an interaction diagram is realizable by several state machines cooperating according to a composite structure diagram.

Such questions are currently hard to answer in a systematic manner. One method to answer these questions and find such errors is a check for semantic consistency. Under some restrictions, the proof of semantic consistency can be (at least partially) performed using model-checking tools like Hugo/RT [?]. Once a formal semantics for the different diagram types has been chosen (see, e.g. [?]), it is possible to use DOL to specify in which sense the diagrams need to be consistent, and check this by suitable tools.

7.10. Use case Model-3: Refinements between UML diagrams of different types, and their reuse

A problem is a lack of reusability of refinements: Consider a controller for an elevator, which is specified with a UML protocol state machine, enriched with UML sequence diagrams and OCL constraints. Assume further that this model is not directly implemented, but first refined to a UML behavior state machine (which then can be automatically or semi-automatically transformed into some implementation using standard UML tools). However, there is no standardized language to express, document and maintain the refinement relation itself (UML only allows very simple refinements, namely between state machines). This hinders both the reuse of such refinements in different contexts, as well as the interoperability of tools proving such refinements to be correct. DOL addresses these problems by providing a standardized notation with formal semantics for such refinements. Refinements expressed in this language could, e.g., be parameterized and reused in different contexts.

7.11. Conclusion

In the next sections, we discuss the metalanguage DOL, its features that enable the support of a variety of formalisms, with syntax, well-defined semantics and model theory. DOL distills best practices of modularity and metarelations (such as refinement and alignment) across the three areas of ontology design, formal specification, and model-driven development. It provides the ability to specify the basis for formal interoperability even among heterogeneous OMS and OMS networks. DOL enables the solutions of the problems described in the use cases above. It also

7. Goals and Usage Scenarios

enables the development of OMS libraries, tools and workflows that allow a better exchange and reuse of OMS. Eventually, this will also lead to better, easier developed and maintained systems based on these OMS.

8. Design Overview

This clause is informative. Its purpose is to briefly describe the overall guiding principles and constraints of DOL's syntax and semantics.

We give an overview of the most important and innovative language constructs of DOL. Details can be found in clause 9.

8.1. DOL in a nutshell

As the usage scenarios in clause 7 illustrate, the use of multiple OMS may lead to lack of interoperability. The goal of DOL is to enable users to overcome these interoperability issues by providing a language, which allows to represent structured OMS and the relations between OMS as part of OMS networks in a semantically well-defined way. One particular challenge that needs to be addressed is that OMS are written in a wide variety of OMS languages, which differ in style, expressivity and logical properties. We face this diversity not by proposing a "universal" language that is intended to subsume all the others, but by accepting this pluralism in OMS languages and by formulating means (on a sound and formal semantic basis) to compare and integrate OMS written in different formalisms. Thus, DOL is not 'yet-another-modeling language', but a meta-language that is used on top of existing OMS languages.

The major functions of DOL are the following:

- DOL allows the use of OMS in other OMS languages (e.g., UML class diagrams, CASLE, OWL, Common Logic) without requiring any changes. These are called basic OMS.
- DOL allows to define new, more complex OMS based on existing OMS. These OMS are called *structured OMS*. DOL provides a number of operations for this purpose; e.g., it is possible to define a structured OMS C as the union of an OWL ontologies A and a Common Logic ontology B.
- DOL allows to define connections between two OMS by using OMS mappings. DOL provides a variety of mappings; e.g., one can align terminology between different OMS or specify that some OMS is an extension of another. A set of OMS and OMS mappings may form together an OMS network.
- Basic OMS inherit their semantics from the underlying OMS languages. Structured OMS, OMS mappings, and OMS networks have a declarative model-theoretic semantics, which is defined in clause 11.

The syntax of DOL roughly follows these three functions; basic OMS, structured OMS, OMS mappings, and OMS networks are the most important syntactic categories of DOL. They (together with together with queries and importation) form the items in a *DOL library*.

8.2. Features of DOL

DOL is a language enabling OMS interoperability. DOL is

free DOL is freely available for unrestricted use.

- **generally applicable** DOL is neither be restricted to OMS in a specific domain, nor to foundational OMS, nor to OMS represented in a specific OMS language, nor to OMS stored in any specific repositories.
- **open** DOL supports mapping, integrating, and annotating OMS across arbitrary internet locations. It makes use of existing open standards wherever suitable. The criteria for extending DOL (see next item) are transparent and explicit.
- **extensible** DOL provides a framework into which any existing, and, desirably, any future OMS language can be plugged.

DOL is applicable to any OMS language that has a formal, logic-based semantics or a semantics defined by translation to another OMS language with such a formal semantics. The annotation framework of DOL is additionally applicable to the non-logical constructs of such languages. This OMG Specification specifies formal criteria for establishing the conformance of an OMS language with DOL. The annex establishes the conformance of a number of relevant OMS languages with DOL; a registry shall offer the possibility to add further (also non-standardized) languages.

DOL provides syntactic constructs for structuring OMS regardless of the logic their sentences are formalized in. Since DOL is a meta-language, it *inherits* the logical language aspects of conforming OMS languages. It is possible to literally include sentences expressed in such OMS languages in a DOL OMS.

DOL provides an initial vocabulary for expressing relations in correspondences (as part of alignments between OMS). Additionally, it provides a means of reusing relation types defined externally of this OMG Specification. DOL does not provide an annotation vocabulary, i.e. it neither provides annotation properties nor datatypes to be used with literal annotation objects.

8.3. OMS languages

OMS languages are declarative languages for making ontological distinctions formally precise, for modeling a domain in an unambiguous way, or for expressing algebraic specifications of software. OMS languages are distinguished by the following features:

- **Logic** Most commonly, OMS languages are based on a description logic or some other subset of first-order logic, but in some cases, also higher-order, modal, paraconsistent and other logics are used.
- **Modularity** A means of structuring an OMS into reusable parts, reusing parts of other OMS, mapping imported symbols to those in the importing OMS, and asserting additional properties about imported symbols.
- **Annotation** A means of attaching human-readable descriptions to OMS symbols, addressing knowledge engineers and service developers, but also end users of OMS-based services. 43

Note(43)

Whereas the first feature determines the expressivity of the language and the possibilities for automated reasoning (decidability, tractability, etc.), the latter two intend to facilitate OMS engineering as well as the engineering of OMS-based software.

 $^{^{43}\}mathrm{Note}$: TODO Christoph: reformulate. DOL enables the use of annotations

Acknowledging the wide tool support that conforming established languages such as OWL, Common Logic, MOF, or CASL⁴⁴ enjoy, existing OMS in these languages remain as they are within the DOL framework. DOL enhances their modularity and annotation facilities to a superset of the modularity and annotation facilities they provide themselves. DOL's modularity and annotation constructs can either be embedded into existing OMS as non-disruptive annotations, or they can be provided as standoff markup, pointing to the OMS they talk about; DOL specifies a syntax and semantics for both variants. DOL's modularity constructs are semantically well-founded within a library of formal relationships between the logics underlying the different supported OMS languages.⁴⁵

Note(44)

Note(45)

8.4. Semantic foundations of DOL

A large variety of OMS languages in use can be captured at an abstract level using the concept of *institutions* [?]. This allows us to develop results independently of the particularities of a logical system and to use the notions of institution and logical language interchangeably. The main idea is to collect the non-logical symbols of the language in signatures and to assign to each signature the set of sentences that can be formed with its symbols. For each signature, we provide means for extracting the symbols it consists of, together with their kind.

Institutions also provide a model theory, which introduces semantics for the language and gives a satisfaction relation between the models and the sentences of a signature.

It is also possible to complement an institution with a proof theory, introducing a derivability relation between sentences, formalized as an *entailment system* [?]. In particular, this can be done for all logics that have so far been in use in DOL.

Since institutions allow to abstract from the differences between the different OMS languages, the semantics of basic OMS is presented in a uniform way. The semantics of structured OMS, OMS mappings, OMS networks, and other DOL expressions is defined as model-theoretic constructions on top of institutions.

8.5. DOL enables expression of logically heterogeneous OMS and literal reuse of existing OMS.

DOL is a mechanism for expressing logically heterogeneous OMS. It can be used to combine sentences and structured OMS expressed in different conforming OMS languages and logics into single documents or modules. With DOL, sentences or structured OMS of previously existing OMS in conforming languages can be reused by literally including them into a DOL OMS. A minimum of wrapping constructs and other annotations (e.g., for identifying the language of a sentence) are provided. ⁴⁶ See the abstract syntax category OMS in clause 9.

Note(46)

 $[\]overline{^{44}\mathrm{N}_{\mathrm{OTE:}}}$ review language list when annexes are finished

 $^{^{45}\}mathrm{N}_{\mathrm{OTE}}$: Till, is this standoff markup remark up to date?

⁴⁶ NOTE: TODO: Figure out what this feedback item from Michael Grüninger (?) means: say that there should be a syntax for relationships btw. OMS as well as a syntax for heterogeneous OMS. (If you write down an OMS, it might involve constructs that only exist in OWL)

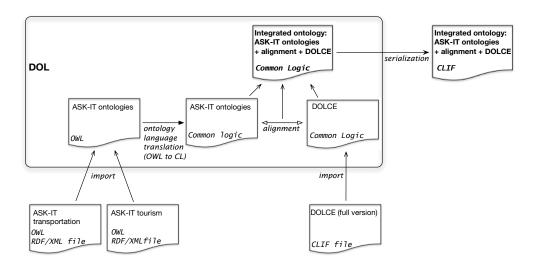


Figure 8.1.: Mapping between two OMS formulated in different OMS languages

8.6. DOL includes provisions for expressing mappings between OMS.

DOL provides a syntax for expressing mappings between OMS – logical OMS Mappings as well as alignments. One use case illustrating both is sketched in Figure 8.1. This OMG Specification defines a set of logical OMS mapping types and a set of non-logical OMS mapping types.

Logical OMS mappings supported by DOL include:

- imports (particularly including imports that lead to conservative extensions), see the abstract syntax categories <code>OMSRef</code> and <code>ExtensionOMS</code> in clause 9.
- interpretations (both between OMS and OMS networks), see the abstract syntax category IntprDefn in clause 9.
- mappings between OMS and their modules, see the abstract syntax category ModuleRelDefn in clause 9.

DOL allows such links to express signature translations in such OMS mappings; see the abstract syntax category SymbolMapItems in clause 9.

DOL need not be able to fully represent logical translations but is capable of referring to them.

 $\operatorname{Note}(47)$

DOL can also be used to combine or merge OMS along such OMS mappings, see the rule for combination for the abstract syntax category OMS in clause 9.

 $^{^{47}\}mathrm{No{}\scriptscriptstyle TE:}$ Q-AUT: We had this comment here; what does it mean? "DOL only maps symbols to expressions"

8.7. DOL enables the representation of OMS and OMS mappings at different levels of detail

OMS and OMS mappings expressed in DOL can be based on a number of implicit assumptions about which OMS language translation or which ontology matcher has been employed. Depending on the OMS engineering workflow or application setting, it can be useful to keep these assumptions implicit or to make them explicit. DOL allows such assumptions to remain implicit, if desired. However, it also enables the user to capture these assumptions explicitly as annotations to the OMS. This OMG Specification specifies a translation that expands any DOL OMS with implicit assumptions into its explicit counterpart. To Do: Terry: (Is this true? if so, rewrite). Perhaps: This OMS Specification provides a means to specify a translation to expand any DOL OMS with implicit assumptions into an explicit counterpart. (is such a translation counterpart necessarily unique, either syntactically or semantically? If a semantically preserving syntax change occurs to the original, will the counterpart change?)

ToDo

The following list covers the possible cases where DOL provides a choice between representing information implicitly or explicitly:

default OMS language translations A heterogeneous OMS can import several OMS expressed in different conforming logics, for which suitable translations have been defined in the logic graph provided in annex G or in an extension to it that has been provided when establishing the conformance of some other logic with DOL. Determining the semantics of the heterogeneous OMS requires a translation into a common target language to be applied (cf. clause 11). This translation is determined via a lookup in the transitive closure of the logic graph. Depending on the reasoners available in the given application setting, it can, however, be necessary to employ a different translation. Authors can express which one to employ. In a multi-step translation, it is possible to implicitly apply as many default translations as possible, and to concentrate on making explicit only those translations that deviate from the default. 48

Note(48)

49

Note(49)

8.8. DOL provides a mechanism for rich annotation and documentation of OMS.

⁵⁰ DOL supports annotations in the full generality specified in clause 4.4. The DOL serializations further support the fine-grained embedding of annotations into OMS.

Note(50)

The DOL serializations also supports the annotation of existing OMS via non-intrusive standoff markup, which points to the annotation subjects from external documentation files or from special embedded comments, extending the comment syntax of the respective OMS language;

 $^{^{48}\}mathrm{Note}$: Q-AUT: Will this situation be the same for default approximations, or to we need to add an extra item to the list?

 $^{^{49}{\}rm N\,o\,{\tiny TE}}:\,$ TODO: ask Michael Grüninger for his mereology example in CL

⁵⁰ Note: Q-ALL: I think that now that we have agreed on dumping the RDF and XML serializations of DOL, this requirement can no longer be satisfied. Or maybe it can be satisfied in a trivial way (nonetheless requiring this section to be shortened): DOL provides the mechanism for identifying anything of relevance in a library, it will do so by IRIs, and with RDF there is an established mechanism for annotating things identified by IRIs. Still I believe this requirement is an important selling point.

8. Design Overview

for XML serializations of OMS languages, RDFa extensions are specified, so that DOL RDF can be embedded. $^{\rm 51}$

Note(51)

A list of RDF vocabularies for annotating OMS is recommended as an annex to this OMG Specification.

 $^{^{51}\}mathrm{N}_{\mathrm{OTE}}:$ where is this specified in detail?

9.1. Abstract syntax categories

DOL provides abstract syntax categories for

- libraries (items in libraries are: OMS definitions, OMS mapping definitions, queries, and qualifications choosing the logic, OMS language and/or serialization)
- OMS (which can be basic OMS in some OMS language, or unions, translations, minimizations, combinations, approximations of OMS, among others)
- OMS mappings
- · queries
- · identifiers
- · annotations

Additionally, the categories of the abstract syntaxes of any conforming OMS languages (cf. clause 2.1) are also DOL abstract syntax categories.

The following subclauses, one per abstract syntax category, specify the abstract syntax of DOL in EBNF. Note that we deviate from the EBNF specification in ISO/IEC 14977:1996 in favor of a more modern and concise EBNF syntax.¹

9.2. Libraries

A library (Library) consists of a collection of (named) OMS and mappings between these. More specifically, a library consists of a name, followed by a list of LibraryItems. A LibraryItem is either a definition of an OMS (OMSDefn), a definition of a library (LibraryDefn), a mapping between OMS (MappingDefn), a definition related to queries (QueryRelatedDefn) or a Qualification selecting a specific OMS language, logic and/or syntax that is used to interpret the subsequent LibraryItems. Alternatively, a library can also be the verbatim inclusion of an OMS written in an OMS language that conforms with DOL (OMSInConformingLanguage; cf. 2.1).

¹More precisely, ISO/IEC 14977:1996 requires commas between the (non-)terminals of a right-hand side, which we omit for the sake of better readability. Also, we replace the separator = between left and right hand-side of a rule with ::=, and use the notation N+ of one or more repetitions of N.

```
| NetworkDefn
                     | MappingDefn
                     | QueryRelatedDefn
                     | Qualification
LibImport
                  ::= lib-import LibraryName
Qualification
                  ::= LanguageQual | LogicQual | SyntaxQual
LanguageQual
                  ::= lang-select LanguageRef
LogicQual
                  ::= logic-select LogicRef
                  ::= syntax-select SyntaxRef
SyntaxQual
                  ::= IRI
LibraryName
```

At the beginning of a library, one can declare a PrefixMap for abbreviating long IRIs; see clause 9.6 for details.

Note(52)

Inside a library, one can defined OMS networks (NetworkDefn). A NetworkDefn names an OMS network consisting of OMS and OMS mappings. OMS networks may build on previously-defined OMS networks, and they can be used in combinations.

9.3. Focused OMS

An OMS (OMS) can be one of the following:

- a basic OMS Basicoms written inline, in a conforming serialization of a conforming OMS language (which is defined outside this standard)²,
- · a translation of an OMS into a different signature or OMS language,
- a reduction of an OMS to a smaller signature and/or less expressive logic (that is, some non-logical symbols are hidden, but the semantic effect of sentences involving these is kept),
- · a module extracted from an OMS, using a restriction signature,

 $^{^{52}\}mathrm{N}_{\mathrm{OTE}}$: FYI: Things changed from HetCASL:

[•] logic-select now mandatory (no default logic) and tree-scoped MC: what does this mean? To make Hets-lib conform with this, we should have .het files equivalent to .dol files with logic selected to be CASL

[•] download-items (encourage linked data best practices instead)

[•] item-name-map (to be replaced by namespaces??)

[•] lib-version (to be replaced by metadata annotations, e.g. OMV)

[•] indirect-mapping (will always use full IRIs, and abbreviate them by syntactic namespaces)

²In this place, any OMS in a conforming serialization of a conforming OMS language is permitted. However, DOL's module sublanguage should be given preference over the module sublanguage of the respective conforming OMS language; e.g. DOL's extension construct should be preferred over OWL's import construct.

- an approximation of an OMS, in a subsignature or sublogic, with the effect that sentences not expressible in the subsignature resp. sublogic are replaced with a suitable approximation,
- a filtering of an OMS, with the effect that some signature symbols and axioms are removed from the OMS,
- · a union of several OMS.
- an extension of an OMS with a basic or a minimizable OMS, optionally named and/or marked as conservative, monomorphic, definitional or implied,
- · a reference to an OMS existing on the Web,
- an OMS qualified with the OMS language that is used to express it,
- a combination of OMS network (technically, this is a colimit, see [43]),³
- a minimization of an OMS, forcing the subsequently declared non-logical symbols to be interpreted in a minimal way, while the non-logical symbols declared so far are fixed (alternatively, the non-logical symbols to be minimized and to be varied can be explicitly declared). Variants are maximization, freeness (minimizing also data sets and equalities on these), and cofreeness (maximizing also data sets and equalities on these),
- the application of a substitution to a sentence. 53

Note(53)

```
::= OMSInConformingLanguage
BasicOMS
                  ::= BasicOMS | oms-ref OMSRef [ImportName]
MinimizableOMS
ExtendingOMS
                  ::= MinimizableOMS | minimize MinimizableOMS
                  ::= ExtendingOMS
                    | minimize-symbols OMS Minimization
                    | translation OMS Translation
                    | reduction OMS Reduction
                    | module-extract OMS Extraction
                    | approximation OMS Approximation
                    | filtering OMS Filtering
                    | union OMS [ConsStrength] OMS
                    | extension OMS ExtensionOMS
                    | qual-oms Qualification* OMS
                    | bridge OMS Translation* ExtendingOMS
                    | combination Network
                    | application SubstName Sentence
Minimization
                 ::= MinType CircMin CircVars
MinType
                 ::= minimize | maximize | free | cofree
CircMin
                  ::= Symbol Symbol*
CircVars
                 ::= Symbol*
Translation ::= renaming LogicTranslation* [SymbolMapItems]
LogicTranslation ::= logic-translation OMSLangTrans
Reduction
                  ::= hidden LogicReduction* [SymbolItems]
                   | revealed SymbolItems
                  ::= logic-reduction OMSLangTrans
LogicReduction
```

 $^{^3}$ A combination of OMS also takes all mappings into these OMS into consideration—unless these are explicitly excluded.

 $^{^{53}\}mathrm{N}_{\mathrm{OTE}}$: @Till: why are the bridges not in this list?

```
::= symbol-items (Symbol Symbol*)
SymbolItems
SymbolMapItems
                 ::= symbol-map-items (SymbolOrMap SymbolOrMap*)
Extraction
                 ::= extraction [QualInterfaceSignature]
Approximation
                 ::= approximation [QualInterfaceSignature] [LogicRef]
Filtering
                 ::= select BasicOMS | reject BasicOMS
ExtensionOMS
                 ::= [ExtConsStrength] [ExtensionName] ExtendingOMS
ConsStrength
                 ::= Conservative
                   | monomorphic
                   | weak-definitional
                   | definitional
ExtConsStrength ::= ConsStrength | implied
                ::= consequence-conservative | model-conservative
Conservative
QualInterfaceSignature ::= keep-signature InterfaceSignature
                   | remove-signature InterfaceSignature
InterfaceSignature ::= SymbolItems
ImportName ::= IRI
                 ::= IRI
ExtensionName
```

An OMS definition OMSDefn names an OMS.

It can be optionally marked as consistent, monomorphic or having a unique model using <code>ConsStrength.4</code>. An <code>SymbolItems</code>, used in an OMS <code>Reduction</code>, is a list of non-logical symbols that are to be hidden. A <code>LogicReduction</code> denotes a logic reduction to a less expressive OMS language. A <code>SymbolMapItems</code>, used in OMS <code>Translations</code>, maps symbols to symbols⁵⁴, or a logic translation. An OMS language translation <code>OMSLangTrans</code> can be either specified by its name, or be inferred as the default translation between to a given target (the source will be inferred as the OMS language of the current OMS).

Note(54)

```
OMSDefn
             ::= oms-defn OMSName [ConsStrength] OMS
Symbol
             ::= IRI
SymbolMap
            ::= symbol-map Symbol Symbol
SymbolOrMap ::= Symbol | SymbolMap
            ::= <an expression specific to a basic OMS language>
Term
          ::= <an expression specific to a basic OMS language>
Sentence
            ::= IRI
OMSName
            ::= IRI
OMSRef
ExtensionRef ::= IRI
LoLaRef ::= LanguageRef | LogicRef
LanguageRef ::= IRI
LogicRef
          ::= IRI
SyntaxRef
           ::= IRI
```

⁴More precisely, 'consequence-conservative' here requires the OMS to have a non-trivial set of logical consequences, while 'model-conservative' requires its satisfiability. 'definitional' expresses the unique model property; this may be interesting for OMS (e.g. returned by model finders) that are used to describe single models.

⁵⁴Note: FYI: On 2012-07-18 we decided not to specify lambda-style symbol-to-term mappings for now. Would be convenient, but specifying its semantics in an OMS language independent way would require additional institution infrastructure – and the same effect can be achieved by auxiliary definitional extensions, cf. Colore (so promote this, informatively, as a "best practice"?) TM: Alternatively, we could use a recent notion of institutional monad. This builds an extended signature with all terms. Then one can use ordinary signature morphisms into such extended signatures.

9.4. OMS Mappings

A OMS mapping provides a connection between two OMS. A OMS mapping definition is the definition of either a named interpretation (IntprDefn, Entailment or EquivDefn), a named declaration of the relation between a module of an OMS and the whole OMS (ModuleRelDefn), or a named alignment (AlignDefn).

The SymbolMapItems in an interpretation always must lead to a signature morphism; a proof obligation expressing that the (translated) source OMS logically follows from the target OMS is generated. An entailment is a variant where all symbols are mapped identically, while an equivalence states that the model classes of two OMS are in bijective correspondence.

Interpretations, entailments and equivalences between OMS networks are also possible. An interpretation between OMS networks has to specify both a mapping between the nodes of the OMS network, as well as, for each node, a symbol map from the OMS of that node to the target OMS to which it is mapped.

In contrast to this functional style of mapping symbols, an alignment provides a relational connection between two OMS, using a set of Correspondences. Each correspondence may relate some OMS non-logical symbol to another one (possibly given by a term) with an optional confidence value. Moreover, the relation between the two non-logical symbols can be explicitly specified (like being equal, or only being subsumed) in a similar way to the Alignment API [?]. The relations that can be used in a correspondence are equivalence, disjointness, subsumption, membership (the last two with a variant for each direction) or a user-defined relation that is stored in a registry and must be prefixed with purl.net/DOL. A default correspondence can be used; it is applied to all pairs of non-logical symbols with the same local names. The default relation in a correspondence is equivalence, unless a different relation is specified in a surrounding 'CorrespondenceBlock'. Using an AlignCard, left and right injectivity and totality of the alignment can be specified (the default is left-injective, right-injective, left-total and right-total). With AlignSem, different styles of networks of aligned ontologies (to be interpreted in a logic-specific way) of alignments can be specified (whether a single domain is assumed, all domains are embedded into a global domain, or whether several local domains are linked ("contextualized") by relations).

A ModuleRelDefn declares that a certain OMS actually is a module of some other OMS with respect to the InterfaceSignature.

```
::= IntprDefn
MappingDefn
                     | Entailment
                     | EquivDefn
                     | ModuleRelDefn
                     | AlignDefn
IntprDefn
                   ::= intpr-defn IntprName [Conservative] IntprType
                                   [SymbolMapItems]
                     | refinement IntprName Refinement
IntprName
                   ::= IRI
IntprType
                   ::= intpr-type OMS OMS
Refinement
                   ::= ref-oms OMS
                     | ref-network Network
```

| ref-composition Refinement Refinement | simple-oms-ref OMS RefMap Refinement | simple-network-ref Network RefMap Refinement RefMap ::= refmap-oms [LogicTranslation] [SymbolMapItems] | refmap-network NodeMap* NodeMap ::= node-map OMSName OMSName LogicTranslation* Entailment ::= entailment EntailmentName EntailmentType ::= oms-oms-entailment OMS OMS EntailmentType | network-oms-entailment Network OMS | network-network-entailment Network Network EntailmentName ::= IRI EquivDefn ::= equiv-defn EquivName EquivType EquivName ::= IRI EquivType ::= oms-equiv OMS OMS OMS | network-equiv Network Network ModuleRelDefn ::= module-defn ModuleName [Conservative] InterfaceSignature ModuleName ::= IRI ModuleType ::= module-type OMS OMS ::= align-defn AlignName [AlignCard] AlignType AlignDefn Correspondence*5 ::= IRI AlignName AlignCards ::= AlignCardForward AlignCardBackward AlignCardForward ::= align-card-forward AlignCard
AlignCardBackward ::= align-card-backward AlignCard ::= injective-and-total AlignCard | injective | total | neither-injective-nor-total AlignType ::= align-type OMS OMS ::= single-domain AlignSem | global-domain | contextualized-domain Correspondence ::= CorrespondenceBlock | SingleCorrespondence | default-correspondence CorrespondenceBlock ::= correspondence-block [RelationRef] Correspondence Correspondence* SingleCorrespondence ::= correspondence SymbolRef [RelationRef] TermOrSymbolRef [CorrespondenceID] CorrespondenceID ::= IRI SymbolRef ::= IRI TermOrSymbolRef ::= Term | SymbolRef

::= subsumes

RelationRef

⁵Note that this grammar uses "type" as in "the type of a function", whereas the Alignment API uses "type" for the totality/injectivity of the relation/function. For the latter, this grammar uses "cardinality".

```
| is-subsumed
| equivalent
| incompatible
| has-instance
| instance-of
| default-relation
| IRI
Confidence ::= Double
```

A symbol map in an interpretation is **required** to cover all non-logical symbols of the source OMS; the semantics specification in clause 11 makes this assumption⁶. Applications **shall** implicitly map those non-logical symbols of the source OMS, for which an explicit mapping is not given, to non-logical symbols of the same (local) name in the target OMS, wherever this is uniquely defined – in detail:

```
Require: O_s, O_t are OMS
Require: M \subseteq \Sigma(O_s) \times \Sigma(O_t) maps non-logical symbols (i.e. elements of the signature) of O_s
  to non-logical symbols of O_t
  for all e_s \in \Sigma(O_s) not covered by M do
     n_s \leftarrow \text{localname}(e_s)
     N_t \leftarrow \{ \text{localname}(e) | e \in \Sigma(O_t) \}
     if N_t = \{e_t\} then {i.e. if there is a unique target}
        M \leftarrow M \cup \{(e_s, e_t)\}
     end if
  end for
Ensure: M completely covers \Sigma(O_s)
  The local name of a non-logical symbol is determined as follows<sup>7</sup>:
Require: e is a non-logical symbol (identified by an IRI; cf. clause 9.6)
  if e has a fragment f then {production ifragment in IETF/RFC 3987:2005}
     return f
  else
     n \leftarrow the longest suffix of e that matches the Nmtoken production of XML W3C/TR REC-
     xml:2008
     return n
  end if
```

9.5. Queries

Queries are a means to extract information from an OMS. DOL' QueryDefns cover "select"-type queries that deliver an answer substitution for the query variables. (Answer) substitutions

⁶Mapping a non-logical symbol twice is an error. Mapping two source non-logical symbols to the same target non-logical symbol is legal, this then is a non-injective OMS mapping.

⁷In practice, this can often have the effect of undoing an IRI abbreviation mechanism that was used when writing the respective OMS (cf. clause 9.6). In general, however, functions that turn abbreviations into IRIs are not invertible. For this reason, the implicit mapping of non-logical symbols is specified independently from IRI abbreviation mechanisms possibly employed in the OMS.

can be stored separately, using a SubstDefn. A ResultDefn expresses that certain answer substitutions are the result of a query. Optioally, a result can be expressed to be complete, meaning that it comprises all answer substitutions to the query.

9.6. Identifiers

This section specifies the abstract syntax of identifiers of DOL OMS and their elements.

9.6.1. IRIs

In accordance with best practices for publishing OMS on the Web, identifiers of OMS and their elements **should** not just serve as *names*, but also as *locators*, which, when dereferenced, give access to a concrete representation of an OMS or one of its elements. (For the specific case of RDFS and OWL OMS, these best practices are documented in [20]. The latter is a specialization of the linked data principles, which apply to any machine-processable data published on the Web [28].) It is recommended that publicly accessible DOL OMS be published as linked data.

Therefore, in order to impose fewer conformance requirements on applications, DOL commits to using IRIs for identification IETF/RFC 3987:2005. It is **recommended** that libraries use IRIs that translate to URLs when applying the algorithm for mapping IRIs to URIs specified in IETF/RFC 3987:2005, Section 3.1. DOL descriptions of any element of a library that is identified by a certain IRI **should** be *located* at the corresponding URL, so that agents can locate them. As IRIs are specified with a concrete syntax only in IETF/RFC 3987:2005, DOL adopts the latter into its abstract syntax as well as all of its concrete syntaxes (serializations)

In accordance with semantic web best practices such as the OWL Manchester Syntax [17], this OMG Specification does not allow relative IRIs, and does not offer a mechanism for defining a base IRI, against which relative IRIs could be resolved.

Concerning these languages, note that they allow arbitrary IRIs in principle, but in practice they strongly recommend using IRIs consisting of two components [20]:

 $\begin{tabular}{ll} \textbf{namespace} & an IRI that identifies the complete OMS (a \textit{basic OMS} in DOL terminology), usually ending with $\#$ or $/$ \\ \end{tabular}$

local name a name that identifies a non-logical symbol within an OMS

```
IRI ::= full-iri FullIRI | curie CURIE<sup>8</sup>
FullIRI ::= < as defined by the IRI production in IETF/RFC 3987:2005 >
```

9.6.2. Abbreviating IRIs using CURIEs

As IRIs tend to be long, and as syntactic mechanisms for abbreviating them have been standardized, it is **recommended** that applications employ such mechanisms and support expanding abreviative notations into full IRIs. For specifying the *semantics* of DOL, this OMG Specification assumes full IRIs everywhere, but the DOL abstract *syntax* adopts CURIEs (compact URI expressions) as an abbreviation mechanism, as it is the most flexible one that has been standardized to date.

The CURIE abbreviation mechanism works by binding prefixes to IRIs. A CURIE consists of a *prefix*, which may be empty, and a *reference*. If there is an in-scope binding for the prefix, the CURIE is valid and expands into a full IRI, which is created by concatenating the IRI bound to the prefix and the reference.

DOL adopts the CURIE specification of RDFa Core 1.1 W3C/TR REC-rdfa-core-20120607, Section 6 with the following changes:

- DOL does not support the declaration of a "default prefix" mapping (covering CURIEs such as : name).
- DOL does support the declaration of a "no prefix" mapping (covering CURIEs such as name). If there is no explicit declaration for the "no prefix", it defaults to a context-sensitive expansion mechanism, which always prepends the library IRI (in the context of a structured OMS where named OMS a referenced) resp. the current OMS IRI (in the context of a basic OMS) to a symbol name. Both the separator between the library and the OMS name and that between the OMS name and the symbol name can be declared (using the keyword separators), and both default to "//".
- DOL does not make use of the safe_curie production.
- DOL does not allow binding a relative IRI to a prefix.
- Concrete syntaxes of DOL are encouraged but not required to support CURIEs.⁹

CURIEs can occur in any place where IRIs are allowed, as stated in clause 9.6.1. Informatively, we can restate the CURIE grammar supported by DOL as follows:

```
CURIE ::= [Prefix] Reference
Prefix ::= NCName ':' < see "NCName" in W3C/TR REC-xml-names:2009, Section 3 >
Reference ::= Path [Query] [Fragment]
Path ::= ipath-absolute | ipath-rootless | ipath-empty < as defined in IETF/RFC 3987 >
Query ::= '?' iquery < as defined in IETF/RFC 3987 >
Fragment ::= '#' ifragment < as defined in IETF/RFC 3987 >
```

⁸specified below in clause 9.6.2

⁹This is a concession to having an RDF-based concrete syntax among the normative concrete syntaxes. RDFa is the only standardized RDF serialization to support CURIEs so far. Other serializations, such as RDF/XML or Turtle, support a subset of the CURIE syntax, whereas some machine-oriented serializations, including N-Triples, only support full IRIs.

Prefix mappings can be defined at the beginning of a library (specified in clause 9.2; these apply to all parts of the library, including basic OMS as clarified in clause 9.6.3). Their syntax is:

```
PrefixMap ::= prefix-map PrefixBinding*
PrefixBinding ::= prefix-binding BoundPrefix IRIBoundToPrefix

BoundPrefix ::= bound-prefix [Prefix]

IRIBoundToPrefix ::= full-iri FullIRI

Separators ::= separators String String

String ::= < any list of unicode characters >
```

Bindings in a prefix map are evaluated from left to right. Authors **should not** bind the same prefix twice, but if they do, the later binding wins.

9.6.3. Mapping identifiers in basic OMS to IRIs

While DOL uses IRIs as identifiers throughout, basic OMS languages do not necessarily do; for example:

- OWL W3C/TR REC-owl2-syntax:2009, Section 5.5 does use IRIs.
- Common Logic ISO/IEC 24707:2007 supports them but does not enforce their use.
- F-logic [26] does not use them at all.

However, DOL OMS mappings as well as certain operations on OMS require making unambiguous references to non-logical symbols of basic OMS (SymbolRef). Therefore, DOL provides a function that maps global identifiers used within basic OMS to IRIs. This mapping affects all non-logical symbol identifiers (such as class names in an OWL ontology), but not locally-scoped identifiers such as bound variables in Common Logic ontologies. DOL reuses the CURIE mechanism for abbreviating IRIs for this purpose (cf. clause 9.6.2).

CURIEs that have a prefix may not be acceptable identifiers in every serialization of a basic OMS language, as the standard CURIE separator character, the colon (:), may not be allowed in identifiers. Therefore, the declaration of DOL-conformance of the respective serialization (cf. clause 2.2) **may** define an *alternative CURIE separator character*, or it **may** forbid the use of prefixed CURIEs altogether.

The IRI of a non-logical symbol identifier in a basic OMS ${\it O}$ is determined by the following function:

```
Require: D is a library
Require: O is a basic OMS in serialization S
Require: id is the identifier in question, identifying a symbol in O according to the specification of S
Ensure: i is an IRI

if id represents a full IRI according to the specification of S then i \leftarrow id

else

{first construct a pattern cp for CURIEs in S, then match id against that pattern}

if S defines an alternative CURIE separator character cs then sep \leftarrow cs

else if S forbids prefixed CURIEs then sep \leftarrow undefined
```

```
else
     sep \leftarrow : \{ the standard CURIE separator character \}
   end if
   {The following statements construct a modified EBNF grammar of CURIEs; see ISO/IEC
   14977:1996 for EBNF, and clause 9.6.2 for the original grammar of CURIEs.}
  if sep is defined then
     cp \leftarrow [NCName, sep], Reference
  else
     cp \leftarrow Reference
  end if
  if id matches the pattern cp, where ref matches Reference then
     if the match succeeded with a non-empty NCName pn then
        p \leftarrow concat(pn,:)
     else
        p \leftarrow \mathsf{no} \ \mathsf{prefix}
     end if
     if O binds p to an IRI pi according to the specification of S then
     else
        P \leftarrow the innermost prefix map in D, starting from the place of O inside D, and going
        up the abstract syntax tree towards the root of D
        while P is defined do
          if P binds p to an IRI pi then
             nsi \leftarrow pi
             break out of the while loop
           end if
           P \leftarrow the next prefix map in D, starting from the place of the current P inside D,
          and going up the abstract syntax tree towards the root of D
        end while
        return an error
     end if
     i \leftarrow concat(nsi, ref)
     return an error
  end if
end if
return i
```

This mechanism applies to basic OMS given inline in a library document (BasicOMS), not to OMS in external documents (OMSInConformingLanguage); the latter shall be self-contained. While CURIEs used for identifying parts of a library (cf. clause 9.6.2) are merely syntactic sugar, the prefix map for a basic OMS is essential to determining the semantics of the basic

OMS within the library. Therefore, any DOL serialization shall provide constructs for expressing such prefix maps, even if the serialization does not support prefix maps otherwise.

Note(55)

55 Note: TODO: somewhere we need to mention semantic annotations to embedded fragments in con-

forming OMS languages, e.g. %implied

9.7. Annotations

 56 Annotations always have a subject, which is identified by an IRI. Where the given OMS language does not provide a way of assigning IRIs to a desired subject of an annotation (e.g. if one wants to annotate an import in OWL), a library may employ RDF annotations that use XPointer or IETF/RFC 5147 as means of non-destructively referencing pieces of XML or text by URI.¹⁰

Note(56) Note(57)

 $^{$^{56}\}rm N\,{\ensuremath{^{\rm OTE}}}$$ this subclause will be moved to annex M $$^{57}\rm N\,{\ensuremath{^{\rm OTE}}}$$: TODO: Properly integrate this text from our LaRC 2011 paper

¹⁰We intend to utilise the extensibility of the XPointer framework by developing additional XPointer schemes, e.g. for pointing to subterms of Common Logic sentences.

10. DOL text serialization

10.1. Document type

MIME type application/dol+text 58 Note(58) Filename extension .dol 59 Note(59)

10.2. Concrete Syntax

At several places, the concrete syntax uses the non-terminal 'end' to mark the end of a definition or declaration. Tools may make this 'end' optional. However, in this standard, we insist on the 'end', because it may be needed to effectively disambiguate heterogeneous texts

10.2.1. Libraries

```
Library
                     ::= [PrefixMap] LibraryDefn
                       | OMSInConformingLanguage
LibraryDefn
                    ::= 'library' LibraryName Qualification LibraryItem*
OMSInConformingLanguage ::= < language and serialization specific >
LibraryItem
                    ::= LibImport
                       | OMSDefn
                       | NetworkDefn
                        | MappingDefn
                        | QueryRelatedDefn
                        | Qualification
LibImport ::= 'import' LibraryName

Qualification ::= LanguageQual | LogicQual | SyntaxQual

LanguageQual ::= 'language' LanguageRef

LogigQual ::= 'logig' LogigPof
                     ::= 'logic' LogicRef
LogicQual
SyntaxQual
                     ::= 'serialization' SyntaxRef
LibraryName
                     ::= IRI
                    ::= '%prefix(' PrefixBinding* ')%'
PrefixMap
                     ::= BoundPrefix IRIBoundToPrefix [Separators]
PrefixBinding
```

 $[\]overline{\ ^{58}\mathrm{Note:}}$ FYI: just a placeholder so far, needs discussion

 $^{^{59}\}mathrm{Note}$: the most intuitive one, but gives the text serialization a privileged role over the others

10. DOL text serialization

```
::= ':' | Prefix<see definition in clause 9.6.2 > 60
                                                               Note(60)
BoundPrefix
IRIBoundToPrefix ::= '<' FullIRI '>'
                ::= 'separators' String String
Separators
NetworkDefn
                ::= NetworkKeyword NetworkName '='
                    Network
NetworkKeyword
               ::= 'network'
                ::= IRI
NetworkName
                ::= NetworkElements ExcludeExtensions
Network
ExcludeExtensions ::= 'excluding' ExtensionRef (',' ExtensionRef ) \star
OMSOrMappingorNetworkRef ::= IRI
                ::= Letter LetterOrDigit*
```

Note that we denote the empty prefix (called "no prefix" in W3C/TR REC-rdfa-core-20120607, Section 6) by a colon inside the prefix map, but completely omit it in CURIEs. This is the style of the OWL Manchester syntax [17] but differs from the RDFa Core 1.1 syntax.

10.2.2. OMS

Note(61)

```
BasicOMS
               ::= OMSInConformingLanguage
MinimizableOMS ::= BasicOMS | OMSRef [ImportName]
ExtendingOMS
                ::= MinimizableOMS
                  | MinimizeKeyword '{' MinimizableOMS '}'
                   | OMS Extraction
OMS
                 ::= ExtendingOMS
                  | OMS Minimization
                   | OMS Translation
                   | OMS Reduction
                   | OMS Approximation
                   | OMS Filtering
                   | OMS 'and' [ConsStrength] OMS
                   | OMS 'then' ExtensionOMS
                   | Qualification* ':' GroupOMS
                   | OMS 'bridge' Translation* ExtendingOMS
                   'combine' NetworkElements [ExcludeExtensions]
                   | 'apply' SubstName Sentence
                   | GroupOMS
Minimization
                ::= MinimizeKeyword CircMin [CircVars]
MinimizeKeyword ::= 'minimize'
                   / closed-world'
                   / maximize'
                   / free'
                   / cofree'
```

⁶⁰NOTE: Q-AUT: I think that, in contrast to OWL Manchester, we can allow prefix names that match keywords of the DOL syntax, as we are enclosing the whole prefix map into an annotation construct – right?

 $^{^{61}\}mathrm{Note}$: Till: is it correct to have <code>SymbolMapItems</code> in <code>reveal</code> and not <code>SymbolItems</code>?

```
CircVars
GroupOMS
                ::= Symbol Symbol*
                ::= 'vars' (Symbol Symbol*)
                  ::= '{' OMS '}' | OMSRef
Translation ::= 'with' LogicTranslation* SymbolMapItems
                    \mid 'with' LogicTranslation LogicTranslation \star
LogicTranslation ::= 'translation' OMSLangTrans
Reduction ::= 'hide' LogicReduction* SymbolItems
                   | 'hide' LogicReduction LogicReduction*
                   | 'reveal' SymbolItems
LogicReduction ::= 'along' OMSLangTrans
SymbolItems ::= Symbol (',' Symbol) *
\verb|SymbolMapItems| ::= SymbolOrMap ( ',' SymbolOrMap ) \star
Extraction ::= 'extract' [InterfaceSignature]
                   | 'remove' [InterfaceSignature]
Approximation ::= 'forget' InterfaceSignature ['with' LogicRef]
                   | 'keep' InterfaceSignature ['with' LogicRef]
                   | 'keep' LogicRef
Filtering ::= 'select' BasicOMS | 'reject' BasicOMS

ExtensionOMS ::= [ExtConsStrength] [ExtensionName] ExtendingOMS

ConsStrength ::= Conservative | '%mono' | '%wdef' | '%def'
\texttt{ExtConsStrength} \quad ::= \texttt{ConsStrength} \ | \ ' \texttt{\$implied'}
Conservative ::= '%ccons' | '%mcons'
{\tt InterfaceSignature} \ ::= \ {\tt SymbolItems}
::= 'ontology'
OMSkeyword
                    | 'onto'
                    | 'specification'
                    | 'spec'
                    / model'
                    / OMS'
                ::= OMSkeyword OMSName '=' [ConsStrength] OMS 'end'
OMSDefn
                 ::= IRI
Symbol ::= Symbol '|->' Symbol SymbolOrMap ::= Symbol | SymbolMap
OMSName
                 ::= IRI
OMSRef
                 ::= IRI
ExtensionRef ::= IRI
LanguageRef
                 ::= IRI
LogicRef
                  ::= IRI
SyntaxRef
                  ::= IRI
LoLaRef
                 ::= LanguageRef | LogicRef
OMSLangTrans ::= OMSLangTransRef | '->' LoLaRef
OMSLangTransRef ::= IRI
```

Note(62)

10.2.3. OMS Mappings

```
MappingDefn
                   ::= IntprDefn
                    | Entailment
                     | EquivDefn
                    | ModuleRelDefn
                     | AlignDefn
                   ::= IntprKeyword IntprName [Conservative] ':'
IntprDefn
                       'end'
                     | IntprKeyword IntprName [Conservative] ':'
                       '=' LogicTranslation* [SymbolMapItems]
                     | IntprKeyword IntprName '=' Refinement 'end'
IntprKeyword
                  ::= 'interpretation' | 'view' | 'refinement'
IntprName
                   ::= IRI
                   ::= GroupOMS 'to' GroupOMS
IntprType
Refinement
                   ::= OMS
                     | Network
                     | Refinement 'then' Refinement
                    | OMS 'refined' [RefMap] 'to' Refinement
                    | Network 'refined' [RefMap] 'to' Refinement
                   ::= 'via' LogicTranslation [SymbolMapItems]
RefMap
                    'via' [LogicTranslation] SymbolMapItems
                    | 'via' NodeMap (',' NodeMap )*
NodeMap
                   ::= OMSName '|->' OMSName
Entailment
                 ::= 'entailment' EntailmentName '=' EntailmentType
EntailmentName ::= IRI
EntailmentType
                  ::= GroupOMS 'entails' OMS
                   | Network 'entails' OMS
                    | Network 'entails' Network
                  ::= 'equivalence' EquivName ':' EquivType 'end'
EquivDefn
EquivName
                   ::= IRI
EquivType
                   ::= GroupOMS '<->' GroupOMS '=' OMS
                    | Network '<->' Network '=' Network
                  ::= 'module' ModuleName [Conservative] ':'
ModuleRelDefn
                      'for' InterfaceSignature
ModuleName
                  ::= IRI
                   ::= OMS 'of' OMS
ModuleType
                   ::= 'alignment' AlignName [AlignCards] ':'
AlignDefn
                       'end'
                     | 'alignment' AlignName [AlignCards] ':'
```

 $^{^{62}\}mathrm{No{}\scriptscriptstyle TE:}$ %safe is more a statement about an import of a module, and hence should be a statement in an OMS network. Recall: ModuleProperties = '%safe' ;

```
^{\prime} = ^{\prime} Correspondence ( ^{\prime} , ^{\prime} Correspondence ) \star
                       AlignSem 'end'
AlignName
                   ::= IRI
AlignCards ::= AlignCardForward AlignCardBackward
AlignCardForward ::= AlignCard
AlignCardBackward ::= AlignCard
                   ::= '1' | '?' | '+' | '*'
AlignCard
                  ::= GroupOMS 'to' GroupOMS
AlignType
                  ::= 'SingleDomain'
AlignSem
                    / GlobalDomain'
                    / ContextualizedDomain'
Correspondence ::= CorrespondenceBlock | SingleCorrespondence | '*'
CorrespondenceBlock ::= 'relation' [RelationRef] [Confidence] '{'
                        (',' Correspondence ) * '}'
SingleCorrespondence ::= SymbolRef [RelationRef] [Confidence]
                         [CorrespondenceId]
CorrespondenceId ::= '%(' IRI ')%'
                 ::= IRI
SymbolRef
TermOrSymbolRef ::= Term | SymbolRef
RelationRef ::= '>' | '<' | '=' | '%' | 'ni' | 'IRI
Confidence
                  ::= Double
```

Double ::= < a number $\in [0,1]$ >

10.2.4. Queries

10.3. Identifiers

```
IRI ::= '<' FullIRI '>' | CURIE
FullIRI ::= < an IRI as defined in IETF/RFC 3987:2005 >
CURIE ::= [Prefix] Reference
```

```
Prefix ::= NCName ':' < see "NCName" in W3C/TR REC-xml-names:2009, Section 3 >
Reference ::= Path [Query] [Fragment]
Path ::= ipath-absolute | ipath-rootless | ipath-empty < as defined in IETF/RFC 3987 >
Query ::= '?' iquery < as defined in IETF/RFC 3987 >
Fragment ::= '#' ifragment < as defined in IETF/RFC 3987 >
```

In a CURIE without a prefix, the reference part is **not allowed** to match any of the keywords of the DOL syntax (cf. clause).

10.4. Lexical Symbols

The character set for the DOL text serialization is the UTF-8 encoding of Unicode ISO/IEC 10646. However, OMS can always be input in the Basic Latin subset, also known as ASCII. 63 For enhanced readability of OMS, the DOL text serialization particularly supports the native Unicode glyphs that represent common mathematical operators.

Note(63)

10.4.1. Key Words and Signs

The lexical symbols of the DOL text serialization include various key words and signs that occur as terminal symbols in the context-free grammar in annex 10.2. Key words and signs that represent mathematical signs are displayed as such, when possible, and those signs that are available in the Unicode character set may also be used for input.

Key Words

Key words are always written lowercase. The following key words are reserved, and are not available for use as complete identifiers⁶⁴, although they can be used as parts of tokens:

Note(64)

and end hide interpretation library logic minimize network model onto ontology spec specification reveal then to vars view with

Key Signs

Table 10.1 following key signs are reserved, and are not available for use as complete identifiers. Key signs that are outside of the Basic Latin subset of Unicode may alternatively be encoded as a sequence of Basic Latin characters.

10.5. Integration of Serializations of Conforming Languages

Any document providing an OMS in a serialization of a DOL conformant language can be used as-is in DOL, by reference to its IRI. 65

Note(65)

⁶³Note: TODO: maybe we need to say something about encoding IRIs as URIs in the latter case
⁶⁴Note: TODO: figure out what that actually means. If we use OWL Manchester's style of abbreviating IRIs, it probably means that in the worst case some IRIs can't be abbreviated but must be given as

Table 10.1.: Key Signs

Sign	Unicode Code Point	Basic Latin substitute
{	U+007B LEFT CURLY BRACKET	
}	U+007D RIGHT CURLY BRACKET	
:	U+003A COLON	
=	U+003D EQUALS SIGN	
,	U+002C COMMA	
\mapsto	U+21A6 RIGHTWARDS ARROW FROM BA	AR ->
\rightarrow	U+2192 RIGHTWARDS ARROW	->

complete global IRIs $^{65}{\rm N\,o\,te}$: TODO: injection of comments, %implies etc. See 8.8 and 9.7.

DOL is a logical language with a precise formal semantics. The semantics gives DOL a rock-solid foundation, and provides increased trustworthiness in applications based on OMS written in DOL. The semantics of DOL is moreover the basis for formal interoperability, as well as for the meaningful use of logic-based tools for DOL, such as theorem provers, model-checkers, SMT solvers etc. Last but not least, the semantics has provided valuable feedback on the language design, and has led to some corrections on the abstract syntax. These reasons, plus the requirement in the OntolOp RFP to provide a semantics, have lead us to include the semantics in the standard document proper, even though the semantics is quite technical and therefore has a more limited readership than the other the chapters of this standard.

The semantics starts with the theoretical foundations. Since DOL is a language that can be applied to a variety of logics and logic translations, it is based on some heterogeneous logical environment. Hence, the most important need is to capture precisely what a heterogeneous logical environment is.

The DOL semantics itself gives a formal meaning to libraries, OMS network, OMS, OMS mappings, and queries. For each synactic construct, a *semantic domain* is given. It specifies the range of possible values for the semantics. Additionally, *semantic rules* are presented, mapping the abstract syntax to some suitable semantic domain.

11.1. Theoretical foundations of the DOL semantics

We now specify the theoretical foundations of the semantics of DOL. The notions of *institution* and institution *comorphism* and *morphism* are introduced, which provide formalizations of the terms *logic*, resp. *logic translation*, resp. *logic reduction*.

We recall the notion of satisfaction system [7], called 'rooms' in the terminology of [11]. They capture the Tarskian notion of satisfaction of a sentence in a model.

Definition 1 A triple $\mathcal{R} = (Sen, \mathcal{M}, \models)$ is called a **satisfaction system**, or **room**, if \mathcal{R} consists of

- a set Sen of sentences.
- a class M of models, and
- a binary relation $\models \subseteq \mathcal{M} \times Sen$, called the **satisfaction relation**.

While this signature-free treatment enjoys simplicity and is wide-spread in the literature, many concepts and definitions found in logics, e.g. the notion of a conservative extension, involve the *vocabulary* or *signature* Σ used in sentences. Signatures can be extended with new non-logical symbols, or some of these symbols can be renamed; abstractly, this is captured using signature morphisms. ⁶⁶

Note(66)

 $^{^{66}{}m N\,ote}$: Motivate morphisms between models.

Definition 2 An **institution** [12] is a quadruple $I = (\mathbb{S}ign, \mathbf{Sen}, \mathbf{Mod}, \models)$ consisting of the following:

- a category Sign of signatures and signature morphisms,
- a functor $\mathbf{Sen} \colon \mathbb{S}ign \longrightarrow \mathbb{S}et^1$ giving, for each signature Σ , the set of sentences $\mathbf{Sen}(\Sigma)$, and for each signature morphism $\sigma : \Sigma \to \Sigma'$, the sentence translation map $\mathbf{Sen}(\sigma) : \mathbf{Sen}(\Sigma) \to \mathbf{Sen}(\Sigma')$, where often $\mathbf{Sen}(\sigma)(\varphi)$ is written as $\sigma(\varphi)$,
- a functor $\mathbf{Mod}: \mathbb{S}ign^{op} \to \mathbb{C}at^2$ giving, for each signature Σ , the category of models $\mathbf{Mod}(\Sigma)$, and for each signature morphism $\sigma\colon \Sigma \longrightarrow \Sigma'$, the reduct functor $\mathbf{Mod}(\sigma): \mathbf{Mod}(\Sigma') \to \mathbf{Mod}(\Sigma)$, where often $\mathbf{Mod}(\sigma)(M')$ is written as $M' \upharpoonright_{\sigma}$, and $M' \upharpoonright_{\sigma}$ is called the σ -reduct of M', while M' is called a σ -expansion of $M' \upharpoonright_{\sigma}$,
- a satisfaction relation $\models_{\Sigma} \subseteq |\mathbf{Mod}(\Sigma)| \times \mathbf{Sen}(\Sigma)$ for each $\Sigma \in |\mathbb{S}ign|$,

such that for each $\sigma \colon \Sigma \longrightarrow \Sigma'$ in $\mathbb{S}ign$ the following **satisfaction condition** holds:

$$(\star) \qquad M' \models_{\Sigma'} \sigma(\varphi) \text{ iff } M' \upharpoonright_{\sigma} \models_{\Sigma} \varphi$$

for each $M' \in |\mathbf{Mod}(\Sigma')|$ and $\varphi \in \mathbf{Sen}(\Sigma)$, expressing that truth is invariant under change of notation and context. \square

Definition 3 (Propositional Logic) The signatures of propositional logic are sets Σ of propositional symbols, and signature morphisms are just functions $\sigma: \Sigma_1 \to \Sigma_2$ between these sets. A Σ -model is a function $M: \Sigma \to \{True, False\}$, and the reduct of a Σ_2 -model M_2 along a signature morphism $\sigma: \Sigma_1 \to \Sigma_2$ is the Σ_1 -model given by the composition of σ with M_2 . Σ -sentences are built from the propositional symbols with the usual connectives, and sentence translation is replacing the propositional symbols along the morphism. Finally, the satisfaction relation is defined by the standard truth-tables semantics. It is straightforward to see that the satisfaction condition holds.

Definition 4 (Common Logic - CL) A common logic signature Σ (called vocabulary in Common Logic terminology) consists of a set of names, with a subset called the set of discourse names, and a set of sequence markers. A Σ -model consists of a set UR, the universe of reference, with a non-empty subset $UD \subseteq UR$, the universe of discourse, and four mappings:

- rel from UR to subsets of $UD^* = \{ \langle x_1, \dots, x_n \rangle | x_1, \dots, x_n \in UD \}$ (i.e., the set of finite sequences of elements of UD);
- fun from UR to total functions from UD^* into UD;
- int from names in Σ to UR, such that int(v) is in UD if and only if v is a discourse name;
- seq from sequence markers in Σ to UD^* .

A Σ -sentence is a first-order sentence, where predications and function applications are written in a higher-order like syntax: t(s). Here, t is an arbitrary term, and s is a sequence term, which can be a sequence of terms $t_1 \ldots t_n$, or a sequence marker. A predication t(s) is interpreted by evaluating the term t, mapping it to a relation using rel, and then asking whether the sequence given by the interpretation s is in this relation. Similarly, a function application t(s) is interpreted using fun. Otherwise, interpretation of terms and formulae is as in first-order logic. A further difference is the presence of sequence terms (namely sequence markers and juxtapositions of

¹Set is the category having all small sets as objects and functions as arrows.

 $^{{}^2\}mathbb{C}at$ is the category of categories and functors. Strictly speaking, $\mathbb{C}at$ is not a category but only a so-called quasicategory, which is a category that lives in a higher set-theoretic universe.

terms), which denote sequences in UD^* , with term juxtaposition interpreted by sequence concatenation. Note that sequences are essentially a non-first-order feature that can be expressed in second-order logic. For details, see [?].

A CL signature morphism consists of two maps between the sets of names and of sequence markers, such that the property of being a discourse name is preserved and reflected.³ Model reducts leave UR, UD, rel and fun untouched, while int and seq are composed with the appropriate signature morphism component.

Further examples of institutions are: $\mathcal{SROIQ}(D)$, unsorted first-order logic, many-sorted first-order logic, and many others. Note that reduct is generally given by forgetting parts of the model.

For the rest of the section, we work in an arbitraty institution. A **theory** is a pair (Σ, Δ) where Σ is a signature and Δ is a set of Σ -sentences. A theory (Σ, Δ) is **consistent** if there exists a Σ -model M such that $M \models \varphi$ for $\varphi \in \Delta$. **Semantic entailment** is defined as usual: for a theory $\Delta \subseteq \mathbf{Sen}(\Sigma)$ and $\varphi \in \mathbf{Sen}(\Sigma)$, we write $\Delta \models \varphi$, if all models satisfying all sentences in Δ also satisfy φ . A **theory morphism** $\phi : (\Sigma, \Delta) \to (\Sigma', \Delta')$ is a signature morphism $\phi : \Sigma \to \Sigma'$ such that $\Delta' \models \phi(\Delta)$.

Institution comorphisms capture the intuition of encoding or embedding a logic into a more expressive one.

Definition 5 (Institution Comorphism) Let $I = (\mathbb{S}ign^I, \mathsf{Mod}^I, \mathsf{Sen}^I, \models^I)$ and $J = (\mathbb{S}ign^J, \mathsf{Mod}^J, \mathsf{Sen}^J, \models^J \blacksquare)$ be two institutions. An **institution comorphism** from I to J consists of a functor $\Phi: \mathbb{S}ign^I \longrightarrow \mathbb{S}ign^J$, and natural transformations $\beta: \mathsf{Mod}^J \circ \Phi \Longrightarrow \mathsf{Mod}^I$ and $\alpha: \mathsf{Sen}^I \Longrightarrow \mathsf{Sen}^J \circ \Phi$, such that

$$M' \models_{\Phi(\Sigma)}^{J} \alpha_{\Sigma}(\varphi) \Leftrightarrow \beta_{\Sigma}(M') \models_{\Sigma}^{I} \varphi.$$

holds, called the satisfaction condition.

Here, $\Phi(\Sigma)$ is the translation of the signature Σ from institution I to institution J, $\alpha_{\Sigma}(\varphi)$ is the translation of the Σ -sentence φ to a $\Phi(\Sigma)$ -sentence, and $\beta_{\Sigma}(M')$ is the translation (or perhaps better: reduction) of the $\Phi(\Sigma)$ -model M' to a Σ -model. The naturality of α and β mean that for each signature morphism $\sigma: \Sigma \to \Sigma'$ in I the following squares commute:

$$Sen^{I}(\Sigma) \xrightarrow{\alpha_{\Sigma}} Sen^{J}(\Phi(\Sigma)) \qquad Mod^{J}(\Phi(\Sigma')) \xrightarrow{\beta_{\Sigma'}} Mod^{I}(\Sigma')$$

$$Sen^{I}(\sigma) \downarrow \qquad \qquad \downarrow Sen^{J}(\Phi(\sigma)) \qquad \downarrow Mod^{J}(\Phi(\sigma)) \qquad \downarrow Mod^{I}(\sigma)$$

$$Sen^{I}(\Sigma') \xrightarrow{\alpha_{\Sigma'}} Sen^{J}(\Phi(\Sigma')) \qquad Mod^{J}(\Phi(\Sigma)) \xrightarrow{\beta_{\Sigma}} Mod^{I}(\Sigma)$$

Definition 6 Given an institution $I = (\mathbb{S}ign^I, \mathsf{Mod}^I, \mathsf{Sen}^I, \models^I)$, we can define the institution of its theories, denoted I^{th} , as follows. The category of signatures of I^{th} is the category of I-theories and I-theory morphisms, that we denote \mathbf{Th}^I . For each theory (Σ, Δ) , its sentences are just Σ -sentences in I, and its models are just Σ -models in I that satisfy the sentences in Δ , while the (Σ, Δ) -satisfaction is the Σ -satisfaction of sentences in models of I.

Using this notion, we can now capture logic translations that include axiomatization of parts of the syntax of the source logic into the target logic.

³That is, a name is a discourse name if and only if its image under the signature morphism is.

Definition 7 Let $I = (\mathbb{S}ign^I, \mathsf{Mod}^I, \mathsf{Sen}^I, \models^I)$ and $J = (\mathbb{S}ign^J, \mathsf{Mod}^J, \mathsf{Sen}^J, \models^J)$ be two institutions. An **theoroidal institution comorphism** from I to J is a institution comorphism from I to J^{th} .

Institution morphisms capture the intuition of projecting from a more expressive logic to a less expressive one.

Definition 8 (Institution Morphism) Given two institutions I and J with $I = (\mathbb{S}ign^I, \mathsf{Mod}^I, \mathsf{Sen}^I, \models^I \blacksquare$) and $J = (\mathbb{S}ign^J, \mathsf{Mod}^J, \mathsf{Sen}^J, \models^J)$, an **institution morphism** from I to J consists of a functor $\Phi: \mathbb{S}ign^I \longrightarrow \mathbb{S}ign^J$, and natural transformations $\beta: \mathsf{Mod}^I \Longrightarrow \mathsf{Mod}^J \circ \Phi$ and $\alpha: \mathsf{Sen}^J \circ \Phi \Longrightarrow \mathsf{Sen}^I$, such that

$$M \models_{\Sigma}^{I} \alpha_{\Sigma}(\varphi) \Leftrightarrow \beta_{\Phi(\Sigma)}(M) \models_{\Phi(\Sigma)}^{J} \varphi.$$

holds, called the satisfaction condition.

Colimits are a categorical concept providing means of combining interconnected objects consistently to this interconnection. They can be employed for constructing larger theories from already available smaller ones, see [10].

A *network*⁴ in a category C is a functor $D:G\to C$, where G is a small category⁵, and can be thought of as the shape of the graph of interconnections between the objects of C selected by the functor D. A *cocone* of a network $D:G\to C$ consists of an object c of C and a family of morphisms $\alpha_i\colon D(i)\longrightarrow c$, for each object i of G, such that for each edge of the network, $e\colon i\longrightarrow i'$ we have that $D(e);\alpha_{i'}=\alpha_i$. A *colimiting cocone* (or colimit) $(c,\{\alpha_i\}_{i\in |G|})$ can be intuitively understood as a minimal cocone, i.e. has the property that for any cocone $(d,\{\beta_i\}_{i\in |G|})$ there exists a unique morphism $\gamma\colon c\longrightarrow d$ such that $\alpha_i;\gamma=\beta_i$. By dropping the uniqueness condition and requiring only that a morphism γ should exist, we obtain a *weak* colimit.

When G is the category $\bullet \longleftarrow \bullet \longrightarrow \bullet$ with 3 objects and 2 non-identity arrows, the G-colimits are called *pushouts*.

A major property of colimits of specifications is *amalgamation* (called 'exactness' in [?]). It can be intuitively explained as stating that models of given specifications can be combined to yield a uniquely determined model of a colimit specification, provided that the original models coincide on common components. Amalgamation is a common technical assumption in the study of specification semantics [?].

In the sequel, fix an arbitrary institution $I = (Sign, Sen, Mod, \models)$.

Definition 9 Given a network $D\colon J\longrightarrow \mathbb{S}ign^I$, a family of models $\mathcal{M}=\{M_p\}_{j\in |J|}$ is consistent with D (or sometimes compatible with D) if for each node p of D, $M_p\in Mod(D(p))$ and for each edge $e:p\to q$, $M_p=M_q|_{D(e)}$. A cocone $(\Sigma,(\mu_j)_{j\in |J|})$ over the network $D\colon J\to \mathbb{S}ign^I$ is called weakly amalgamable if it is mapped to a weak limit by Mod. For models, this means that for each D-compatible family of models $(M_j)_{j\in |J|}$, there is a Σ -model M, called an amalgamation of $(M_j)_{j\in |J|}$, with $M|_{\mu_j}=M_j$ $(j\in |J|)$, and similarly for model morphisms. If this model is unique, the cocone is called amalgamable. I (or M od) admits (finite) (weak) amalgamation if (finite) colimit cocones are (weakly) amalgamable. Finally, I is called (weakly) semi-exact if it has pushouts and admits (weak) amalgamation for these.

 $^{^4}$ A network is called a diagram in category theory texts. We prefer this terminology to disambiguate from UML diagrams.

⁵That is, it has a set of objects and sets of morphisms between them instead of classes

[?] studies conditions for existence of weakly amalgamable cocones in a heterogeneous setting, where the network consists of signatures (or theories) in different logics. Since a network admits more than one weakly amalgamable cocone, we assume selection operations both for the weakly amalgamable cocone of a network and for the (potentially non-unique) amalgamation of a family of models compatible with the network. This allows us to define a function colimit taking as argument a network of heterogeneous signatures and returning the selected weakly amalgamable cocone for the network and a function \oplus taking as argument a family of models compatible with a network and returning its selected amalgamation.

11.2. Semantics of DOL language constructs

The semantics of DOL is based on a fixed (but in principle arbitrary) heterogeneous logical environment. The semantic domains are based on this heterogeneous logical environment. A specific heterogeneous logical environment is given in the annexes.

A heterogeneous logical environment is given by a collection of OMS languages and OMS language translations⁶, a collection of institutions, institution morphisms and institution comorphisms (serving as logics, logic reductions and logic translations), and a collection of serializations. Moreover, some of the institution comorphisms are marked as default translations (but only at most one between a given source and target institution), and there is a binary supports relation between OMS languages and institutions, and a binary supports relation between OMS languages and serializations.

We assume that for each institution in the heterogeneous logical environment there is a trivial signature \emptyset with model class \mathcal{M}_{\emptyset} . ⁶⁷

We assume that for each institution, there exist (possibly partial) union and difference operations on signatures Some of the comorphisms are marked as default translations. ⁶⁸

This concludes the definition of heterogeneous logical environment and the assumptions made about it.

DOL follows a model-theoretic approach on semantics: the semantics of OMS will be defined as a class of models over some signature of an institution. This is called *model-level* semantics. In some cases, but not in all, we can also define a *theory-level* semantics of an OMS as a set of sentences over some signature of an institution. The two semantics are related by the fact that, when both the model-level and the theory-level semantics of an OMS are defined, they are compatible in the sense that the class of models given by the model-level semantics is exactly the model class of the theory given by the theory-level semantics.

We will use the notations $sem^T(O)$ and $sem^M(O)$ for the theory-level and model-level semantics of an OMS O, respectively. Thus, $sem^T(O)$ will be a triple (I, Σ, Δ) and $sem^M(O)$, a triple (I, Σ, \mathcal{M}) , where I is an institution, Σ is a signature of I, Δ is a set of Σ -sentences and \mathcal{M} a class of Σ -models. The compatibility mentioned above can be then formally expressed as follows. Let O be a OMS such that $sem^T(O) = (\mathcal{I}, \Sigma, \Delta)$. Then

$$sem^{M}(O) = \{\mathcal{I}, \Sigma, \{M \in \mathsf{Mod}^{I}(\Sigma) \mid M \models^{\mathcal{I}} \Delta\}\}.$$

We assume a *language-specific semantics* of basic OMS, inherited from the OMS language. For a basic OMS O in a language C based on an institution C we denote by $sem_L^T(O)$ the

Note(67)

⁶The terms *OMS language* and *serialization* are not defined formally. For this semantics, it suffices to know that there is a language-specific semantics of basic OMS as defined below.

 $^{^{67}\}mathrm{Note}$: require initiality?

 $^{^{68}\}mathrm{N}_{\mathrm{OTE}}\mathrm{:}\,$ Till: provide axioms for difference operation

theory-level language-specific semantics of O and by $sem_L^M(O)$, the model-level language-specific semantics of O.

The semantics of OMS generally depends on a global environment Γ mapping <code>IRIs</code> to semantics of OMS, OMS mappings, OMS networks and OMS queries (given below), and a current triple L consisting of the current language, logic and serialization. The global environment provides access to previously defined OMS. If Γ is such a global environment, $\Gamma[\mathtt{IRI} \mapsto \mathcal{S}]$ is the environment whose domain extends the one of Γ with <code>IRI</code> and the newly added value in <code>IRI</code> is the semantic entity $\mathcal{S}.$ Γ_\emptyset is the empty global environment, i.e. the domain of Γ_\emptyset is the empty set. A global environment defined only for one <code>IRI</code> will be sometimes written $\{\mathtt{IRI} \mapsto \mathcal{S}\},$ where \mathcal{S} is some semantic entity. The union of two global environments Γ_1 and Γ_2 , denoted $\Gamma_1 \cup \Gamma_2$, is defined only if the domains of Γ_1 and Γ_2 are disjoint, and then

$$\Gamma_1 \cup \Gamma_2(\texttt{IRI}) = \begin{cases} \Gamma_1(\texttt{IRI}) & \text{if } \texttt{IRI} \in dom(\Gamma_1) \\ \Gamma_2(\texttt{IRI}) & \text{if } \texttt{IRI} \in dom(\Gamma_2) \end{cases}$$

11.2.1. Semantics of Libraries

We define the semantics of DOL constructs regarding libraries.

$$sem(\texttt{Library}) = (\Gamma', L)$$

A library is either a list of definitions of OMS, OMS mappings and OMS networks, possibly starting with a prefix map, or an OMS in one of the languages supported by the heterogeneous logical environment.

$$sem(PrefixMap, LibraryDefn) = (\Gamma', L')$$

where sem(PrefixMap) = PMap and $sem(\Gamma_{\emptyset}, L_0, PMap, \text{LibraryDefn}) = (\Gamma', L')$. ⁶⁹

Note(69)

$$sem^T(\texttt{OMSInConformingLanguage}) = (\{\texttt{IRI} \mapsto (I, \Sigma, \Delta)\}, L)$$

where $sem(\Gamma_{\emptyset}, L, \texttt{OMSInConformingLanguage}) = (I, \Sigma, \Delta)$, IRI is the IRI of the library and L is determined from the extension of the library.

$$sem^{M}(\texttt{OMSInConformingLanguage}) = (\{\texttt{IRI} \mapsto (I, \Sigma, \mathcal{M})\}, L)$$

where $sem(\Gamma_{\emptyset}, L, \texttt{OMSInConformingLanguage}) = (I, \Sigma, \mathcal{M})$, IRI is the IRI of the library and L is determined from the extension of the library.

$$sem(\Gamma, L, PMap, \texttt{LibraryDefn}) = (\Gamma', L')$$

 $sem(\Gamma, L, PMap, \texttt{library}, \texttt{LibraryName}, LibraryItem_1, \dots LibraryItem_n) = (\Gamma', L')$ where

```
sem(\Gamma, L, PMap, LibraryItem_1) = (\Gamma_1, L_1), \\ sem(\Gamma_1, L_1, PMap, LibraryItem_2) = (\Gamma_2, L_2), \\
```

٠.,

$$sem(\Gamma_{n-1}, L_{n-1}, PMap, LibraryItem_n) = (\Gamma', L').$$
 Note (70)

$$sem^T(\Gamma,L, ext{OMSInConformingLanguage}) = (I,\Sigma,\Delta)$$

$$sem^T(\Gamma, L, \texttt{OMSInConformingLanguage}) = (I, \Sigma, \Delta)$$

where $sem_I^T(\texttt{OMSInConformingLanguage}) = (I, \Sigma, \Delta)$ and $\mathcal{I} = logic(L)$.

Note that if the OMS in the library does not conform with the logic determined by the extension of the library, $sem_T^T(\text{OMSInConformingLanguage})$ will be undefined.

$$sem^M(\Gamma, L, { t OMSInConformingLanguage}) = (I, \Sigma, \mathcal{M})$$

$$sem^{M}(\Gamma, L, \texttt{OMSInConformingLanguage}) = (I, \Sigma, \mathcal{M})$$

where $\vdash sem_I^M(\texttt{OMSInConformingLanguage}) = (I, \Sigma, \mathcal{M}) \text{ and } \mathcal{I} = logic(L).$

$$sem(\Gamma, L, PMap, \texttt{LibraryItem}) = (\Gamma', L')$$

$$sem(\Gamma, L, PMap, \texttt{LibImport}) = (\Gamma', L)$$

where $sem(\Gamma, PMap, \texttt{LibImport}) = \Gamma'$

$$sem(\Gamma, L, PMap, Qualification) = (\Gamma, L')$$

where sem(L, Qualification) = L'.

Equations for ${\tt OMSDefn}$, ${\tt NetworkDefn}$, ${\tt MappingDefn}$ and ${\tt QueryRelatedDefn}$ are given in the next sections.

$$sem(\Gamma, PMap, \texttt{LibImport}) = \Gamma'$$

$$sem(\Gamma, PMap, \texttt{lib-import}, \texttt{LibName}) = \Gamma \cup \Gamma'$$

where $sem(LibName) = (\Gamma', L)$. ⁷¹

Note(71)

$$sem(L, exttt{Qualification}) = L'$$

⁷The initial L is obtained from the file name extension of the file containing a particular library, while Γ is obtained by looking up IRIs in the internet and applying the semantics to thus obtained OMS.

 $^{^{69}\}mathrm{Note}$: default logic?

⁷⁰Note: LibraryName is not used. How could we use it? It seems that the individual OMS are directly named with IRIs, and the LibraryName is not relevant for that? Answer from telco: The LibraryName is an IRI that should (as a good practice, but not enforced) agree with the IRI of the document. Indeed, this applies to any usage of IRI in the standard. This should be stated in the standard (Christoph). (This is known as "linked data compliance", a good practice to be encouraged but not to be enforced, as it would break a lot of old OMS)

 $^{^{71}\}mathrm{N}_{\mathrm{OTE}}.$ PMap should be taken into account. How?

```
sem((lang,logic,ser), \texttt{lang-select} \; , \; \texttt{LanguageRef}) = (\texttt{LanguageRef}, logic', ser') where logic' = \left\{ \begin{array}{ll} logic, & \text{if } \texttt{LanguageRef} \; \text{supports } logic \\ \text{default logic for LanguageRef}, & \text{otherwise} \\ \end{array} \right. \\ ser' = \left\{ \begin{array}{ll} ser, & \text{if } \texttt{LanguageRef} \; \text{supports } ser \\ \text{default serialization for LanguageRef}, & \text{otherwise} \\ \end{array} \right. \\ sem((lang,logic,ser), \texttt{logic-select} \; , \; \texttt{LogicRef}) = (lang',\texttt{LogicRef},ser) \\ \text{where } lang' = \left\{ \begin{array}{ll} lang, & \text{if } lang \; \text{supports LogicRef} \\ \text{the unique language supporting LogicRef}, & \text{otherwise} \\ \end{array} \right. \\ \text{Note that "the unique language supporting LogicRef" may be undefined; in this case, the semantics of the whole 'logic-select' , LogicRef construct is undefined.}
```

```
sem((lang, logic, ser), syntax-select, SyntaxRef) = (lang, logic, SyntaxRef)
```

The semantics is defined only if lang supports SyntaxRef.

11.2.2. Semantics of networks

The semantics of networks of OMS is given with the help of a directed graph. Its nodes and edges as specified as NetworkElements, which can be OMS, OMS mappings, or OMS networks. The nodes and edges given by ExcludeExtensions are removed from the graph of the network. The theory-level semantics of a network is the labeling of the underlying graph of the network with theories in the nodes and with theory morphisms in the edges. The modelevel semantics of a network is a family of models *compatible* with the graph of the network, i.e. for each node n labeled with $(I_n, \Sigma_n, \mathcal{M}_n)$ we have a model M_n in \mathcal{M}_n such that for each edge $e: m \to n$ labeled with a morphism $\sigma: \Sigma_m \to \Sigma_n$, we have that $M_n|_{\sigma} = M_m$.

We are going to make use of the following notations. If G is a graph, the operation $insert(G, \Gamma, IRI, Id)$ is defined as follows:

- if IRI is an OMS in Γ , then a new node named IRI and labeled with $\Gamma(\text{IRI})$ and with Id is added to G, unless a node named IRI already exists in G, and in this case G is left unchanged,
- if IRI is an OMS mapping in Γ , then $\Gamma(\text{IRI})$ can be a theory morphism, or a W-shaped graph if IRI is an alignment (see the semantics of alignments below). In the first case, we can construct a graph with two nodes and one edge between them, and label the nodes with the source and target OMS of the morphism and the edge with the morphism, respectively. This allows us to uniformly treat $\Gamma(\text{IRI})$ as a graph G'. G is then extended with the nodes and edges of G' that are not already present in G.
- if IRI is a network in Γ , then the result is the union of G with the graph of $\Gamma(IRI)$.

Similarly, the operation $remove(\Gamma, G, Id)$ is defined as follows:

 if IRI is an OMS in Γ, then the node labeled with IRI and all its incoming and outgoing edges are removed from G,

- if IRI is an OMS mapping in Γ , then with the same convention as above $\Gamma(\text{IRI})$ is a graph G'. Then all nodes of G' and all their incoming and outgoing edges in G (which include those in G') are removed from G.
- if IRI is a network in Γ , then all the nodes of its graph and all their incoming and outgoing edges are removed from G.

$$sem(\Gamma, L, PMap, exttt{NetworkDefn}) = (\Gamma', L)$$

```
sem(\Gamma, L, PMap, \text{network-defn, NetworkName, [ConsStrength], Network)} = (\Gamma', L) where \Gamma' = \Gamma[\text{NetworkName} \mapsto sem(\Gamma, L, PMap, \text{Network})]. The semicondition of sem(\Gamma, L, PMap, \text{Network}) = G
```

 $sem(\Gamma, L, PMap, network, NetworkElements, ExcludeExtensions) = G'$

where

 $sem(\Gamma, L, PMap, \text{NetworkElements}) = G'' \text{ and } sem(\Gamma, L, PMap, G'', \text{EXcludeExtensions}) = G'.$

$$sem(\Gamma, L, PMap, ext{NetworkElements}) = G'$$

 $sem(\Gamma, L, PMap, NetworkElement_1, \dots, NetworkElement_n) = G'$

where

 $G_1 = sem(\Gamma, L, PMap, G_\emptyset, \text{NetworkElement}_1)$ $G_2 = sem(\Gamma, L, PMap, G_1, \text{NetworkElement}_2)$... $G' = sem(\Gamma, L, PMap, G_{n-1}, \text{NetworkElement}_n)$

$$sem(\Gamma, L, PMap, G, \texttt{NetworkElement}) = G'$$

 $sem(\Gamma,L,PMap,G, \texttt{network-element , Id , IRI}) = G'$ where $G' = insert(G,\Gamma,\texttt{IRI},\texttt{Id}).$

$$sem(\Gamma, L, PMap, G, \texttt{ExcludeExtensions}) = G'$$

 $sem(\Gamma, L, PMap, G, exclude-imports, IRI_1, ..., IRI_n) = G'$

where

 $\begin{aligned} G_1 &= remove(\Gamma, G, \mathtt{IRI_1}) \\ G_2 &= remove(\Gamma, G_1, \mathtt{IRI_2}) \end{aligned}$

 $G' = remove(\Gamma, G_{n-1}, IRI_n)$

 $^{^{72}\}mathrm{Note}$: what does conservativity mean in this context?

11.2.3. Semantics of OMS

$$sem^T(L, exttt{BasicOMS}) = (I, \Sigma, \Delta)$$

For an OMS ${\tt BasicOMS}$ with current language, logic and serialization L, the theory-level semantics is defined as follows:

$$sem^T(L, \texttt{BasicOMS}) = sem^T_{logic(L)}(\texttt{BasicOMS})$$

$$oxed{sem^M(L, exttt{BasicOMS}) = (I, \Sigma, \mathcal{M})}$$

For an OMS ${\tt BasicOMS}$ with current language, logic and serialization L, the model-level semantics is defined as follows:

$$sem^{M}(L, \texttt{BasicOMS}) = sem^{M}_{logic(L)}(\texttt{BasicOMS})$$

$$sem^T(\Gamma,L,(\Sigma,\Delta), \texttt{MinimizableOMS}) = (I,\Sigma',\Delta')$$

$$sem^T(\Gamma, L, (\Sigma, \Delta), \texttt{BasicOMS}) = (I, \Sigma', \Delta')$$

where (Σ, Δ) give the local environment of previously declared symbols, I = logic(L), and $sem_I^{\Sigma, \Delta}(\texttt{BasicOMS}) = (I, \Sigma', \Delta')$. Note (73)

$$sem^{M}(\Gamma, L, (\Sigma, \mathcal{M}), \texttt{BasicOMS}) = (I, \Sigma', \mathcal{M}')$$

where (Σ, \mathcal{M}) give the local environment, I = logic(L), and $sem_I^{\Sigma, \mathcal{M}}(\mathtt{BasicOMS}) = (I, \Sigma', \mathcal{M}')$. Note (74)

$$sem^T(\Gamma, L, (\Sigma, \Delta), \text{OMSRef}) = (I, \Sigma', \Delta')$$

where (Σ, Δ) give the local environment of previously declared symbols, $sem^T(\Gamma, L, \texttt{OMSRef}) = (I, \Sigma'', \Delta''), \Sigma' = \Sigma \cup \Sigma''$ and $\Delta' = \Delta \cup \Delta''$.

$$sem^M(\Gamma, L, (\Sigma, \mathcal{M}), \texttt{OMSRef}) = (I, \Sigma', \mathcal{M}')$$

where (Σ, \mathcal{M}) give the local environment, $sem^M(\Gamma, L, \texttt{OMSRef}) = (I, \Sigma'', \mathcal{M}''), \ \Sigma' = \Sigma \cup \Sigma''$ and $\mathcal{M}' = \{M \in Mod(\Sigma') \mid M|_{\Sigma} \in \mathcal{M} \text{ and } M|_{\Sigma''} \in \mathcal{M}''\}.$

$$sem^M(\Gamma, L, (\Sigma, \mathcal{M}), \texttt{ExtendingOMS}) = (\mathcal{I}, \Sigma', \mathcal{M}')$$

The semantics for minimization selects the models that are minimal in the class of all models with the same interpretation for the local environment (= fixed non-logical symbols, in the terminology of circumscription).

$$sem^M(\Gamma, L, (\Sigma, \mathcal{M}), \texttt{minimize MinimizableOMS}) = (\mathcal{I}, \Sigma', \mathcal{M}'')$$

where $sem^M(\Gamma, L, (\Sigma, \mathcal{M}), \texttt{MinimizableOMS}) = (\mathcal{I}, \Sigma', \mathcal{M}')$ and $\mathcal{M}'' = \{ M \in \mathcal{M}' \mid M \text{ is minimal in } \{ M' \in \mathcal{M}' \mid M' \mid_{\Sigma} = M \mid_{\Sigma} \} \}$

Theory-level semantics for minimize MinimizableOMS cannot be defined.

⁷³Note: how to write this here?

 $^{^{74}\}mathrm{Note}$: how to write this here?

$$\boxed{sem^M(\Gamma, L, \text{OMS}) = (\mathcal{I}, \Sigma, \mathcal{M})}$$

$$\boxed{sem^T(\Gamma, L, \text{OMS}) = (\mathcal{I}, \Sigma, \Delta)}$$

 ${\tt OMS}$ is interpreted in a context similar to that for ${\tt MinimizableOMS}$; the difference being that there is no local environment.

$$sem^M$$
 ('minimize-symbol' , OMS , CircMin , CircVars) $=(I,\Sigma,\mathcal{M}')$ where 75 Note(75)
$$(I,\Sigma,\mathcal{M})=sem^M(\text{OMS}), \qquad \qquad \Sigma_{min}=sem(\text{CircMin},\Sigma,$$

 $\Sigma_{fixed} = \Sigma \setminus (\Sigma_{min} \cup \Sigma_{var})$

and

$$\mathcal{M}' = \{ M \in \mathcal{M} \mid M|_{\Sigma_{min} \cup \Sigma_{fixed}} \text{ is minimal in } \{ M' \in \mathcal{M}|_{\Sigma_{min} \cup \Sigma_{fixed}} \mid M'|_{\Sigma_{fixed}} = M|_{\Sigma_{fixed}} \} \}$$

$$sem^M(\Gamma,L, \text{translation, OMS , Translation}) = (J,\Sigma',\mathcal{M}')$$
 where $(I,\Sigma,\mathcal{M}) = sem^M(\Gamma,L, \text{OMS}), sem(\Gamma,L,\Sigma, \text{Translation}) = ((\Phi,\alpha,\beta):I\to J,\sigma:\Phi(\Sigma)\to\Sigma')$ and $\mathcal{M}'=\{M\,|\,\beta_\Sigma(M|_\sigma)\in\mathcal{M}\}$

$$sem^T(\Gamma,L, {\tt translation}, {\tt OMS}$$
, ${\tt Translation}) = (J,\Sigma',\Delta')$ where $(I,\Sigma,\Delta) = sem^T(\Gamma,L, {\tt OMS}), sem(\Gamma,L,\Sigma, {\tt Translation}) = ((\Phi,\alpha,\beta):I\to J,\sigma:\Phi(\Sigma)\to\Sigma')$ and $\Delta'=\{Sen^J(\sigma)(\alpha_\Sigma(\delta))\mid \delta\in\Delta\}$. It is only defined if ${\tt OMS}$ is flattenable.

$$sem^M(\Gamma,L, \texttt{reduction, OMS , Reduction}) = (J,\Sigma',\mathcal{M}')$$
 where $(I,\Sigma,\mathcal{M}) = sem^M(\Gamma,L,\texttt{OMS}), sem(\Gamma,L,\Sigma,\texttt{Reduction}) = ((\Phi,\alpha,\beta):I\to J,\sigma:\Sigma'\to\Phi(\Sigma))$ and $\mathcal{M}'=\{\beta_\Sigma(M)|\sigma\,|\,M\in\mathcal{M}\}.$

The theory-level semantics of reductions is not defined.

 $\Sigma_{var} = sem(\text{CircVars}, \Sigma),$

$$\boxed{sem^T(\text{'module extract', OMS, Extraction}) = TODO}$$

$$\boxed{sem^M(\text{'module extract', OMS, Extraction}) = TODO}$$

$$sem^M(\text{'approximation', OMS, Approximation} = TODO$$

$$sem^T(\Gamma,L, ext{'filtering'}$$
 , OMS, Filtering) $=(I,\Sigma',\Delta')$

where OMS must be a flattenable OMS, $sem^T(\Gamma, L, \text{OMS}) = (I, \Sigma, \Delta)$ and $sem^T(\Gamma, L, (\Sigma, \Delta), \text{Filtering}) = (I, \Sigma', \Delta')$. Note(76)

 $sem^T(\Gamma,L, \text{union , OMS}_1 \text{ , ConsStrength , OMS}_2) = (\mathcal{I}, \Sigma, \Delta)$ where $sem^T(\Gamma,L, \text{OMS}_1) = (\mathcal{I}, \Sigma_1, \Delta_1), \ sem^T(\Gamma,L, \text{OMS}_2) = (\mathcal{I}, \Sigma_2, \Delta_2), \ \Sigma = \Sigma_1 \cup \Sigma_2, \ \Delta = \Delta_1 \cup \Delta_2.$ This is only defined if both OMS $_1$ and OMS $_2$ are flattenable. Representation of Note (77)

⁷⁵ Note: didn't look at this 15 Note (78) 15 Note: model-level semantics?

NOTE: model-level semantics: 77 Note: what if \mathcal{I} doesn't match?

⁷⁸Note: what about ConsStrength?

```
sem^M(\Gamma, L, \text{union , OMS}_1 \text{ , ConsStrength , OMS}_2) = (\mathcal{I}, \Sigma, \mathcal{M})
where sem^M(\Gamma, L, OMS_1) = (\mathcal{I}, \Sigma_1, \mathcal{M}_1), sem^M(\Gamma, L, OMS_2) = (\mathcal{I}, \Sigma_2, \mathcal{M}_2), \Sigma = \Sigma_1 \cup \Sigma_2,
\mathcal{M} = \{ M \in \mathsf{Mod}^I(\Sigma) \mid M|_{\Sigma_i} \in \mathcal{M}_i, i = 1, 2 \}.
                   sem^T(\Gamma, L, \text{extension}, \text{OMS}, \text{ExtensionOMS})) = (I, \Sigma', \Delta')
    where sem^T(\Gamma, L, \text{OMS}) = (I, \Sigma, \Delta) \ sem^T(\Gamma, L, (\Sigma, \Delta), \text{ExtensionOMS}) = (I, \Sigma', \Delta').
                   sem^M(\Gamma, L, \texttt{extension} , OMS , ExtensionOMS)) = (I, \Sigma', \mathcal{M}')
    where sem^T(\Gamma, L, OMS) = (I, \Sigma, \mathcal{M}) sem^T(\Gamma, L, (\Sigma, \mathcal{M}), ExtensionOMS) = (I, \Sigma', \mathcal{M}').<sup>79</sup>
                                                                                                                                                   Note(79)
                   sem(\Gamma,L, \texttt{qual-oms, Qualification, OMS}) = sem(\Gamma,L', \texttt{OMS})
    where sem(L, Qualification) = L'^{80}
                                                                                                                                                   Note(80)
              sem^T(\Gamma, L, 'bridge', OMS_1, \{ Translation \}, OMS_2 ) = (\mathcal{I}, \Sigma, \Delta)
    sem^T(\Gamma, L, 'bridge', OMS_1, \{ Translation \}, OMS_2 \} = (\mathcal{I}, \Sigma, \Delta)
    where
sem^T(\Gamma, L, 'bridge', OMS_1) = (\mathcal{I}_1, \Sigma_1, \Delta_1),
sem^T(\Gamma, L, \texttt{LogicTranslation}) = (\Phi, \alpha, \beta) : \mathcal{I}_1 \to \mathcal{I}_2,
sem^T(\Gamma, L, (\mathcal{I}_2, \Phi(\Sigma_1), \alpha_{\Sigma_1}(\Delta_1)), \text{OMS}_2) = (\mathcal{I}, \Sigma, \Delta).
              sem^{M}(\Gamma, L, 'bridge', OMS<sub>1</sub>, { Translation}, OMS<sub>2</sub> ) = (\mathcal{I}, \Sigma, \mathcal{M})
    sem^{M}(\Gamma, L, 'bridge', OMS_{1}, \{ Translation \}, OMS_{2} ) = (\mathcal{I}, \Sigma, \mathcal{M})
sem^M(\Gamma, L, 'bridge', OMS_1) = (\mathcal{I}_1, \Sigma_1, \mathcal{M}_1),
\begin{array}{l} sem^{M}(\Gamma,L, \texttt{LogicTranslation}) = (\Phi,\alpha,\beta): \mathcal{I}_{1} \rightarrow \mathcal{I}_{2}, \\ sem^{M}(\Gamma,L,(\mathcal{I}_{1},\Sigma_{1},\mathcal{M}_{1}),\texttt{OMS}_{2}) = (\mathcal{I},\Sigma,\mathcal{M})^{\,81} \end{array}
                                                                                                                                                   Note(81)
                                sem^T(\Gamma, L, \text{combination, Network}) = (\mathcal{I}, \Sigma, \Delta)
    where sem^T(\Gamma, L, PMap, \text{Network}) = G and (\Sigma, \Delta) = colimit(G). This is defined only if
all ontologies in Network are flattenable.
                               sem^{M}(\Gamma, L, combination, Network) = (\mathcal{I}, \Sigma, \mathcal{M})
    where sem^M(\Gamma, L, PMap, \text{Network}) = G, \Sigma is the colimit of G and
\mathcal{M} = \{ \bigoplus \{M_i\}_{i \in Nodes(G)} \mid \{M_i\}_{i \in Nodes(G)} \text{ is a family of models compatible with } G \}.
                       sem^T ('application', Substname, Sentence) = TODO
                      sem^{M}('application', Substname, Sentence) = TODO
```

Note(82)

$$sem(\Gamma, L, \Sigma, Translation) = ((\Phi, \alpha, \beta), \sigma)$$

 $sem(\Gamma, L, \Sigma, renaming, LogicTranslation, SymbolMapItems) = ((\Phi, \alpha, \beta), \sigma)$

where $sem(\Gamma, L, \texttt{LogicTranslation}) = (\Phi, \alpha, \beta), sem(\Gamma, L, \Phi(\Sigma), SymbolMapItems) = \sigma.$

$$sem(\Gamma, L, \texttt{LogicTranslation}) = (\Phi, \alpha, \beta)$$

 (Φ, α, β) is the institution comorphism named by <code>LogicTranslation</code> in the heterogenous logical environment.

$$sem(\Gamma, L, \Sigma, ext{Reduction}) = ((\Phi, \alpha, eta), \sigma)$$

 $sem(\Gamma, L, \Sigma, hidden, LogicReduction, SymbolItems) = ((\Phi, \alpha, \beta), \sigma)$

where $sem(\Gamma, L, \text{LogicReduction}) = (\Phi, \alpha, \beta), sem(\Gamma, L, \Phi(\Sigma), SymbolItems) = \Sigma', ^{83}$ Note(83) $\sigma : \Sigma' \to \Phi(\Sigma)$ is the inclusion morphism.

$$sem(\Gamma, L, \Sigma, revealed, Symbol Map I tems) = (id_L, \sigma)$$

where $sem(\Gamma, L, \Sigma, \text{SymbolMapItems}) = \Sigma'^{-84} id_L$ is the identity comorphism on the logic of Note(84) L and $\sigma: \Sigma' \to \Sigma$ is the inclusion.

$$sem(\Gamma, L, \texttt{LogicReduction}) = (\Phi, \alpha, \beta)$$

 (Φ, α, β) is the institution morphism named by <code>LogicReduction</code> in the heterogenous logical environment.

$$sem(\Gamma, L, \Sigma, {\tt SymbolItems}) = \Sigma'$$

 $sem(\Gamma, L, \Sigma, \text{symbol-items, Symbol}_1, \ldots, \text{Symbol}_n) = \Sigma'$

where Σ' is the smallest sub-signature of Σ containing Symbol_n . 85

Note(85)

$$sem(L,\Sigma,\Sigma', {\tt SymbolMapItems}) = \sigma:\Sigma \to \Sigma'$$

Note(86)

 $^{^{79}}$ NoTE: According to the intended semantics, extensions are defined for OMS O_1 , O_2 , such that O_2 is basic, this is however not the case in the current abstract syntax: see productions for ExtensionOMS

 $^{^{80}\}mathrm{Note}$: This means that L is not changed after the analysis of this OMS.

 $^{^{81}\}mathrm{Note}$ the argument should be in \mathcal{I}_2

 $^{^{82}\}mathrm{Note}$: turn all boxes up to the one with OMS into centered definitions - they are not categories, but subcases.

 $^{^{83}\}mathrm{Note}\colon$ check that it fits...

 $^{^{84}\}mathrm{N}_{\mathrm{OTE}}:$ check that it fits

 $^{^{85}\}mathrm{Note}$: to be made precise...

 $^{^{86}\,\}mathrm{N}\,\mathrm{o}_{\mathrm{TE}}$: this should be updated

True renamings are not possible without institutional logics, only the presence of non-logical symbols in a signature can be checked.

 $sem(L,\Sigma, \text{'symbol-map-items'} \ E_1 \dots E_n) = \left\{ \begin{array}{ll} \Sigma & \text{if } E_1, \dots, E_n \text{ are contained in } \Sigma \\ \text{undefined} & \text{otherwise} \end{array} \right.$

sem(Extraction)

sem(Approximation)

$$sem^T(\Gamma, L, (\Sigma, \Delta), \text{Filtering}) = (I, \Sigma', \Delta')$$

$$sem^T(\Gamma, L, (\Sigma, \Delta), select, BasicOMS) = (I, \Sigma', \Delta')$$

where $sem^T(\Gamma, L, \texttt{BasicOMS}) = (I, \Sigma'', \Delta'')$ and (Σ', Δ') is the smallest sub-theory of (Σ, Δ) that includes (Σ'', Δ'') . ⁸⁷

Note(87)

$$sem^T(\Gamma, L, (\Sigma, \Delta), \texttt{reject, BasicOMS}) = (I, \Sigma', \Delta')$$

where $sem^T(\Gamma, L, \texttt{BasicOMS}) = (I, \Sigma', \Delta''), \ \iota : \Sigma' \to \Sigma$ is the inclusion morphism and $\Delta' =$ $Sen(\iota)^{-1}(\Delta) \setminus \Delta''$.

$$sem(\Gamma, L, (\Sigma, \mathcal{M}), \texttt{ExtensionOMS}) = (\Sigma', \mathcal{M}')$$

 $sem(\Gamma, L, (\Sigma, \mathcal{M}), \text{[ConsStrength] , [ExtensionName] , ExtendingOMS}) = (\Sigma', \mathcal{M}')$ where $(\Sigma', \mathcal{M}') = sem(\Gamma, L, (\Sigma, \mathcal{M}), \text{ExtendingOMS})$

If ConsStrength is 'model-conservative' or 'implied', the semantics is only defined if each model in \mathcal{M} is the Σ -reduct of some model in \mathcal{M}' . In case that ConsStrength is 'implied', it is furthermore required that $\Sigma = \Sigma'$. If ConsStrength is 'consequence-conservative', the semantics is only defined if for each Σ -sentence φ , $\mathcal{M}' \models \varphi$ implies $\mathcal{M} \models \varphi$. If ConsStrength is 'definitional', the semantics is only defined if each model in $\mathcal M$ is the Σ -reduct of a unique model in \mathcal{M}' .

sem(QualInterfaceSignature)

$$sem(\Gamma, L, \texttt{OMSDefn}) = (\Gamma', L)$$

An OMS definition extends the global environment:

 $sem(\Gamma,L, {\it oms-defn}$, OMSName , [ConsStrength] , OMS) 88 Note(88) $= (\Gamma[\mathtt{OMSName} \mapsto sem(\Gamma, L, \mathtt{OMS})], L)$

If ConsStrength is 'conservative', the semantics is only defined if $sem(\Gamma, L, OMS) \neq$ \emptyset . If ConsStrength is 'conservative', the semantics is only defined if $sem(\Gamma, L, \text{OMS})$ is a singleton.

$$sem^{M}({\it oms-ref}$$
 , OMSRef $)=\Gamma({\it OMSRef})$

 $^{^{87}\}mathrm{Note}$: check, make formal

 $^{^{88}\}mathrm{Note}$: Should we allow for overriding existing OMS definitions? Or should <code>OMSName</code> be new?

$$sem^M(exttt{oms-ref}$$
 , OMSRef, ImportName $)=\Gamma(exttt{OMSRef})$

Note that $\Gamma(\texttt{OMSRef})$ may be undefined. That is, if a reference (IRI) to an OMS is not defined, the semantics of the enclosing DOL construct is undefined.

 sem(Symbol)

 sem(SymbolMap)

 sem(SymbolOrMap)

 sem(Term)

 sem(Sentence)

 sem(OMSName)

 sem(ExtensionRef)

 sem(LolaRef)

 sem(SyntaxRef)

L is the institute from the heterogeneous logical environment named by LogicRef.

$$sem(L, \texttt{OMSLangTrans}) = \rho$$

sem(LogicRef) = L

sem(L, named-trans, $\texttt{OMSLangTransRef}) = \rho$ where ρ is the institute comorphism from the heterogeneous logical environment named by OMSLangTransRef. This is defined only if the domain of ρ is L.

 $sem(L, \texttt{default-trans}, \texttt{LolaRef}) = \rho$ where ρ is the unique institute comorphism from the heterogeneous logical environment running from L to sem(LolaRef).

Note(89)

⁸⁹ Note: We need some "algorithm" for handling LolaRefs that are actually LanguageRefs, not LogicRefs. Suppose a translation lang1→lang2 is referenced, let e(lang) be the logic that exactly captures the expressivity of lang. For lang1→lang2 there might be a "language-side" default translation, which does not have a corresponding "logic-side" mapping at all, or whose exactly corresponding "logic-side" mapping is not the default for e(lang1)→e(lang2).

11.2.4. Semantics of OMS Mappings

$$sem(\Gamma,L, exttt{MappingDefn}) = (\Gamma',L)$$

See equations for IntprDefn, Entailment, EquivDefn, ModuleRelDefn and AlignDefn.

$$sem(\Gamma,L, exttt{IntprDefn}) = (\Gamma',L)$$

90 Note(90)

 $sem(\Gamma, L, \texttt{intrp-defn}, \texttt{IntprName}, \texttt{IntrpType}, \texttt{[LogicTranslation]}, \texttt{[SymbolMapItems]}) = (\Gamma', L)$

Note(91)

where

```
\begin{split} sem(\Gamma, L, \texttt{IntrpType}) &= ((\mathcal{I}_1, \Sigma_1, \mathcal{M}_1), (\mathcal{I}_2, \Sigma_2, \mathcal{M}_2)), \\ sem(\texttt{LogicTranslation}) &= (\Phi, \alpha, \beta) : \mathcal{I}_1 \to \mathcal{I}_2, \\ sem(L, \Phi(\Sigma_1), \Sigma_2, \texttt{SymbolMapItems}) &= \sigma : \Phi(\Sigma_1) \to \Sigma_2, \\ \Gamma' &= \Gamma[IntrpName \mapsto ((\Phi, \alpha, \beta), \sigma)]^{91} \end{split}
```

The semantics is only defined if $\beta_{\Sigma_1}(M_2|_{\sigma}) \in \mathcal{M}_1$ for each $M_2 \in \mathcal{M}_2$.

If an extra argument Conservative is present ...

$$sem(\Gamma,L, ext{refinement, IntprName, Refinement})=(\Gamma',L)$$

where $\Gamma' = \Gamma[\text{IntprName} \mapsto sem(\Gamma, L, \text{Refinement})]$

$$sem(\Gamma, L, \texttt{IntprType}) = ((\mathcal{I}_1, \Sigma_1, \mathcal{M}_1), (\mathcal{I}_2, \Sigma_2, \mathcal{M}_2))$$

$$sem(\Gamma,L, \texttt{intpr-type, OMS}_1, \texttt{OMS}_2) = ((\mathcal{I}_1, \Sigma_1, \mathcal{M}_1), (\mathcal{I}_2, \Sigma_2, \mathcal{M}_2))$$

where $sem^M(\Gamma, L, \texttt{OMS}_1) = (\mathcal{I}_1, \Sigma_1, \mathcal{M}_1)$ and $sem^M(\Gamma, L, \texttt{OMS}_2) = (\mathcal{I}_2, \Sigma_2, \mathcal{M}_2)$.

$$sem(\Gamma, L, \texttt{Refinement}) = ((I_1, I_2), (\Sigma_1, \Sigma_2), \mathcal{R})$$

$$sem(\Gamma, L, ref-oms, OMS) = ((\mathcal{I}, \mathcal{I}), (\Sigma, \Sigma), \mathcal{R})$$

where $sem(\Gamma, L, \text{OMS}) = (\mathcal{I}, \Sigma, \mathcal{M})$ and $\mathcal{R} = \{(M, M) \mid M \in \mathcal{M}\}.$

$$sem(\Gamma, L, ref-network, Network) = (G, G)$$

where $sem(\Gamma, L, \text{Network}) = G$.

 $sem(\Gamma, L, ref$ -composition, Refinement₁, Refinement₂) = $((\mathcal{I}_1, \mathcal{I}'_2), (\Sigma_1, \Sigma'_2), \mathcal{R})$

where

```
sem(\Gamma, L, \texttt{Refinement}_1) = ((\mathcal{I}_1, \mathcal{I}_2), (\Sigma_1, \Sigma_2), \mathcal{R}_1), \\ sem(\Gamma, L, \texttt{Refinement}_2) = ((\mathcal{I}_1', \mathcal{I}_2'), (\Sigma_1', \Sigma_2'), \mathcal{R}_2)
```

such that $\mathcal{I}_2 = \mathcal{I}_1'$, $\Sigma_2 = \Sigma_1'$,

and $\mathcal{M}' = \{(M_1, M_2') \mid \exists M_2 \text{ such that } (M_1, M_2) \in \mathcal{R}_1 \text{ and } (M_2, M_2') \in \mathcal{R}_2 \}.$

92 Note(92) $sem(\Gamma, L, simple-ref, OMS, RefMap, Refinement) = ((\mathcal{I}, \mathcal{I}_2), (\Sigma, \Sigma_2), \mathcal{R}')$ where $sem^M(\Gamma, L, OMS) = (\mathcal{I}, \Sigma, \mathcal{M}),$ $sem(\Gamma, L, Refinement) = ((\mathcal{I}_1, \mathcal{I}_2), (\Sigma_1, \Sigma_2), \mathcal{R}),$ $sem(\Gamma, L, (\mathcal{I}, \Sigma), (\mathcal{I}_1, \Sigma_1), \operatorname{RefMap}) = ((\Phi, \alpha, \beta) : \mathcal{I} \to \mathcal{I}_1, \sigma : \Phi(\Sigma) \to \Sigma_1),$ $\mathcal{R}' = \{ (\beta_{\Sigma}(M|_{\sigma}), N) \mid (M, N) \in \mathcal{R} \}.$ Note(93) $sem(\Gamma, L, simple-ref, Network, RefMap, Refinement) = ((\mathcal{I}, \mathcal{I}_2), (G_1'', G_2))$ where $sem^M(\Gamma, L, Network) = G_1,$ $sem(\Gamma, L, Refinement) = (G'_1, G_2),$ $sem(\Gamma, L, (\mathcal{I}, \Sigma), (\mathcal{I}_1, \Sigma_1), RefMap) = \sigma : G_1 \to G'_1,$ for each $(N_1, N_2) \in dom(\sigma)$, if $(\mathcal{I}_1, \Sigma_1, \mathcal{M}_1)$ is the label of N_1 in G_1 , $(\mathcal{I}_2, \Sigma_2, \mathcal{M}_2)$ is the label of N_2 in G_2 and $((\Phi, \alpha, \beta) : \mathcal{I}_1 \to \mathcal{I}_2, \phi : \Phi(\Sigma_1) \to \Sigma_2)$ is $\sigma((N_1, N_2))$, then \mathcal{M}_1 must include $\{\beta_{\Sigma_1}(M_2|_{\phi}) \mid M_2 \in \mathcal{M}_2\}$, and this class of models becomes the new label of N_1 in G_1'' . ⁹⁴ Note(94) $sem(\Gamma, L, (I_1, \Sigma_1), (I_2, \Sigma_2), RefMap) = (\rho, \sigma)$ $sem(\Gamma, L, (I_1, \Sigma_1), (I_2, \Sigma_2), \text{refmap-oms, LogicTranslation, SymbolMapItems}) = ((\Phi, \alpha, \beta), \sigma)$ $sem(\Gamma, L, \texttt{LogicTranslation}) = (\Phi, \alpha, \beta) : \mathcal{I}_1' \to \mathcal{I}_2'$ such that $\mathcal{I}_1' = \mathcal{I}_1$ and $\mathcal{I}_2' = \mathcal{I}_2$ and $sem(L,\Phi(\Sigma_1),\Sigma_2, {\tt SymbolMapItems}) = \sigma:\Phi(\Sigma_1) \to \Sigma_2$ 95 Note(95) $sem(\Gamma, L, G_1, G_2, \texttt{RefMap}) = \sigma: G_1 \to G_2$ $sem(\Gamma, L, G_1, G_2, refmap-network, NodeMap_1, \dots, NodeMap_n) = \sigma$ $sem(\Gamma, L, G_1, G_2, NodeMap_1) = (OMSName_1^1, OMSName_2^1, \rho_1, \sigma_1), \dots$ $sem(\Gamma, L, G_1, G_2, NodeMap_n) = (OMSName_1^n, OMSName_2^n, \rho_n, \sigma_n)$ and $\sigma = \{(\text{OMSName}_1^i, \text{OMSName}_2^i) \mapsto (\rho_i, \sigma_i)\}_{i=1,\dots,n}.$ $sem(\Gamma, L, G_1, G_2, NodeMap) = (OMSName_1, OMSName_2, \rho, \sigma)$ $^{90}\,\mathrm{N}\,\mathrm{ote}\colon$ Q-AUT: Optional [<code>Conservative</code>] argument is missing. $^{91}\mathrm{Note}$ see what else you need here ⁹²Note: composition of refinements of networks $^{93}{\rm N}\,{\rm {\tiny OTE}}\colon$ this is missing from the syntax... ⁹⁴Note: require injectivity!

 $^{95}\mathrm{Note}$: the logic is no longer L, but it's the target of the logic translation. check everywhere

 $sem(\Gamma, L, G_1, G_2, \texttt{node-map}, \texttt{OMSName}_1, \texttt{OMSName}_2$, LogicTranslation , SymbolMapItems) = (OMSName $_1$, OMSName $_2$, ρ , σ)

where $(\mathcal{I}_1, \Sigma_1, \mathcal{M}_1)$ is the label of <code>OMSName1</code> in G_1 , $(\mathcal{I}_2, \Sigma_2, \mathcal{M}_2)$ is the label of <code>OMSName2</code> in G_2 , $sem(\Gamma, L$, <code>LogicTranslation</code>) $= \rho : \mathcal{I}_1 \to \mathcal{I}_2$, $\rho = (\Phi, \alpha, \beta)$, $sem(L, \Phi(\Sigma_1), \Sigma_2$, <code>SymbolMapItems</code>) $= \sigma : \Phi(\Sigma_1) \to \Sigma_2$.

$$sem(\Gamma, L, \texttt{Entailment}) = (\Gamma', L)$$

 $sem(\Gamma, L, \texttt{entailment}, \texttt{EntailmentName}, \texttt{EntailmentType}) = (\Gamma', L)$ where $\Gamma' = \Gamma[EntailmentName \mapsto sem(\Gamma, L, \texttt{EntailmentType})].$

$$sem(\Gamma, L, \texttt{EntailmentType}) = (\mathcal{I}, \Sigma, \mathcal{M}_1, \mathcal{M}_2)$$

 $sem(\Gamma,L,\texttt{oms-oms-entailment, OMS}_1, \texttt{OMS}_2) = (\mathcal{I},\Sigma,\mathcal{M}_1,\mathcal{M}_2)$ where $sem(\Gamma,L,\texttt{OMS}_1) = (\mathcal{I},\Sigma,\mathcal{M}_1),$ $sem(\Gamma,L,\texttt{OMS}_2) = (\mathcal{I},\Sigma,\mathcal{M}_2),$ and $\mathcal{M}_2 \subseteq \mathcal{M}_1.$

Note(96)

$$sem(\Gamma, L, exttt{EquivDefn}) = (\Gamma', L)$$

Note (97)

 $sem(\Gamma,L,\text{'equiv-defn'}$, EquivName , ('equiv-type' O_1 O_2) $O_3)=(\Gamma[\text{EquivName}\mapsto (\Sigma_1,\Sigma_2,\Sigma_3)],L)$ where

- $(\Sigma_1, \mathcal{M}_1) = sem^M(\Gamma, L, O_1);$
- $(\Sigma_2, \mathcal{M}_2) = sem^M(\Gamma, L, O_2);$
- $(\Sigma_3, \mathcal{M}_3) = sem^M(\Gamma, L, O_3);$
- the semantics is defined only if for $i=1,2,\ \Sigma_i\leq \Sigma_3$ and each model in \mathcal{M}_i can be uniquely expanded to a model in \mathcal{M}_3 .

$$sem(\Gamma,L, exttt{ModuleRelDefn})=(\Gamma',L')$$

 $sem(\Gamma,L, \texttt{module-defn}, \texttt{ModuleName}, \texttt{Conservative}, \texttt{ModuleType}, \texttt{InterfaceSignature}) = (\Gamma',L)$

where

$$\begin{split} sem(\Gamma, L, \texttt{ModuleType}) &= ((\mathcal{I}_1, \Sigma_1, \Delta_1), (\mathcal{I}_2, \Sigma_2, \Delta_2)) \\ sem(\Gamma, L, \Sigma_2, \texttt{InterfaceSignature}) &= \Sigma \text{ such that } \Sigma = \Sigma_1 \\ \Gamma' &= \Gamma[\texttt{ModuleName} \mapsto (\mathcal{I}, \Sigma_1, \Delta_1, \Sigma_2, \Delta_2)]. \end{split}$$

Note(98)

$$sem(\Gamma, L, \texttt{AlignDefn}) = (\Gamma', L)$$

⁹⁶ Note: networks left

 $^{^{97}\,\}mathrm{N}\,\mathrm{o}_{\mathrm{TE}}$: in the WOMO paper the OMS can be heterogeneous

 $^{^{98}\}mathrm{Note}\colon$ should the conservativity be mandatory?

```
sem(\Gamma, L, align-defn, AlignName, AlignCard, AlignType, AlignSem,
Corresps) = (\Gamma', L')
    where sem(\Gamma, L, \text{AlignType}) = ((\mathcal{I}_1, \Sigma_1, \Delta_1), (\mathcal{I}_2, \Sigma_2, \Delta_2)) and
\Gamma' = \Gamma[\texttt{AlignType} \mapsto sem(\Gamma, L, (\mathcal{I}_1, \Sigma_1, \Delta_1), (\mathcal{I}_2, \Sigma_2, \Delta_2), \texttt{AlignCard}, \texttt{AlignSem}, \texttt{Corresps})]
                                    sem(\Gamma, L, \texttt{AlignType}) = ((\mathcal{I}_1, \Sigma_1, \Delta_1), (\mathcal{I}_2, \Sigma_2, \Delta_2))
                     sem(\Gamma, L, align-type, OMS_1, OMS_2) = ((\mathcal{I}_1, \Sigma_1, \Delta_1), (\mathcal{I}_2, \Sigma_2, \Delta_2))
    where sem^T(\Gamma, L, \text{OMS}_1) = (\mathcal{I}_1, \Sigma_1, \Delta_1) and sem^T(\Gamma, L, \text{OMS}_2) = (\mathcal{I}_2, \Sigma_2, \Delta_2).
    sem(\Gamma, L, (\mathcal{I}_1, \Sigma_1, \Delta_1), (\mathcal{I}_2, \Sigma_2, \Delta_2), \text{AlignCard, AlignSem, {Corresp}}) = WDiag
       sem(\Gamma, L, (\mathcal{I}_1, \Sigma_1, \Delta_1), (\mathcal{I}_2, \Sigma_2, \Delta_2), \text{AlignCard, AlignSem}, C_1, \dots, C_n) = WDiag
    where
(\mathcal{I}'_1, \Sigma'_1, \Delta'_1) = sem(\Gamma, L, (\mathcal{I}_1, \Sigma_1, \Delta_1), \text{AlignSem}),
(\mathcal{I}_2',\Sigma_2',\Delta_2')=sem(\Gamma,L,(\mathcal{I}_2,\Sigma_2,\Delta_2), 	ext{AlignSem}),
WDiag = sem(\Gamma, L, (\mathcal{I}'_1, \Sigma'_1, \Delta'_1), (\mathcal{I}'_2, \Sigma'_2, \Delta'_2), \text{AlignCard, AlignSem}, C_1, \ldots, C_n).
                                          sem(\Gamma, L, (\mathcal{I}, \Sigma, \Delta), AlignSem) = (\mathcal{I}', \Sigma', \Delta')
sem(\Gamma, L, (\mathcal{I}, \Sigma, \Delta), \texttt{AlignSem}) = \begin{cases} (\mathcal{I}, \Sigma, \Delta) & \text{if } \texttt{AlignSem} = \texttt{global-domain} \\ relativize_{\mathcal{I}}((\Sigma, \Delta)) & \text{otherwise} \end{cases}
      sem(\Gamma, L, (\mathcal{I}_1, \Sigma_1, \Delta_1), (\mathcal{I}_2, \Sigma_2, \Delta_2), \text{AlignCard, AlignSem}, C_1, \dots, C_n) = WDiag
    sem(\Gamma, L, (\mathcal{I}_1, \Sigma_1, \Delta_1), (\mathcal{I}_2, \Sigma_2, \Delta_2), \text{AlignCard, AlignSem}, C_1, \dots, C_n) = WDiag
    where
    99
                                                                                                                                                                             Note(99)
    WDiag = buildWDiagram((\mathcal{I}'_1, \Sigma''_1, \emptyset), (\mathcal{I}'_2, \Sigma''_2, \emptyset), (\mathcal{I}_B, \Sigma_B, \Delta_B), \iota_1, \iota_2, \sigma_1, \sigma_2).
```

11.2.5. Semantics of queries

 $egin{aligned} sem(QueryRelatedDefn) \ \hline sem(QueryDefn) \ \hline sem(SubstDefn) \ \hline sem(ResultDefn) \ \hline \end{aligned}$

 $^{^{99}\}mathrm{N}\,\mathrm{o}_{\mathrm{TE}}:$ all algorithm goes here...

11.3. OMS language translations

The concept of OMS language translation has been formalized as institute comorphism. Provide some examples special cases to be described

12. Keyword index

/to be supplemented in the final version/

Annex

A. Annex (normative): RDF vocabulary for describing OMS languages conforming with DOL

This annex specifies an RDF vocabulary, formalized in RDFS W3C/TR REC-rdf-schema:2004, for describing OMS languages that conform with DOL, and their features, including logics and serializations. This vocabulary shares its namespace (http://purl.net/dol/1.0/rdf#) with the DOL RDF vocabulary for serializing DOL OMS (cf. annex ??). 100

Note(100)

The tables in this annex list the classes and properties of the RDF vocabulary for describing OMS languages. All class and properties are assumed to be in the DOL RDF namespace unless stated otherwise.

Table A.1 lists the classes of the RDF vocabulary for describing OMS languages. Each row of the table translates into the following RDF triples (given in Turtle serialization):¹⁰¹

Note(101)

```
_:class rdf:type rdfs:Class; rdfs:comment "documentation" .
```

Table A.1.: Classes of the RDF vocabulary for describing OMS languages

Class	documentation
OMSLanguage	an OMS language
Logic	a logic that defines the semantics of an OMS language
Serialization	a serialization of an OMS language

Table A.2 lists the properties of the RDF vocabulary for describing OMS languages. Each row of the table translates into the following RDF triples (given in Turtle serialization):

```
_:property rdf:type rdf:Property;
rdfs:domain _:domain;
rdfs:range _:range;
rdfs:comment "documentation" .
```

Note(102)

The vocabulary described above has been integrated into the LoLa ontology, see $\verb|https://github.com/ontohub/OOR_Ontohub_API/blob/master/lola/ontology/dol-rdf.om/Notal(103)| (103)| (103)| (103)| (103)| (103)| (103)| (103)| (103)| (103)| (103)| (103)| (103)| (103)| (103)| (103)| (103)| (103)| (103)| (103)| (103)| (103)| (103)| (103)| (103)| (103)| (103)| (103)| (103)| (103)| (103)| (103)| (103)| (103)| (103)| (103)| (103)| (103)| (103)| (103)| (103)| (103)| (103)| (103)| (103)| (103)| (103)| (103)| (103)| (103)| (103)| (103)| (103)| (103)| (103)| (103)| (103)| (103)| (103)| (103)| (103)| (103)| (103)| (103)| (103)| (103)| (103)| (103)| (103)| (103)| (103)| (103)| (103)| (103)| (103)| (103)| (103)| (103)| (103)| (103)| (103)| (103)| (103)| (103)| (103)| (103)| (103)| (103)| (103)| (103)| (103)| (103)| (103)| (103)| (103)| (103)| (103)| (103)| (103)| (103)| (103)| (103)| (103)| (103)| (103)| (103)| (103)| (103)| (103)| (103)| (103)| (103)| (103)| (103)| (103)| (103)| (103)| (103)| (103)| (103)| (103)| (103)| (103)| (103)| (103)| (103)| (103)| (103)| (103)| (103)| (103)| (103)| (103)| (103)| (103)| (103)| (103)| (103)| (103)| (103)| (103)| (103)| (103)| (103)| (103)| (103)| (103)| (103)| (103)| (103)| (103)| (103)| (103)| (103)| (103)| (103)| (103)| (103)| (103)| (103)| (103)| (103)| (103)| (103)| (103)| (103)| (103)| (103)| (103)| (103)| (103)| (103)| (103)| (103)| (103)| (103)| (103)| (103)| (103)| (103)| (103)| (103)| (103)| (103)| (103)| (103)| (103)| (103)| (103)| (103)| (103)| (103)| (103)| (103)| (103)| (103)| (103)| (103)| (103)| (103)| (103)| (103)| (103)| (103)| (103)| (103)| (103)| (103)| (103)| (103)| (103)| (103)| (103)| (103)| (103)| (103)| (103)| (103)| (103)| (103)| (103)| (103)| (103)| (103)| (103)| (103)| (103)| (103)| (103)| (103)| (103)| (103)| (103)| (103)| (103)| (103)| (103)| (103)| (103)| (103)| (103)| (103)| (103)| (103)| (103)| (103)| (103)| (103)| (103)| (103)| (103)| (103)| (103)| (103)| (103)| (103)| (103)| (103)| (103)| (103)| (103)| (103)| (103)| (103)| (103)| (103)| (103)| (103)| (1$

¹⁰⁰ Note: FYI: given its light weight I think that makes sense. It doesn't rule out extensions to OWL (or even DOL) anyway.

¹⁰¹Note: TODO: also cover rdfs:subClassOf (once we have such cases)

¹⁰² Note: Q-AUT: we need to define "sublogic" as a term – how? I guess that would include the notion of an "OWL profile"

 $^{^{103}{}m Note}$: cite paper

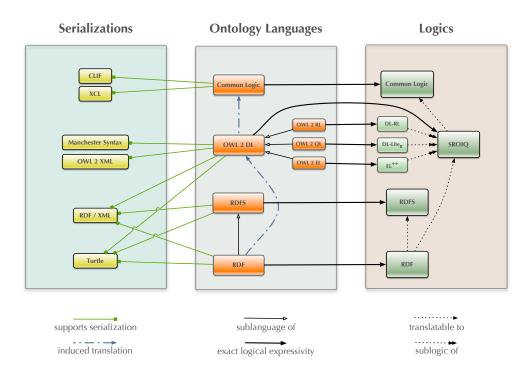


Figure A.1.: Subset of the OntoIOp registry, shown as an RDF graph

Table A.2.: Properties of the RDF vocabulary for describing OMS languages

100010 111211 1 1 0	percies or one repr	rocastary for describing office fainguages
Property documentation	domain	range
subLogicOf The subject is a sub	Logic logic of the object	Logic
supportsLogic The subject OMS la	0 0	Logic tics specified in terms of the object logic.
specifiesSemantics0 The subject logic is supportsLogic.	•	OMSLanguage semantics of the object OMS language; inverse of
OMS in the subject the serialization sho serialized in XML" a serialized in OWL/X	ould be as specific as and "Common Logic	n be serialized in the object serialization. Note that is possible, i.e. one should not say that "OWL can be can be serialized in XML", but instead "OWL can be ogic can be serialized in XCL", taking into account tha
serializes The subject logic is supportsSerializatio		OMSLanguage semantics of the object OMS language; inverse o

LoLa also comprises properties of translations preserving more and more of the semantics.

B. Annex (normative): Conformance of OWL 2 with DOL

The semantic conformance of OWL 2 (as specified in W3C/TR REC-owl2-syntax:2009) with DOL is established in [34].

The OWL/XML serialization satisfies the criteria for XML conformance. The mapping of OWL 2 to RDF graphs satisfies the criteria for RDF conformance $^{\rm 104}$. The OWL 2 Manchester syntax satisfies the criteria for text conformance. $^{\rm 105}$

Note(104) Note(105)

OWL can be formalized as an institute as follows:

Definition 10 OWL **2 DL**. OWL 2 DL is the description logic (DL) based fragment of the web ontology language OWL 2. We start with the simple description logic \mathcal{ALC} , and then proceed to the more complex description logic \mathcal{SROIQ} which is underlying OWL 2 DL. Signatures of the description logic \mathcal{ALC} consist of a set \mathcal{A} of atomic concepts, a set \mathcal{R} of roles and a set \mathcal{I} of individual constants. The partial order on signatures is defined as component wise inclusion. Models are first-order structures $I=(\Delta^I, I)$ with universe Δ^I that interpret concepts as unary and roles as binary predicates (using I). $I_1 \leq I_2$ if I0 if I1 if I1 if I2 if I3 and all concepts and roles of I3 are subconcepts and subroles of those in I3. Sentences are subsumption relations I3 between concepts, where concepts follow the grammar I36

Note(106)

$$C ::= \mathcal{A} \mid \top \mid \bot \mid C_1 \sqcup C_2 \mid C_1 \sqcap C_2 \mid \neg C \mid \forall R.C \mid \exists R.C$$

These kind of sentences are also called TBox sentences. Sentences can also be ABox sentences, which are membership assertions of individuals in concepts (written a:C for $a\in\mathcal{I}$) or pairs of individuals in roles (written R(a,b) for $a,b\in\mathcal{I},R\in\mathcal{R}$). Satisfaction is the standard satisfaction of description logics.

The logic SROIQ [23], which is the logical core of the Web Ontology Language OWL 2 DL¹, extends ALC with the following constructs: (i) complex role inclusions such as $R \circ S \sqsubseteq S$ as well as simple role hierarchies such as $R \sqsubseteq S$, assertions for symmetric, transitive, reflexive, asymmetric and disjoint roles (called RBox sentences, denoted by SR), as well as the construct $\exists R.Self$ (collecting the set of 'R-reflexive points'); (ii) nominals, i.e. concepts of the form $\{a\}$, where $a \in \mathcal{I}$ (denoted by \mathcal{O}); (iii) inverse roles (denoted by \mathcal{I}); qualified and unqualified number restrictions (\mathcal{Q}). For details on the rather complex grammatical restrictions for SROIQ (e.g. regular role inclusions, simple roles) compare [23].

OWL profiles are syntactic restrictions of OWL 2 DL that support specific modeling and reasoning tasks, and which are accordingly based on DLs with appropriate computational properties. Specifically, OWL 2 EL is designed for ontologies containing large numbers of concepts or relations, OWL 2 QL to support query answering over large amounts of data, and OWL 2 RL to support scalable reasoning using rule languages (EL, QL, and RL for short).

 $^{^{104}{}m N\,o\, ext{TE}}$: This is not exactly true, as some things, e.g. imports, cannot be identified.

 $^{^{105}\}mathrm{N}_{\mathrm{OTE}}$: also need conformance propositional logic; use PL "profile" of the CASL "IFIP standard"

¹⁰⁶Note: Q-AUT: This grammar should also be adapted to ISO EBNF.

¹See also http://www.w3.org/TR/owl2-overview/

B. Annex (normative): Conformance of OWL 2 with DOL

We sketch the logic \mathcal{EL} which is underlying the EL profile.² \mathcal{EL} is a syntactic restriction of \mathcal{ALC} to existential restriction, concept intersection, and the top concept:

$$C ::= \mathcal{A} \mid \top \mid C_1 \sqcap C_2 \mid \exists R.C$$

Note that \mathcal{EL} does not have disjunction or negation, and is therefore a sub-Boolean logic.

 $^{^2}To$ be exact, EL adds various 'harmless' expressive means and syntactic sugar to \mathcal{EL} resulting in the DL \mathcal{EL} ++.

C. Annex (normative): Conformance of Common Logic with DOL

The semantic conformance of Common Logic (as specified in ISO/IEC 24707:2007) with DOL is established in [34].

The XCF dialect of Common Logic has a serialization that satisfies the criteria for XML conformance. The CLIF dialect of Common Logic has a serialization that satisfies the criteria for text conformance.

Common Logic can be defined as an institute as follows:

Definition 11 *Common Logic.* A common logic signature Σ (called vocabulary in Common Logic terminology) consists of a set of names, with a subset called the set of discourse names, and a set of sequence markers. An inclusion of signatures needs to fulfill the requirement that a name is a discourse name in the smaller signature if and only if it is one in the larger signature. A Σ -model I = (UR, UD, rel, fun, int) consists of a set UR, the universe of reference, with a non-empty subset $UD \subseteq UR$, the universe of discourse, and four mappings:

- rel from UR to subsets of $UD^* = \{ \langle x_1, \dots, x_n \rangle | x_1, \dots, x_n \in UD \}$ (i.e., the set of finite sequences of elements of UD);
- fun from UR to total functions from UD^* into UD;
- int from names in Σ to UR, such that int(v) is in UD if and only if v is a discourse name;
- seq from sequence markers in Σ to UD^* .

A Σ -sentence is a first-order sentence, where predications and function applications are written in a higher-order like syntax: t(s). Here, t is an arbitrary term, and s is a sequence term, which can be a sequence of terms $t_1 \dots t_n$, or a sequence marker. A predication t(s) is interpreted by evaluating the term t, mapping it to a relation using rel, and then asking whether the sequence given by the interpretation s is in this relation. Similarly, a function application t(s) is interpreted using fun. Otherwise, interpretation of terms and formulae is as in first-order logic. A further difference is the presence of sequence terms (namely sequence markers and juxtapositions of terms), which denote sequences in UD^* , with term juxtaposition interpreted by sequence concatenation. Note that sequences are essentially a non-first-order feature that can be expressed in second-order logic.

Model reducts are defined in the following way: Given a signature inclusion $\Sigma' \leq \Sigma$ and a Σ -model $I = (\mathit{UR}, \mathit{UD}, \mathit{rel}, \mathit{fun}, \mathit{int}), I|_{\Sigma'} = (\mathit{UR'}, \mathit{UD}, \mathit{rel'}, \mathit{fun'}, \mathit{int'})$ is defined by

- UR' is the restriction of UR to those elements satisfying the following conditions:
 - 1. they are not in the universe of discourse UD;
 - 2. they are the interpretation (according to int) of a non-discourse name in Σ ;
 - 3. they are not the interpretation (according to int) of a non-discourse name in Σ' .
- rel' is rel restricted to UR';
- fun' is fun restricted to UR';

C. Annex (normative): Conformance of Common Logic with DOL

• int' is int restricted to Σ' .

Note that with this notion of reduct, extensions commonly understood as definitions in segregated dialects of Common Logic are indeed both definitional and conservative extensions.

107

Note(107)

We call the restriction of CL to sentence without sequence markers CL -.

 $^{1\}overline{107}\,\mathrm{Note}$: Ordering on models! Universes agree, $fun_1(x) = fun_2(x),\ rel_1(x) \subseteq rel_2(x),\ int_1(n) = int_2(n)$

D. Annex (normative): Conformance of RDF and RDFS with DOL

The semantic conformance of RDFS (as specified in W3C/TR REC-rdf-schema:2004) with DOL is established in [34].

The way of representing RDFS ontologies as RDF graphs satisfies the criteria for RDF conformance.

Definition 12 (RDF and RDFS) Following [30], we define the institutions for the Resource Description Framework (RDF) and RDF-Schema (RDFS), respectively. These are based on a logic called bare RDF (SimpleRDF), which consists of triples only (without any predefined resources).

A signature $\mathbf{R_s}$ in SimpleRDF is a set of resource references. For $sub, pred, obj \in \mathbf{R_s}$, a triple of the form (sub, pred, obj) is a sentence in SimpleRDF, where sub, pred, obj represent subject name, predicate name, object name, respectively. An $\mathbf{R_s}$ -model $M = \langle R_m, P_m, S_m, EXT_m \rangle$ consists of a set R_m of resources, a set $P_m \subseteq R_m$ of predicates, a mapping function $S_m : \mathbf{R_s} \to R_m$, and an extension function $EXT_m : P_m \to \mathcal{P}(R_m \times R_m)$ mapping every predicate to a set of pairs of resources. Satisfaction is defined as follows:

$$\mathfrak{M} \models_{\mathbf{R}_{\mathbf{S}}} (sub, pred, obj) \Leftrightarrow (S_m(sub), (S_m(obj)) \in EXT_m(S_m(pred)).$$

Both RDF and RDFS are built on top of SimpleRDF by fixing a certain standard vocabulary both as part of each signature and in the models. Actually, the standard vocabulary is given by a certain theory. In case of RDF, it contains e.g. resources rdf:type and rdf:Property and rdf:subject, and sentences like, e.g. (rdf:type, rdf:type, rdf:Property), and (rdf:subject, rdf:type, rdf:Property).

Note(108)

In the models, the standard vocabulary is interpreted with a fixed model. Moreover, for each RDF-model $M = \langle R_m, P_m, S_m, EXT_m \rangle$, if $p \in P_m$, then it must hold $(p, S_m(rdf: Property)) \in INTERPRETATION EXT_m(rdf: type)$. For RDFS, similar conditions are formulated (here, for example also the subclass relation is fixed).

In the case of RDFS, the standard vocabulary contains more elements, like rdf:domain, rdf:range, rdf:Resource, rdf:Literal, rdf:Datatype, rdf:Class, rdf:subClassOf, rdf:subPropertyOf, rdf:member, rdf:Container, rdf:ContainerMembershipProperty.

There is also OWL full, an extension of RDFS with resources like owl:Thing and owl:oneOf, tailored towards the representation of OWL.

 $^{^{108}{\}rm N}_{\rm\,OTE}{:}\,$ Refer to the RDF standard here.

E. Annex (normative): Conformance of UML class diagrams DOL

F. Annex (normative): Conformance of CASL with DOL

G. Annex (normative): A Core Logic Graph

This annex provides a core graph of logics and translations, covering those OMS languages whose conformance with DOL is established in the preceding, normative annexes (OWL 2 in annex B, Common Logic in annex C, and RDFS in annex D). The graph is shown in Figure G.1. Its nodes refer to the following OMS languages and profiles:

- RDF W3C/TR REC-rdf-concepts:2004
- RDFS W3C/TR REC-rdf-schema:2004
- EL, QL, RL (all being profiles of OWL) W3C/TR REC-owl2-profiles:2009
- OWL W3C/TR REC-owl2-syntax:2009
- CL (Common Logic) ISO/IEC 24707:2007

The translations are specified in [34]. 109

Note(109)

Note(110)

The list of chosen logics includes those ones required as mandatory ones in the RFP. Since these are only ontology and modeling languagegs, also a specification language is included, namely the Common Algebraic Specification Language (CASL). The list of translations comprises standard translations from the literature, as well as further translations that are considered useful for logical interoperability.

G.1. EL \rightarrow OWL and $\mathcal{EL} + + \rightarrow \mathcal{SROIQ}(D)$

EL \to OWL is the sublanguage inclusion obtained by the syntactic restriction according to the definition of EL, see W3C/TR REC-owl2-profiles:2009. Since by definition, $\mathcal{EL}++$ is a syntactic restriction of $\mathcal{SROIQ}(D)$, $\mathcal{EL}++\to \mathcal{SROIQ}(D)$ is the corresponding sublogic inclusion.

G.2. $QL \to OWL$ and $DL\text{-Lite}_R \to \mathcal{SROIQ}(D)$

QL \to OWL is the sublanguage inclusion obtained by the syntactic restriction according to the definition of QL, see W3C/TR REC-owl2-profiles:2009. Since by definition, DL-Lite $_R$ is a syntactic restriction of $\mathcal{SROIQ}(D)$, DL-Lite $_R \to \mathcal{SROIQ}(D)$ is the corresponding sublogic inclusion.

¹⁰⁹Note: TODO: Provide linear syntax here (as in the paper)

 $^{^{110}\}mathrm{Note}$: FYI: We need this in order to be able to say something about default translations, and about establishing conformance by translation to a language that already conforms.

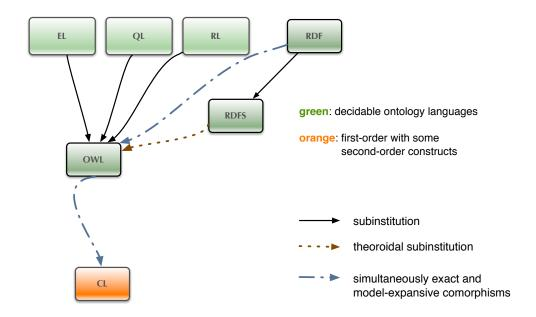


Figure G.1.: Translations between conforming OMS languages (normative)

G.3. $RL \to OWL$ and $RL \to \mathcal{SROIQ}(D)$

RL o OWL is the sublanguage inclusion obtained by the syntactic restriction according to the definition of RL, see W3C/TR REC-owl2-profiles:2009. Since by definition, RL is a syntactic restriction of $\mathcal{SROIQ}(D)$, $RL o \mathcal{SROIQ}(D)$ is the corresponding sublogic inclusion.

G.4. SimpleRDF \rightarrow RDF

SimpleRDF \rightarrow RDF is an obvious inclusion, except that SimpleRDF resources need to be renamed if they happen to have a predefined meaning in RDF. The model translation needs to forget the fixed parts of RDF models, since this part can always reconstructed in a unique way, we get an isomorphic model translation.

G.5. RDF \rightarrow RDFS

This is entirely analogous to SimpleRDF \rightarrow RDF.

G.6. SimpleRDF $\rightarrow \mathcal{SROIQ}(D)$

Note(111)

A SimpleRDF signature is translated to $\mathcal{SROIQ}(D)$ by providing a class P and three roles $sub,\ pred$ and obj (these reify the extension relation), and one individual per SimpleRDF resource. A SimpleRDF triple (s,p,o) is translated to the \mathcal{SROIQ} (D) sentence

$$\top \sqsubseteq \exists U.(\exists sub.\{s\} \sqcap \exists pred.\{p\} \sqcap \exists obj.\{o\}).$$

From an \mathcal{SROIQ} (D) model \mathcal{I} , obtain a SimpleRDF model by inheriting the universe and the interpretation of individuals (then turned into resources). The interpretation $P^{\mathcal{I}}$ of P gives P_m , and EXT_m is obtained by de-reifying, i.e.

$$EXT_m(x) := \{(y, z) | \exists u.(u, x) \in pred^{\mathcal{I}}, (u, y) \in sub^{\mathcal{I}}, (u, z, y) \in sub^{\mathcal{I}}\}.$$

 $\mathsf{RDF} \to \mathcal{SROIQ}(D)$ is defined similarly. The theory of RDF built-ins is (after translation to \mathcal{SROIQ} (D)) added to any signature translation. This ensures that the model translation can add the built-ins.

G.7. OWL $\rightarrow FOL$

G.7.1. Translation of Signatures

 $\Phi((\mathbf{C}, \mathbf{R}, \mathbf{I})) = (F, P)$ with

- function symbols: $F = \{a^{(1)} | a \in I\}$
 - predicate symbols $P = \{A^{(1)} | A \in \mathbf{C}\} \cup \{R^{(2)} | R \in \mathbf{R}\}$

G.7.2. Translation of Sentences

Concepts are translated as follows:

- $\alpha_x(A) = A(x)$
- $\alpha_x(\neg C) = \neg \alpha_x(C)$
- $\alpha_x(C \sqcap D) = \alpha_x(C) \land \alpha_x(D)$
- $\alpha_x(C \sqcup D) = \alpha_x(C) \vee \alpha_x(D)$
- $\alpha_x(\exists R.C) = \exists y.(R(x,y) \land \alpha_y(C))$
- $\alpha_x(\exists U.C) = \exists y.\alpha_y(C)$
- $\alpha_x(\forall R.C) = \forall y.(R(x,y) \to \alpha_y(C))$
- $\alpha_x(\forall U.C) = \forall y.\alpha_y(C)$
- $\alpha_x(\exists R.\mathsf{Self}) = R(x,x)$
- $\alpha_x (\leq nR.C) = \forall y_1, \dots, y_{n+1}. \bigwedge_{i=1,\dots,n+1} (R(x,y_i) \land \alpha_{y_i}(C)) \to \bigvee_{1 \leq i \leq j \leq n+1} y_i = y_j$
- $\alpha_x(\geq nR.C) = \exists y_1, \dots, y_n. \bigwedge_{i=1,\dots,n} (R(x,y_i) \land \alpha_{y_i}(C)) \land \bigwedge_{1 \leq i < j \leq n} y_i \neq y_j$
- $\alpha_x(\{a_1, \dots a_n\}) = (x = a_1 \vee \dots \vee x = a_n)$

 $^{^{111}\}mathrm{Note}$: This translation is not really useful. Consider the RDF-OWL-reduct construction instead.

For inverse roles R^- , $R^-(x,y)$ has to be replaced by R(y,x), e.g.

$$\alpha_x(\exists R^-.C) = \exists y.(R(y,x) \land \alpha_y(C))$$

This rule also applies below.

Sentences are translated as follows:

- $\alpha_{\Sigma}(C \sqsubseteq D) = \forall x. (\alpha_x(C) \to \alpha_x(D))$
- $\alpha_{\Sigma}(a:C) = \alpha_x(C)[a/x]^1$
- $\alpha_{\Sigma}(R(a,b)) = R(a,b)$
- $\alpha_{\Sigma}(R \sqsubseteq S) = \forall x, y.R(x,y) \rightarrow S(x,y)$
- $\alpha_{\Sigma}(R_1; \ldots; R_n \sqsubseteq R) = \forall x, y.(\exists z_1, \ldots z_{n-1}.R_1(x, z_1) \land R_2(z_1, z_2) \land \ldots \land R_n(z_{n-1}, y)) \rightarrow R(x, y)$
- $\alpha_{\Sigma}(\mathsf{Dis}(R_1,R_2)) = \neg \exists x,y.R_1(x,y) \land R_2(x,y)$
- $\alpha_{\Sigma}(\mathsf{Ref}(R)) = \forall x.R(x,x)$
- $\alpha_{\Sigma}(\operatorname{Irr}(R)) = \forall x. \neg R(x, x)$
- $\alpha_{\Sigma}(\mathsf{Asy}(R)) = \forall x, y.R(x,y) \rightarrow \neg R(y,x)$
- $\alpha_{\Sigma}(\mathsf{Tra}(R)) = \forall x, y, z. R(x, y) \land R(y, z) \rightarrow R(x, z)$

G.7.3. Translation of Models

• For $M' \in \mathsf{Mod}^{FOL}(\Phi\Sigma)$ define $\beta_{\Sigma}(M') := (\Delta, \cdot^I)$ with $\Delta = |M'|$ and $A^I = M'_A, a^I = M'_a, R^I = M'_R$.

Proposition 13 $C^{\mathcal{I}} = \left\{ m \in M'_{Thing} | M' + \{x \mapsto m\} \models \alpha_x(C) \right\}$

Proof. By Induction over the structure of C.

- $A^{\mathcal{I}} = M'_A = \left\{ m \in M'_{Thing} | M' + \{x \mapsto m\} \models A(x) \right\}$
- $(\neg C)^{\mathcal{I}} = \Delta \backslash C^{\mathcal{I}} = \stackrel{I.H.}{\Delta} \backslash \{m \in M'_{Thing} | M' + \{x \mapsto m\} \models \alpha_x(C)\} = \{m \in M'_{Thing} | M' + \{x \mapsto m\} \models \neg \alpha_x(C)\}$

The satisfaction condition holds as well.

G.8. OWL \rightarrow CL

¹Replace x by a.

H. Annex (informative): Extended Logic Graph

This annex extends the graph of logics and translations given in annex G by a list of OMS language whose conformance with DOL will be established through the registry. The graph is shown in Figure H.1. Its nodes are included in the following list of OMS languages and profiles (in addition to those mentioned in annex G):

- PL (propositional logic)
- SimpleRDF (RDF triples without a reserved vocabulary)
- OBO^{OWL} and OBO1.4
- RIF (Rule Interchange Format)
- EER (Enhanced Entity-Relationship Diagrams)
- Datalog
- ORM (object role modeling)
- · the meta model of schema.org
- UML (Unified Modeling Language), with possibly different logics according to different UML semantics¹¹²

Note(112)

- SKOS (Simple Knowledge Organization System)
- FOL= (untyped first-order logic, as used for the TPTP format)
- F-logic

The actual translations are specified in [34].

Note(113)

 $^{^{112}\}mathrm{Note}$: This should probably distinguish between class diagrams and others, since UML class diagrams are already covered in another annex.

 $^{^{113}\}mathrm{Note}$: TODO: Provide linear syntax here (as in the paper). TM: what do you mean by this?

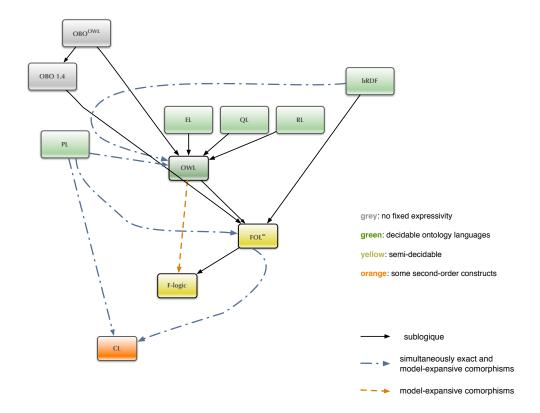


Figure H.1.: Translations between conforming OMS languages (extended) $\,$

I. Annex (informative): Example Uses of all DOL Constructs

115	Note(1:			
	Top-level declaration	Examples		
	language IRI	Alignments, Publications		
	logic IRI	Alignments, Mereology		
	serialization IRI	Alignments, Mereology		
	PrefixMap	Mereology		
	ontology IRI = OMS end	Alignments, Mereology		
	ontology IRI = %mcons OMS end	Mereology		
	interpretation IRI : OMS to OMS = Symbol -> Symbol	Mereology		
	interpretation IRI : OMS to OMS = %cons Symbol -> Symbol	No e(115)		
	interpretation IRI : OMS to OMS = translation IRI	Mereology		
	equivalence IRI : OMS <-> OMS = OMS end	Algebra		
	module IRI : OMS of OMS for Symbols			
	module IRI %ccons : OMS of OMS for Symbols			
	alignment IRI : OMS to OMS end			
	alignment IRI 1 : OMS to OMS end			
	alignment IRI ? : OMS to OMS end			
	alignment IRI + : OMS to OMS end			
	alignment IRI * : OMS to OMS end			
	alignment IRI : OMS to OMS = Correspondences	Alignments		

 $^{114 \}mathrm{N}_{\mathrm{OTE}}$: the uses cases in the RFP should be reused and worked into DOL examples

 $^{^{115}\}mathrm{N}\,\mathrm{o}{\,\mathrm{TE}}$: Q-AUT: Should we have another column here that refers to the abstract syntax?

OMS		
OMS notation	Examples	
BasicOMS	Alignments, Mereology	
IRI	Alignments, Mereology	
IRI %(IRI)%		
minimize { OMS }	BlocksWithCircumscription	
OMS minimize Symbols var Symbols	BlocksWithCircumscription	
OMS with Symbol -> Symbol	Alignments	
OMS with translation IRI	Mereology	
OMS with translation IRI : IRI \rightarrow IRI		
OMS with translation IRI → IRI		
OMS with translation → IRI		
OMS hide SymbolItems	Algebra	
OMS reveal Symbols		
OMS reveal Symbol -> Symbol		
OMS hide along IRI		
OMS hide along IRI : IRI → IRI		
OMS hide along IRI $ ightarrow$ IRI		
OMS hide along → IRI		
OMS approximate with IRI		
OMS approximate in IRI with IRI		
OMS approximate in IRI		
OMS and OMS		
OMS then OMS	Mereology	
OMS then %ccons OMS		
OMS then %ccons %(IRI)% OMS		
OMS then %mcons OMS		
OMS then %mono OMS		
OMS then %wdef OMS		
OMS then %def OMS		
OMS then %implied OMS	BlocksWithCircumscription	
logic IRI : OMS		
language IRI : OMS		
serialization IRI : OMS		
OMS bridge Translation OMS	Publications	
combine NetworkElements	Alignments, Publications	
combine NetworkElements excluding IRIs		

I.1. Mereology: Distributed and Heterogeneous Ontologies

Note(116)

¹¹⁶Note: Q-AUT: In the TKE paper we made the name of the propositional logic ontology syntax explicit. The propositional logic listing now leaves us with a problem: neither is propositional logic specified as DOL-conformant, nor is Hets' CASL-like syntax, nor is anything of this intended to ever be normative. TM: hence either leave it out, or make propositional logic normative. What about the examples in

I. Annex (informative): Example Uses of all DOL Constructs

```
%prefix(:
                  <http://www.example.org/mereology#>
                 <http://www.w3.org/2002/07/owl#>
          owl:
                 <http://purl.net/dol/logic/>
                                                   %% descriptions of logics ...
          trans: <http://purl.net/dol/translations/> )% %% ... and translations
library Mereology
logic log:Propositional syntax ser:Prop/Hets
                                                         %% non-standard serialization built int
ontology Taxonomy = %mcons
                                   %% basic taxonomic information about mereology reused from
 props PT, T, S, AR, PD
  . S V T V AR V PD \longrightarrow PT
%% PT is the top concept
  . S \wedge T \longrightarrow \bot
                                                                  %% PD, S, T, AR are pairwise di
  . T \wedge AR \longrightarrow \bot
%% and so on
end
language lang:OWL2 logic log:SROIQ syntax ser:OWL2/Manchester
%% OWL Manchester syntax
ontology BasicParthood =
                                                            %% Parthood in SROIQ, as far as easil
  Class: ParticularCategory SubClassOf: Particular
                                                 %% omitted similar declarations of the other of
    DisjointUnionOf: SpaceRegion, TimeInterval, AbstractRegion, Perdurant
                                     %% pairwise disjointness more compact thanks to an OWL bu
  ObjectProperty: isPartOf
                                      Characteristics: Transitive
  ObjectProperty: isProperPartOf Characteristics: Asymmetric SubPropertyOf: isPartOf
  Class: Atom EquivalentTo: inverse isProperPartOf only owl:Nothing
end
                                                  %% an atom has no proper parts
interpretation TaxonomyToParthood : Taxonomy to BasicParthood =
  translation trans:PropositionalToSROIQ, %% translate the logic, then rename the entit
  {\tt PT} \mapsto {\tt Particular}, {\tt S} \mapsto {\tt SpaceRegion}, {\tt T} \mapsto {\tt TimeInterval}, {\tt A} \mapsto {\tt AbstractRegion}, %[ and so on
logic log:CommonLogic syntax ser:CommonLogic/CLIF
                        %% syntax: the Lisp-like CLIF dialect of Common Logic
ontology ClassicalExtensionalParthood =
  BasicParthood with translation trans:SROIQtoCL
      %% import the OWL ontology from above, translate it to Common Logic, then extend it
then
  . (forall (X) (if (or (= X S) (= X T) (= X AR) (= X PD))
                       (\textbf{forall} \ (\texttt{x} \ \texttt{y} \ \texttt{z}) \ (\textbf{if} \ (\textbf{and} \ (\texttt{X} \ \texttt{x}) \ (\texttt{X} \ \texttt{y}) \ (\texttt{X} \ \texttt{z})) 
                                             (and
%% now list all the axioms
      (if (and (isPartOf x y) (isPartOf y x)) (= x y))
                                                                                           %% antisymmetry
       (if (and (isProperPartOf x y) (isProperPartOf y z)) (isProperPartOf x z))
                                  %% transitivity; can't be expressed in OWL together with asy
```

OWL+CL develop during the Ontology Summit Hackathon?

I. Annex (informative): Example Uses of all DOL Constructs

I.2. Blocks World: Minimization

```
Note(117)
library BlocksWithCircumscription
logic log:OWL
ontology Blocks =
  %% FIXED PART
  Class: Block
  Individual: B1 Types: Block
  Individual: B2 Types: Block DifferentFrom: B1
              %% B1 and B2 are different blocks
then
  %% CIRCUMSCRIBED PART
  minimize {
    Class: Abnormal
    Individual: B1 Types: Abnormal
       %% B1 is abnormal
  }
then
  %% VARYING PART
  Class: Ontable
  Class: BlockNotAbnormal EquivalentTo: Block and not Abnormal SubClassOf: Ontable
        %% Normally, a block is on the table
then %implied
  Individual: B2 Types: Ontable
     %% B2 is on the table
end
```

ToDo

¹¹⁷Note: Q-AUT: Here we need the prefixes for registry entries (e.g. logics) once more; they should be reused across examples. Or we need to specify a mechanism that gets rid of *these* prefixes altogether. @TM, could you please comment on my specification enhancement request http://trac.informatik.uni-bremen.de:8080/hets/ticket/1020#comment:33?

To Do: Instead of Blocks World, perhaps we could specify an ontology that uses inheritance networks with exceptions, and then use circumscription to axiomatize that ontology.

I.2.1. Alignments

```
%prefix(:
                <http://www.example.org/alignment#>
         owl
                <http://www.w3.org/2002/07/owl#>
               <http://purl.net/dol/logic/> %% descriptions of logics ...
         log
         trans <a href="http://purl.net/dol/translations/">http://purl.net/dol/translations/</a> )% %% ... and translations
library Alignments
language lang:OWL2 logic log:SROIQ syntax ser:OWL2/Manchester
alignment Alignment1 : { Class: Woman } to { Class: Person } =
 Woman < Person
end
ontology AlignedOntology1 =
 combine Alignment1
end
ontology Onto1 =
 Class: Person
 Class: Woman SubClassOf: Person
 Class: Bank
end
ontology Onto2 =
 Class: HumanBeing
 Class: Woman SubClassOf: HumanBeing
```

I. Annex (informative): Example Uses of all DOL Constructs

```
class: Bank
end

alignment VAlignment : Onto1 to Onto2 =
    Person = HumanBeing,
    Woman = Woman
end

ontology VAlignedOntology =
    combine 1 : Onto1, 2 : Onto2, VAlignment
    %% 1:Person is identified with 2:HumanBeing
    %% 1:Woman is identified with 2:Woman
    %% 1:Bank and 2:Bank are kept distinct
end

ontology VAlignedOntologyRenamed =
    VAlignedOntology with 1:Bank |-> RiverBank, 2:Bank |-> FinancialBank
end
```

I.3. Distributed Description Logics

```
%prefix(:
              <http://www.example.org/mereology#>
         owl <http://www.w3.org/2002/07/owl#>
         log <http://purl.net/dol/logic/> %% descriptions of logics ...
         trans <http://purl.net/dol/translations/> )% %% ... and translations
library Publications
language lang:OWL2 logic log:SROIQ syntax ser:OWL2/Manchester
ontology Publications1 =
 Class: Publication
 Class: Article SubClassOf: Publication
 Class: InBook SubClassOf: Publication
 Class: Thesis SubClassOf: Publication
 Class: MasterThesis SubClassOf: Thesis
 Class: PhDThesis SubClassOf: Thesis
end
ontology Publications2 =
 Class: Thing
 Class: Article SubClassOf: Thing
 Class: BookArticle SubClassOf: Thing
 Class: Publication SubClassOf: Thing
 Class: Thesis SubClassOf: Thing
end
ontology Publications_Combined =
```

I. Annex (informative): Example Uses of all DOL Constructs

```
combine
  1 : Publications1 with translation OWL2MS-OWL,
  2 : Publications2 with translation OWL2MS-OWL
  %% implicitly: Article \mapsto 1:Article ...
                   Article \mapsto 2:Article \dots
bridge with translation MS-OWL2DDL
  %% implicitly added my translation MS-OWL2DDL: binary relation providing the bridge
  1:Publication \stackrel{\sqsubseteq}{\longrightarrow} 2:Publication
  1:PhdThesis \stackrel{\sqsubseteq}{\longrightarrow} 2:Thesis
  1:InBook \stackrel{\sqsubseteq}{\longrightarrow} 2:BookArticle
  1:Article \stackrel{\sqsubseteq}{\longrightarrow} 2:Article
  1:Article \stackrel{\supseteq}{\longrightarrow} 2:Article
end
ontology Publications_Extended =
Publications
then
bridge with translation DDL2-ECO
  %% turns implicit domain-relation into default relation 'D'
  %% add E-connection style bridge rules on top
end
%% Note: unfinished...
%% add second spec following example from AI journal paper on E-connections,
%% page 22: three different bridge relations between two ontologies; first DDL
%% modelling, translation to ECO with default relation, renaming and extension
%% in ECO style.
library Market
language lang:OWL2 logic log:SROIQ syntax ser:OWL2/Manchester
ontology Purchases =
combine
  1 : { Class: PurchaseOrder },
  2 : { ObjectProperty: Buyer
        ObjectProperty: Good
        ObjectProperty: BoughtBy }
bridge with translation OWL2DDLwithRoles
 1:PurchaseOrder -into-> 2:BoughtBy
%% means in FOL: forall x 1PurchaseOrder(x) -> forall yz CR12(x,y,z) -> 2BoughtBy(y,z)
end
```

I.3.1. Algebra

```
Note(118)
              <http://www.example.org/alignment#>
%prefix(:
         owl <http://www.w3.org/2002/07/owl#>
         log <http://purl.net/dol/logic/> %% descriptions of logics ...
         trans <http://purl.net/dol/translations/> )% %% ... and translations
library Algebra
logic log:CommonLogic syntax ser:CommonLogic/CLIF
ontology implicit_group =
(forall (x y z)
        (= (op x (op y z)) (op (op x y) z)))
(exists (e)
        (forall (x)
                (and
                        (= x (op e x))
                        (= x (op x e))))
(forall (x)
        (exists (y)
                (and
                        (= x (op x (op x y)))
                        (= x (op x (op y x)))))
end
ontology explicit_group =
(forall (x y z)
        (= (op x (op y z)) (op (op x y) z)))
(forall (x)
                (and
                       (= x (op e x))
                        (= x (op x e))))
(forall (x)
                (and
                        (= x (op x (op x (inv x))))
                        (= x (op x (op (inv x) x)))))
end
equivalence groups_equiv : implicit_group <-> { explicit_group hide e, inv }
end
```

 $^{118 \}overline{\mathrm{Note}}$: use "spec" here???

J. Annex (informative): Use cases

This annex sketches scenarios that outline how DOL is intended to be applied. For each scenario, we list its status of implementation, the DOL features it makes use of, and provide a brief description.

J.1. Generating multilingual labels for menus in a user interface

Status exists (but not yet DOL-based)

Features Aligning (multiple OWL ontologies), Annotation

DO-ROAM (Data and Ontology driven Route-finding Of Activity-oriented Mobility¹) is a web service with an interactive frontend that extends OpenStreetMap by an ontology-based search for located activities and opening hours [8]. The service is driven by a set of different OWL ontologies that have been aligned to each other using the Falcon matching tool [24]. The user interface of the DO-ROAM web frontend offers multilingual labels, which are maintained in close connection to the underlying ontologies.

Porting DO-ROAM to DOL would enable the coherent representation of the aligned ontologies as one OMS network, and it would enable the maintenance of the user interface labels as annotations inside the ontology.

J.2. Connecting devices of differing complexity in an Ambient Assisted Living setting

Status core ontology (not DOL-based) and service environment exists – the DOL-based extensions not yet

Features Logical OMS mappings across different logics, connection to linked open datasets

Consider the following ambient assisted living (AAL) scenario:

Clara instructs her **wheelchair** to get her to the **kitchen** (<u>next door</u> to the **living room**. For **dinner**, she would like to take a *pizza* from the **freezer** and bake it in the **oven**. (Her diet is *vegetarian*.) **Afterwards** she needs to rest in **bed**.

Existing ontologies for ambient assisted living (e.g. the OpenAAL² OWL ontology) cover the *core* of these concepts; they provide at least classes (or generic superclasses) corresponding to the concepts highlighted in **bold**. However, that does not cover the scenario completely:

¹http://www.do-roam.org

²http://openaal.org

- Some concepts (here: food and its properties, italicized) are not covered. There are separate ontologies for that (such as the Pizza ontology³), whereas information about concrete products (here: information about the concrete pizza in Clara's oven) would rather come from Linked Open Datasets than from formal ontologies.
- Not all concepts (here: space and time, <u>underlined</u>) are covered at the required level
 of complexity. OpenAAL says that appointments have a date and that rooms can be
 connected to each other, but not what exactly that means. Foundational ontologies and
 spatial calculi, often formalized in first-order logic, cover space and time at the level of
 complexity required by a central controller of an apartment and by an autonomously
 navigating wheelchair.
- Thirdly, even description logic might be too complex for very simple devices involved into the scenario, such as the kitchen light switch, for which propositional logic may be sufficient.

Thus, an adequate formalization of this scenario has to be heterogeneous. For example, one could imagine the following axioms:

light switch "light is switched on if and only if someone is in the room and it is dark outside" – this could be formalized in propositional logic as light_on ≡ person_in_room ∧ dark outside.

freezer "a vegetarian pizza is a pizza whose toppings are all vegetarian" – this could be formalized in description logic as VegetarianPizza ≡ Pizza □ ∀hasTopping.Vegetarian

wheelchair "two areas in a house (e.g. a working area in a room) are either the same, or intersecting, or bordering, or separated, or one is part of the other" – this could be formalized as an RCC-style spatial calculus in first-order logic as

```
\forall a_1, a_2. equal(a_1, a_2) \subseteq \text{overlapping}(a_1, a_2) \subseteq \text{bordering}(a_1, a_2) \subseteq \text{disconnected}(a_1, a_2) \subseteq \text{part\_of}(a_1, a_2) \subseteq \text{part\_of}(a_2, a_1).
```

DOL would be capable of expressing all that within one library of heterogeneous ontologies arranged around an OWL core (here: the OpenAAL ontology), including logical OMS mappings from OpenAAL to the other ontologies, as well as a re-declaration of a concrete pizza product from a product dataset as an instance of the Pizza OWL class.

J.3. Interpreting the OWL formalization of the DOLCE foundational ontology in First-order logic

Status potential use case

Features Logical OMS mappings

DOLCE is a foundational ontology that has primarily been formalized in the first-order logic ontology language KIF (a predecessor of Common Logic), but also in OWL ("DOLCE Lite") [32]. This 'OWLized' version was targeting use in semantic web services and domain ontology interoperability, and to provide the generic categories and relationships to aid domain ontology development. DOLCE has been used also for semantic middleware, and in OWL-formalised

³This is not a fully comprehensive food ontology, but rather a well-known sample OWL ontology; cf. http://owl.cs.manchester.ac.uk/tutorials/protegeowltutorial/

ontologies of neuroimaging, computing, ecology, and data mining and optimization. Given the differences in expressivity, DOLCE Lite had to simplify certain notions. For example, the DOLCE Lite formalization of "temporary parthood" (something is part of something else at a certain point or interval in time) omits any information about the time, as OWL only supports binary predicates (a.k.a. "properties"). That leaves ambiguities for modeling a view from DOLCE Lite to the first-order DOLCE, as such a view would have to reintroduce the third (temporal) component of such predicates:

- Should a relation asserted in terms of DOLCE Lite be assumed to hold for all possible points/intervals in time, i.e. should it be universally quantified?
- Or should such a relation be assumed to hold for *some* points/intervals in time, i.e. should it be existentially quantified?
- Or should a concrete value for the temporal component be assumed, e.g. "0" or "now"?

DOL would support the formalization of all of these views and, given suitable consistency checking tools, the analyzation of whether any such view would satisfy all further axioms that the first-order DOLCE states about temporal parthood.

J.4. Extending the OWL Time ontology to a more comprehensive coverage of time

Status potential use case

Features Logical OMS mappings

The OWL Time ontology⁴ covers temporal concepts such as instants and intervals and has been designed for describing the temporal content of Web pages and the temporal properties of Web services. While OWL is suitable for these intended applications, only a first-order axiomatization is capable of faithfully capturing all relevant notions, such as the trichotomy of the "before" relation: One instant is either before another one, or at the same time, or after. Moreover, a relationship between facts expressed in terms of instants and facts expressed in terms of intervals (both of which is, independently, possible in OWL), can only be established via first-order logic, e.g. by declaring an interval of length zero equivalent to an instant.

A separate first-order axiomatization of OWL Time exists [[22],[37]]. DOL would instead provide the mechanism of modeling OWL Time as one coherent heterogeneous ontology, using OWL and, e.g., Common Logic. ¹¹⁹ For the temporal description logic \mathcal{DLR}_{US} for knowledge bases and logic-based temporal conceptual data modeling [[1],[2]]; \mathcal{DLR}_{US} combines the propositional temporal logic with the *Since* and *Until* operators and the (non-temporal) description logic \mathcal{DLR} and can be regarded as an expressive fragment of the first-order temporal logic $L^{since,until}$. Within DOL, this would enable one to have 'lightweight' time aspects with OWL Time, which are then properly formalized with \mathcal{DLR}_{US} or a leaner variant TDL-Lite [[4]], where notions such as (some time) "before" are given a formal semantics of the intended meaning that the plain OWL Times human-readable object property does not have. The latter, then, would enable the modeller to represent the meaning—hence, restrict the possible models—and check the consistency of the temporal constraints and so-called 'evolution constraints' in the ontology (evolution constraints constrain membership of an object or an individual relation

Note(119)

⁴http://www.w3.org/TR/2006/WD-owl-time-20060927/

¹¹⁹Note: This is also a use case for multiple namespaces: OWL supports namespaces, CL doesn't.

to a concept or relationship over time). For instance, that each divorcee must have been a participant in a marriage before, that boarding only may occur after checking in, and that any employee must obtain a salary increase after two years of employment. It also can be used to differentiate between essential and immutable parthood, therewith being precise in the ontology about, e.g., the distinction how a human brain is part of a human (humans cannot live without it), versus how a hand is part of a human (humans can live without it), versus how the hand is part of, say, a boxer, which is essential to the boxer but only for has long as he is a boxer [[3]].

J.5. Metadata in COLORE (Common Logic Repository)

Status exists (but not yet DOL-based)

Features Annotation, Metadata vocabularies

COLORE, the Common Logic Repository⁵ is an open repository of more than 150 ontologies as of December 2011, all formalized in Common Logic. COLORE stores metadata about its ontologies, which are represented using a custom XML schema that covers the following aspects⁶, without specifying a formal semantics for them:

module provenance author, date, version, description, keyword, parent ontology⁷ axiom source provenance name, author, year⁸

direct relations maps (signature morphisms), definitional extension, conservative extension, inconsistency between ontologies, imports, relative interpretation, faithful interpretation, definable equivalence

DOL provides built-in support for a subset of the "direct relations" and specifies a formal semantics for them. In addition, it supports the implementation of the remainder of the COLORE metadata vocabulary as an ontology, reusing suitable existing metadata vocabularies such as OMV (cf. annex K), and it supports the implementation of one or multiple Common Logic ontologies plus their annotations as one coherent library.

J.6. Extending OWL with datatypes defined in CASL

Status potential use case

Features ...

- OWL datatypes are in practice restricted to the XML Schema datatypes
- XML Schema can only specify the syntax of datatypes
- CASL can specify syntax (but not quite in the same way as XML Schema) and semantics of datatypes

120 121 Note(120)

⁵http://stl.mie.utoronto.ca/colore/

 $^{^{6} \}verb|http://stl.mie.utoronto.ca/colore/metadata.html|$

⁷Note that this use of the term "module" in COLORE corresponds to the term *structured OMS* in this OMG Specification

⁸Note that this may cover any *sentencs* in the sense of this OMG Specification

 $^{^{120}\,\}mathrm{N}_{\mathrm{OTE}}$: TODO: ModuleRelDefn combined with approximation and RDF-based querying of annotation/metadata dimensions

J. Annex (informative): Use cases

Note(121)

 $[\]overline{^{121}\mathrm{NotE}}$: TODO: Maybe have an(other?) appendix that refers to the usage of DOL within ontology engineering methodologies, or at least to some good practices of using DOL

K. Annex (informative): Annotation Vocabularies

Note(122)

Table K.1.: Vocabularies recommended for annotating DOL OMS				
Vocabulary name	Purpose	ref.		
DCMI Metadata Terms Ontology Metadata Vocabulary (OMV)	general-purpose and biographical metadata ontology engineering metadata	[6] [21]		

Note (123)

 $^{1\}overline{^{122}\mathrm{N}_{\mathrm{OTE}}}$: Q-ALL: Or should this rather be normative?

 $^{^{123}\}mathrm{N}\,\mathrm{o}{\,\mathrm{TE}}$: TODO: maybe mention: How do we use the ISO 12620 DCR for our extension of the OMV?

L. Annex (informative): Abstract syntax specified as an SMOF meta model

<The SMOF meta model is in preparation.>

M. Annex (informative): Tools for DOL

M.1. The Heterogeneous Tool Set (Hets)

The Heterogeneous Tool Set (Hets) is a parsing, analysis and proof tool for OMS, OMS networks and OMS mappings written in DOL and DOL-conformant languages. It supports a wide range of OMS languages and language translations, in particular OWL, RDF, Common Logic, first-order logic and CASL. Support for MOF, UML class diagrams and state machines is in preparation. Hets has been co-developed together with the DOL language presented in this standard, and has been used to test the examples. Hets has been connected to considerable number of proof tools like theorem provers, supporting various logics. Logics that are not directly supported by any proof tool can be supported indirectly, through a logic mapping into a tool-supported logic. ¹

Hets is open source, licensed under GPLv2 or higher. The sources are available at the following URL https://github.com/spechub/hets.

M.2. Ontohub, Modelhub, Spechub

Ontohub/Modelhub/Spechub is a repository engine for managing OMS, OMS networks and OMS mappings written in DOL and DOL-conformant languages. It supports the same range of OMS languages and language translations as Hets (indeed, Hets is used for analysing DOL files).

Users of Ontohub/Modelhub/Spechub can upload, browse, search and annotate OMS in various languages via a web frontend, see https://ontohub.org, https://model-hub.org and https://spechub.org. Ontohub/Modelhub/Spechub is open source under GNU AGPL 3.0 license, the sources are available at the following URL https://github.com/ontohub/ontohub.

Ontohub/Modelhub/Spechub enjoys the following distinctive features:

- OMS can be organized in multiple repositories, each with its own management of editing and ownership rights,
- · private repositories are possible,
- · version control of OMS is supported via interfacing the Git version control system,
- OMS can be edited both via the browser and locally with any editor (and in the latter case pushed via Git); Git will synchronize both editing approaches,

¹While the Hets parser should support the current version of DOL as presented in this standard, tt can happen that the most recent changes to the DOL syntax are not fully supported by the Hets static analysis and proof support yet. This will be fixed in the future.

- one and the same URL is used for referencing an OMS, downloading it (for use with tools), and for user-friendly presentation in the browser (i.e. Ontohub/Modelhub/Spechub is fully linked-data compliant)
- · modular and heterogeneous OMS are specially supported,
- OMS can not only be aligned (as in BioPortal and NeOn), but also be combined along alignments (using DOL's combine construct),
- logical relations between OMS (interpretation of theories, conservative extensions etc.) are supported,
- · support for a variety of OMS languages,
- OMS can be translated to other OMS languages, and compared with OMS in other languages,
- · heterogeneous OMS involving several languages can be built,
- OMS languages and OMS language translations are first-class citizens and are available as linked data.

Ontohub/Modelhub/Spechub is not a repository, but a semantic repository engine. This means that Ontohub/Modelhub/Spechub OMS are organized into repositories. The organisation into repositories has several advantages:

- Firstly, repositories provide a certain structuring of OMS, let it be thematically or organisational. Access rights can be given to users or teams of users per repository. Typically, read access is given to everyone, and write access only to a restricted set of users and teams. However, also completely open world-writeable repositories are possible, as well as private repositories visible only to a restricted set of users and teams. Since creation of repositories is done easily with a few clicks, this supports a policy of many but small repositories (which of course does not preclude the existence of very large repositories). Note that also structuring within repositories is possible, since each repository is a complete file system tree.
- Secondly, repositories are git repositories. Git is a popular decentralised version control
 system. With any git client, the user can clone a repository to her local hard disk, edit
 it with any editor, and push the changes back to Ontohub/Modelhub/Spechub. Alternatively, the web frontend can be used directly to edit OMS; pushing will then be done
 automatically in the background. Parallel edits of the same file are synchronized and
 merged via git; handling of merge conflicts can be done with git merge tools.
- Thirdly, OMS can be searched globally in Ontohub/Modelhub/Spechub, or in specific repositories. Additionally, user-supplied metadata like categories, formality levels and purposes can be used for searching.

Ontohub/Modelhub/Spechub is linked-data compliant. This means that OMS are referenced by a unique URL of the form https://ontohub.org/name-of-repository/path-within-repository.

Depending on the MIME type of the request, under this URL, the raw OMS file will be available, but also a HTML version for display in a browser, an XML and a JSON version for processing with tools.

M.3. APIs

Both Hets and Ontohub/Modelhub/Spechub provide APIs for the interchange with other tools. Ontohub/Modelhub/Spechub also provides an API for exchange with other instances, so that

M. Annex (informative): Tools for DOL

e.g. Ontohub and Modelhub can exchange information about available repositories and their OMS.

In the future, these APIs shall be aligned with OMG's standardization effort API4KB.

References

- [1] A. Artale, E. Franconi, F. Wolter, and M. Zakharyaschev. A temporal description logic for reasoning about conceptual schemas and queries. *In: S. Flesca and S. Greco and N. Leone and G. lanni, Proceedings of the 8th Joint European Conference on Logics in Artificial Intelligence (JELIA-02), Springer LNAI 2424, 98-110, 2002*, 2002.
- [2] A. Artale, C. Parent, and S. Spaccapietra. Evolving objects in temporal information systems. *Annals of Mathematics and Artificial Intelligence 50:5-38, 2007*, 2002.
- [3] Alessandro Artale, Nicola Guarino, and C. Maria Keet. Formalising temporal constraints on part-whole relations. *In: Gerhard Brewka and Jerome Lang, 11th International Conference on Principles of Knowledge Representation and Reasoning (KR'08), 673-683, AAAI Press 2008,* 2008.
- [4] Alessandro Artale, Roman Kontchakov, Carsten Lutz, Frank Wolter, and Michael Zakharyaschev. Temporalising tractable description logic. Proc. of the 14th International Symposium on Temporal Representation and Reasoning (TIME-07), 2007, 2007.
- [5] C. Bizer and T. Heath. Linked data—the story so far. *International journal on semantic web and information systems*, 5(3):1–22, 2009.
- [6] DCMI USAGE BOARD. Dcmi metadata terms. DCMI recommendation, Dublin Core Metadata Initiative, 2003., 2003.
- [7] W.A. CARNIELLI, M. CONIGLIO, D.M. GABBAY, P. GOUVEIA, and C. SERNADAS. Analysis and synthesis of logics: how to cut and paste reasoning systems. *Applied logic series*, *Springer*, 2008., 2008.
- [8] M. CODESCU, G. HORSINKA, O. KUTZ, T. MOSSAKOWSKI, and R. RAU. Do-roam: Activity-oriented search and navigation with openstreetmap. In: Fourth International Conference on GeoSpatial Semantics, C. Claramunt, S. Levashkin, M. Bertolotto (eds.), pp. 88–107, no. 6631 in LNCS, Springer, 2011., 2011.
- [9] Jérôme Euzenat and Pavel Shvaiko. Ontology Matching, Second Edition. Springer, 2013.
- [10] J. A. Goguen and R. M. Burstall. Institutions: Abstract model theory for specification and programming. *Journal of the Association for Computing Machinery*, 39:95–146, 1992.
- [11] J. A. GOGUEN and R.M. BURSTALL. A study in the foundations of programming methodology: Specifications, institutions, charters and parchments. *In: Category Theory and Computer Programming, D. Pitt et al. (eds.)*, pp. 313–333, no. 240 in LNCS, Springer, 1985., 1985.
- [12] J. A. GOGUEN and R.M. BURSTALL. Institutions: Abstract model theory for specification and programming. *Journal of the Association for Computing Machinery 39*, pp. 95–146, , 1992, 1992.
- [13] B. CUENCA GRAU, I. HORROCKS, Y. KAZAKOV, , and U. SATTLER. Just the right amount: Extracting modules from ontologies. In: Proc. of the 16th International World Wide Web Conference (WWW), pp. 717–726, 8–12 May 2007, Banff, Alberta, Canada. https://www.cs.ox.ac.uk/isg/people/yevgeny.kazakov/publications/confs/CueHorKazSat07Modularity.pdf, 2007.

References

- [14] IETF NETWORK WORKING GROUP. Hypertext transfer protocol HTTP/1.1. RFC 2616, 1999, 1999.
- [15] Object Management Group. Ontology, model and specification integration and interoperability request for proposal. OMG Document Number ad/13-12-02.
- [16] Object Management Group. Unified modeling language. http://www.omg.org/spec/UML/.
- [17] W3C OWL WORKING GROUP. Owl 2 web ontology language manchester syntax. W3C Working Group Note, 27 October 2009. http://www.w3.org/TR/2009/NOTE-ow12-manchester-syntax-20091027/, 2009.
- [18] W3C OWL WORKING GROUP. Owl 2 web ontology language: Rdf-based semantics. W3C Recommendation, 27 October 2009. http://www.w3.org/TR/2009/REC-owl2-rdf-based-semantics-20091027/, 2009.
- [19] W3C RDF CORE WORKING GROUP. RDF/XML syntax specification (revised). W3C Recommendation, 10 February 2004. http://www.w3.org/TR/2004/REC-rdf-syntax-grammar-20040210/, 2004.
- [20] W3C SEMANTIC WEB DEPLOYMENT WORKING GROUP. Best practice recipes for publishing rdf vocabularies. W3C Working Group Note, 28 August 2008. http://www.w3.org/TR/2008/NOTE-swbp-vocab-pub-20080828/, 2008.
- [21] J. HARTMANN, R. PALMA, Y. SURE, M. C. SUÁREZ-FIGUEROA, P. HAASE, A. GÓMEZ-PÉREZ, and R. STUDER. Ontology metadata vocabulary and applications. *In: On the Move to Meaningful Internet Systems 2005: OTM Workshops, R. Meersman, Z. Tari, P. Herrero, et al.* (eds.), pp. 906–915, no. 3762 in LNCS, Springer, Oct. 2005., 2005.
- [22] J.R. HOBBS and F. PAN. An ontology of time for the semantic web. ACM Transactions on Asian Language Processing (TALIP): Special issue on Temporal Information Processing, Vol. 3, No. 1, March 2004, pp. 66–85., 2004.
- [23] I. HORROCKS, O. KUTZ, and U. SATTLER. The even more irresistible sroiq. In Knowledge representation 2006, p. 57–67, 2006.
- [24] W. HU and Y. QU. Falcon-ao: A practical ontology matching system. In: Proceedings of WWW-07, pp. 237–239, 2008., 2008.
- [25] Z. Khan and C.M. Keet. Addressing issues in foundational ontology mediation. In J. Filipe and J. Dietz, editors, *5th International Conference on Knowledge Engineering and Ontology Development (KEOD'13), Vilamoura, Portugal, 19-22 September*, pages 5–16. SCITEPRESS, 2013.
- [26] M. KIFER, G. LAUSEN, and J. WU. Logical foundations of object-oriented and frame-based languages,. *Journal of the ACM*, 42:741–843, 1995.
- [27] O. KUTZ, I. NORMANN, T. MOSSAKOWSKI, , and D. WALTHER. Chinese whispers and connected alignments. *In: Proc. of the 5th International Workshop on Ontology Matching, OM-2010, co-located with the 9th International Semantic Web Conference (ISWC), 7 November 2010, Shanghai, China.* http://disi.unitn.it/~p2p/OM-2010/om2010_Tpaper3.pdf, 2010.
- [28] BERNERS-T. LEE. Design issues: Linked data. 27 July 2006. http://www.w3.org/ DesignIssues/LinkedData.html, 2006.

References

- [29] V. LIFSCHITZ. Circumscription. In Handbook of Logic in Artificial Intelligence and Logic Programming, Volume 3, pages 297–352. Oxford University Press 1994., 1994.
- [30] D. LUCANU, Y.-F. LI, and J. SONG DONG. Semantic web languages towards an institutional perspective. *In: Essays Dedicated to Joseph A. Goguen, Lecture Notes in Computer Science 4060 Springer 2006*, p. 99–123, 2006.
- [31] Carsten Lutz and Frank Wolter. Foundations for uniform interpolation and forgetting in expressive description logics. In Toby Walsh, editor, *IJCAI*, pages 989–995. IJCAI/AAAI, 2011.
- [32] C. MASOLO, S. BORGO, A. GANGEMI, N. GUARINO, and A. OLTRAMARI. Ontology library. WonderWeb Deliverable, Report No. 18 of the Laboratory for Applied Ontology ISTC-CNR, Dec. 2003. http://www.loa-cnr.it/Papers/D18.pdf, 2003.
- [33] J. McCARTHY. Circumscription a form of non-monotonic reasoning. Artificial Intelligence, 13:27–39, 1980, 1980.
- [34] T. MOSSAKOWSKI and O. KUTZ. The onto-logical translation graph. In: 5th International Workshop on Modular Ontologies (WoMO) at the 23rd European Summer School in Logic, Language and Information (ESSLLI) (Ljubljana, Slovenia, Aug. 8–12, 2011), O. Kutz, T. Schneider (eds.), IOS Press 2011., 2011.
- [35] T. MOSSAKOWSKI, C. LANGE, and O. KUTZ. Three semantics for the core of the distributed ontology language. *In Michael Gruninger (Ed.), FOIS 2012: 7th International Conference on Formal Ontology in Information Systems*, 2012.
- [36] Till Mossakowski and Andrzej Tarlecki. Heterogeneous logical environments for distributed specifications. In Andrea Corradini and Ugo Montanari, editors, WADT 2008, number 5486 in Lecture Notes in Computer Science, pages 266–289. Springer, 2009.
- [37] F. PAN and J.R. HOBBS. Time in owl-s. *In Proceedings of the AAAI Spring Symposium on Semantic Web Services, Stanford University, CA, pp. 29–36.*
- [38] Heiner Stuckenschmidt, Christine Parent, and Stefano Spaccapietra, editors. *Modular Ontologies: Concepts, Theories and Techniques for Knowledge Modularization*, volume 5445 of *Lecture Notes in Computer Science*. Springer, 2009.
- [39] MC. SUÁREZ-FIGUEROA and A. GÓMEZ-PÉREZ. First attempt towards a standard glossary of ontology engineering terminology. *In: The 8th International Conference on Terminology and Knowledge Engineering, 18–21 August 2008, Copenhagen, Denmark.*, 2008.
- [40] W3C. Owl 2 web ontology language. https://www.w3.org/standards/techs/owl#w3c_all.
- [41] W3C. Resource description framework (rdf)). http://www.w3.org/standards/techs/rdf#w3c_all.
- [42] ed. WIKIMEDIA FOUNDATION. Linked data. from Wikipedia, the free encyclopedia, 9 November 2011. http://en.wikipedia.org/w/index.php?title=Linked_Data&oldid=459835053, 2011.
- [43] A. ZIMMERMANN, M. KRÖTZSCH, J. EUZENAT, and P. HITZLER. Formalizing ontology alignment and its operations with category theory. In: B. Bennett and C. Fellbaum: Proceedings of the Fourth International Conference on Formal Ontology in Information Systems (FOIS 2006), pp. 277–288, Frontiers in Artificial Intelligence and Applications 150, IOS Press 2006, 2006.